#### UNITED STATES SECURITIES AND EXCHANGE COMMISSION Washington, D.C. 20549

# FORM 10-K

☑ ANNUAL REPORT PURSUANT TO SECTION 13 OR 15(d) OF THE SECURITIES EXCHANGE ACT OF 1934

For the fiscal year ended December 31, 2023

OR

□ TRANSITION REPORT PURSUANT TO SECTION 13 OR 15(d) OF THE SECURITIES EXCHANGE ACT OF 1934

Commission File Number 0-16211

# **DENTSPLY SIRONA Inc.**

(Exact name of registrant as specified in its charter)

**Delaware** 

(State or other jurisdiction of incorporation or organization)

39-1434669

(I.R.S. Employer Identification No.)

28277-3607 (Zip Code)

13320 Ballantyne Corporate Place, Charlotte, North Carolina

(Address of principal executive offices)

Registrant's telephone number, including area code: (844) 848-0137

Securities registered pursuant to Section 12(b) of the Act

Title of each class	Trading Symbol	Name of each exchange on which registered
Common Stock, par value \$.01 per share	XRAY	The Nasdaq Stock Market LLC

Indicate by check mark if the registrant is a well-known seasoned issuer, as defined in Rule 405 of the Securities Act.

Yes ⊠ No □

Indicate by check mark if the registrant is not required to file reports pursuant to Section 13 or Section 15(d) of the Act.

X

Yes □ No 区

Indicate by check mark whether the registrant (1) has filed all reports required to be filed by Section 13 or 15(d) of the Securities Exchange Act of 1934 during the preceding 12 months (or for such shorter period that the registrant was required to file such reports), and (2) has been subject to such filing requirements for the past 90 days.

Indicate by check mark whether the Registrant has submitted electronically every Interactive Data File required to be submitted pursuant to Rule 405 of Regulation S-T (§ 232.405 of this chapter) during the preceding 12 months (or for such shorter period that the registrant was required to submit such files)

Yes ⊠ No □

Indicate by check mark whether the registrant is a large accelerated filer, an accelerated filer, a non-accelerated filer, a smaller reporting company, or an emerging growth company. See the definitions of "large accelerated filer," "accelerated filer, a smaller reporting company" and "emerging growth company" in Rule 12b-2 of the Exchange Act.

Large Accelerated Filer Emerging Growth Company  $\square$ 

Accelerated Filer Non-Accelerated Filer □ If an emerging growth company, indicate by check mark if the registrant has elected not to use the extended transition period for complying with any new or revised financial accounting standards provided pursuant to Section 13(a) of the Exchange Act.

Indicate by check mark whether the registrant has filed a report on and attestation to its management's assessment of the effectiveness of its internal control over financial reporting under Section 404(b) of the Sarbanes-Oxley Act (15 U.S.C.7262(b)) by the registered public accounting firm that prepared or issued its audit report.  $\boxtimes$ 

If securities are registered pursuant to Section 12(b) of the Act, indicate by check mark whether the financial statements of the registrant included in the filing reflect the correction of an error to previously issued financial statements.

Indicate by check mark whether any of those error corrections are restatements that required a recovery analysis of incentive-based compensation received by any of the registrant's executive officers during the relevant recovery period pursuant

Indicate by check mark whether the registrant is a shell company (as defined in Rule 12b-2 of the Act) Yes  $\ \square$  No  $\ \boxtimes$ 

The aggregate market value of the voting common stock held by non-affiliates of the registrant computed by reference to the closing price as of the last business day of the registrant's most recently completed second quarter ended June 30, 2023, was \$8,462,931,711. For purpose of this calculation only, without determining whether the following are affiliates of the registrant, the registrant has assumed that (i) its directors and executive officers are affiliates, and (ii) no party who has filed a Schedule 13D or 13G is an affiliate.

The number of shares of the registrant's common stock outstanding as of the close of business on February 16, 2024 was 207,363,276

# DOCUMENTS INCORPORATED BY REFERENCE

Certain portions of the definitive Proxy Statement of DENTSPLY SIRONA Inc. (the "Proxy Statement") to be used in connection with the 2024 Annual Meeting of Stockholders are incorporated by reference into Part III of this Form 10-K to the extent provided herein. Except as specifically incorporated by reference herein the Proxy Statement is not deemed to be filed as part of this Form 10-K.

# DENTSPLY SIRONA Inc. Table of Contents

	<u>PART I</u>	
		<u>Page</u>
Item 1	<u>Business</u>	<u>3</u>
Item 1A	Risk Factors	<u>15</u>
Item 1B	<u>Unresolved Staff Comments</u>	<u>36</u>
Item 1C	<u>Cybersecurity</u>	<u>36</u>
Item 2	<u>Properties</u>	<u>38</u>
Item 3	<u>Legal Proceedings</u>	<u>39</u>
Item 4	Mine Safety Disclosures	<u>39</u>
	<u>PART II</u>	
Item 5	Market for Registrant's Common Equity, Related Stockholder Matters and Issuer Purchases of Equity Securities	<u>40</u>
<u>Item 7</u>	Management's Discussion and Analysis of Financial Condition and Results of Operations	<u>42</u>
Item 7A	Quantitative and Qualitative Disclosures About Market Risk	<u>60</u>
Item 8	Financial Statements and Supplementary Data	<u>62</u>
<u>Item 9</u>	Changes In and Disagreements With Accountants on Accounting and Financial Disclosure	<u>133</u>
Item 9A	Controls and Procedures	<u>133</u>
Item 9B	Other Information	<u>133</u>
Item 9C	Disclosure Regarding Foreign Jurisdiction that Prevent Inspections	<u>133</u>
	<u>PART III</u>	
Item 10	Directors, Executive Officers and Corporate Governance	<u>134</u>
Item 11	Executive Compensation	<u>134</u>
Item 12	Security Ownership of Certain Beneficial Owners and Management and Related Stock Matters	<u>134</u>
Item 13	Certain Relationships and Related Transactions and Director Independence	<u>134</u>
Item 14	Principal Accountant Fees and Services	<u>134</u>
	<u>PART IV</u>	
Item 15	Exhibits and Financial Statement Schedule	<u>135</u>
Item 16	Form 10-K Summary	<u>140</u>
<u>Signatures</u>		<u>140</u>

#### PART I

# FORWARD-LOOKING STATEMENTS

Information included in or incorporated by reference in this Form 10-K, and other filings with the U.S. Securities and Exchange Commission (the "SEC") and the Company's press releases or other public statements, contains or may contain forward-looking statements. Please refer to a discussion of our forward-looking statements and associated risks in Item 1 "Business- Forward-Looking Statements and Associated Risks" and Item 1A "Risk Factors" of this Form 10-K.

#### GENERAL

Unless otherwise stated herein or the context otherwise indicates, reference throughout this Form 10-K to "Dentsply Sirona," or the "Company," "we," "us" or "our" refers to financial information and transactions of DENTSPLY SIRONA Inc., together with its subsidiaries on a consolidated basis.

## INDUSTRY AND MARKET DATA

Unless indicated otherwise, the information concerning our industry contained in this Form 10-K is based on our general knowledge of and expectations concerning the industry. The Company's market position, market share and industry market size are based on data from various industry analyses, our internal research and data, and adjustments and assumptions we believe to be reasonable. The Company has not independently verified data from industry analyses and cannot guarantee their accuracy or completeness. In addition, we believe that data regarding the industry, market size and the Company's market position and market share within the industry provide general guidance but are inherently imprecise. Further, the Company's estimates and assumptions involve risks and uncertainties and are subject to change based on various factors, including those discussed in Item 1A, "Risk Factors" of this Form 10-K. These and other factors could cause results to differ materially from those expressed in the estimates and assumptions.

# Item 1. Business

#### Overview

DENTSPLY SIRONA Inc. ("Dentsply Sirona" or the "Company") is the world's largest manufacturer of professional dental products and technologies, with a 137-year history of innovation and service to the dental industry, and a vision of improving oral health and continence care globally. Dentsply Sirona develops, manufactures, and markets comprehensive solutions, including technologically advanced dental equipment supported by cloud software solutions as well as dental products and healthcare consumable products in urology and enterology under a strong portfolio of world class brands. Dentsply Sirona's products provide innovative, high-quality, and effective solutions to advance patient care and deliver better, safer and faster dentistry. The Company introduced the first dental electric drill approximately 132 years ago, the first dental X-ray unit approximately 100 years ago, the first hydrophilic catheter approximately 40 year ago, the first dental computer-aided manufacturing ("CAD/CAM") system approximately 30 years ago, and numerous other significant innovations including pioneering ultrasonic scaling to increase the speed, effectiveness and comfort of cleaning and revolutionizing both file and apex locater technology to make root canal procedures easier and safer. Dentsply Sirona continues to make significant investments in research and development ("R&D"), and its track record of innovative and profitable new products continues today. Dentsply Sirona's worldwide headquarters is located in Charlotte, North Carolina and its shares of common stock are listed in the United States on Nasdaq under the symbol XRAY.

The business is conducted in the United States of America ("U.S." or "United States"), as well as in over 150 foreign countries, principally through its foreign subsidiaries. Dentsply Sirona has a long-established presence in the European market, particularly in Germany, Sweden, France, the United Kingdom ("UK"), Switzerland and Italy. The Company also has a significant market presence in the Asia-Pacific region, Central and South America, the Middle East region, and Canada.

Our Company's mission is to transform oral health and continence care with innovative products, solutions and services through an engaged workforce. We conduct our business in accordance with that goal using the following core operating principles:

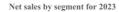
Approach customers as one: The Company has an integrated approach to customer service, direct and indirect selling, and clinical education to strengthen relationships with customers and better serve customers' needs.

- Create innovative solutions that customers love to use: A comprehensive R&D program that prioritizes strategic spending, builds the next generation of digital workflow technologies and service offerings, and results in impactful innovations that grow our business.
- Think and act with positive intent and the highest integrity: Execute the business in a way that empowers our people, respects the communities in which we do business, and establishes trust with our partners and stakeholders.
- Use size and global breadth to our advantage: We are focused on integrating our dental product portfolios to unlock operational efficiencies, and on enhancing our healthcare consumables product portfolio, with an emphasis on performance improvements in procurement, logistics, manufacturing, sales force and marketing programs, while at the same time simplifying our business on a worldwide scale. In combination, these initiatives will improve organizational efficiency and better leverage our selling, general and administrative infrastructure.
- · Operate sustainably in everything we do: Take a thoughtful, proactive approach to creating a sustainable company through investments in our employees, customers, and the environment.

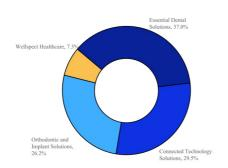
#### **Principal Products and Product Categories**

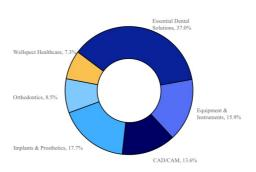
The worldwide professional dental industry encompasses the diagnosis, treatment and prevention of disease and ailments of the teeth, gums and supporting bone. The Company offers a broad suite of products which together provide digital workflows for dental practitioners to make the highest use of technological advancements throughout each stage of patient care. Dentsply Sirona's principal product categories are dental technology and equipment products, clear aligners, and dental consumable products. Additionally, the Company manufactures and sells healthcare consumable products for urological and enterological applications. As part of its technology and equipment solutions, the Company also offers an open, cloud-based platform for digital services, DS Core. These products and solutions are produced by the Company globally and are distributed throughout the world under some of the most well-established brand names and trademarks in these industries, including but not limited to: AH PLUS, ANKYLOS, AQUASIL ULTRA, ARTICADENT, ASTRA TECH, ATLANTIS, AXANO, AXEOS, BYTE, CALIBRA CEMENTS, CAULK, CAVITRON, CELTRA, CERAMCO, CERCON, CEREC, CEREC TESSERA, CEREC MCX, CITANEST, CONFORM FIT, DAC, DELTON, DENTSPLY, DETREY, DS CORE, DYRACT, ENERGO, ESTHET.X, FRIOS, IMPLANT EV, INLAB, INTEGO, IPN, LOFRIC, LUCITONE, MAILLEFER, MIDWEST, MIS, MTM, NAVINA, NUPRO, OMNICAM, OMNITAPER EV, ORAQIX, ORIGO, ORTHOPHOS, OSSEOSPEED, OSSIX, OSSIX AGILE, PALODENT, PRIME & BOND, PROFILE, PRIMEMILL, PRIMEPRINT, PRIMESCAN, PRIMESCAN CONNECT, PRIMETAPER EV, PROGLIDER, PROTAPER ULTIMATE, RECIPROC, PUREVAC, SANI-TIP, SCHICK, SDR FLOW+, SIDEXIS, SIMPLANT, SINIUS, SIROLASER, SIRONA, SLIMLINE, SMARTLITE PRO, SPECTRA ST, STYLUS, SULTAN, SURESMILE, SYMBIOS, T1, T2, T3, T4, TENEO, THERMAFIL, TRIODENT, TRUBYTE, TRUNATOMY, VDW, VIPI, WAVEONE, WELLSPECT, XENO, XIVE, X SMART PRO, XYLOCAINE and ZHERMACK.

The Company conducts business through four reportable segments: (1) Connected Technology Solutions, (2) Essential Dental Solutions, (3) Orthodontic and Implant Solutions, and (4) Wellspect Healthcare. For the year ended December 31, 2023, the Company's net sales of each reportable segments and the product categories of these reportable segments as a percent of worldwide net sales were as follows:



## Net sales by product category for 2023





#### Connected Technology Solutions

This segment includes the design, manufacture and sales of the Company's dental technology and equipment products. These products include the Equipment & Instruments and CAD/CAM product categories.

#### Equipment & Instruments

The Equipment & Instruments product category consists of basic and high-tech dental equipment such as imaging equipment, motorized dental handpieces, treatment centers, and other instruments for dental practitioners and specialists. Imaging equipment serves as a key point of entry to the Company's digital workflow offerings and consists of a broad range of diagnostic imaging systems for 2D or 3D, panoramic, and intraoral applications, as well as cone-beam computed tomography systems ("CBCT"). Treatment centers comprise a broad range of products from basic dental chairs to sophisticated chair-based units with integrated diagnostic, hygienic and ergonomic functionalities, as well as specialist centers used in preventive treatment and for training purposes. This product group also includes other lab equipment, such as amalgamators, mixing machines and porcelain furnaces.

#### CAD/CAM

Dental CAD/CAM technologies are products designed for dental offices to support numerous digital workflows for procedures such as dental restorations through integrations with DS Core, our cloud-based platform. This product category includes intraoral scanners, 3-D printers, mills, and certain software and services, as well as a full-chairside economical restoration of esthetic ceramic dentistry offering called CEREC. A full-chairside offering enables dentists to practice same day or single visit dentistry.

# **Essential Dental Solutions**

This segment includes the development, manufacture and sales of the Company's value-added endodontic, restorative, and preventive consumable products and small equipment used in dental offices for the treatment of patients. Offerings in this segment also include specialized treatment products including products used in the creation of dental appliances.

Essential Dental Solutions products are designed to operate in an integrated system to provide solutions for high-tech dental procedures. The endodontic products include motorized endodontic handpieces, files, sealers, irrigation needles and other tools or single-use solutions which support root canal procedures. The restorative products include dental ceramics and other materials used in prosthetic restorations including crowns and veneers.

The preventive products include small equipment products such as curing light systems, dental diagnostic systems and ultrasonic scalers and polishers, as well as other dental supplies including dental anesthetics, prophylaxis paste, dental sealants and impression materials.

## Orthodontic and Implant Solutions

This segment includes the design, manufacture, and sales of the Company's various digital implant systems and innovative dental implant products, digital dentures and dental professional directed aligner solutions. Offerings in this segment also include application of our digital services and technology, including those provided by DS Core, our cloud-based platform.

#### Orthodontics

The Orthodontics product category includes SureSmile, an aligner solution provided through clinician offices, and Byte, a direct-to-consumer aligner solution. The Orthodontics product category also includes a High Frequency Vibration technology device known as VPro or HyperByte, within Byte's product offering, as well as the new SureSmile Simulator, which uses intraoral scanners and our DS Core platform to create a 3D visualization of patient outcomes. SureSmile aligner solutions include whitening kits and retainers. Byte aligner solutions include Byte Plus, with in-office intraoral scanning for treatment planning. The aligner offerings also include software technology that enables aligner treatment planning and seamless connectivity of digital workflows from diagnostics through treatment delivery.

#### Implants & Prosthetics

The Implants & Prosthetics product category includes technology to support the Company's digital workflows for implant systems, a portfolio of innovative dental implant products, digital dentures, crown and bridge porcelain products, bone regenerative and restorative solutions, treatment planning software and educational programs. The Implants & Prosthetics product category is supported by key technologies including custom abutments, advanced tapered immediate load screws and regenerative bone growth factor. Offerings in this category also include dental prosthetics such as artificial teeth and precious metal dental alloys.

## Wellspect Healthcare

This segment includes the design, manufacture, and sales of the Company's innovative continence care solutions for both urinary and bowel management. This category consists mainly of urology catheters and other healthcare-related consumable products.

#### **Industry Growth Drivers**

The Company believes that the dental industry is attractive and will grow over the long-term based on the following factors:

- · Increasing worldwide population, including a shift towards aging demographics, which will require greater dental care.
- · Natural teeth are being retained longer individuals with natural teeth are much more likely to visit a dentist than those without any natural teeth.
- Increasing demand for aesthetic dentistry and the use of aligners as an orthodontic treatment.
- · Continued opportunities in emerging markets related to the rise in discretionary incomes making dental services an increasing priority.
- Growing preference for single visit dentistry versus historical multi-visit procedure requirements, and for higher quality of patient care in terms of comfort and ease of product use and handling.
- Increasing demand for earlier preventive care dentistry has evolved from a profession primarily dealing with pain, infections, and tooth decay to one with increased emphasis on earlier diagnosis, preventive care, and the role oral health plays in overall health.
- Increasing opportunity for digital collaboration between General Practitioners ("GPs"), specialists, labs, and patients is creating widening demand for fully integrated solutions such as cloud-based platforms and services facilitated by GPs.
- Increasing demand for more efficiency and better workflow in the dental office, including digital tools such as diagnostic equipment enhanced through the power of 3D imaging. The rapid pace of digital technology adoption, including the digitization of clinical workflows, is becoming a category standard versus traditional manual processes.

An accelerating trend, predominately in the United States, towards consolidation of dental practices into group affiliations, often called Dental Support Organizations ("DSOs"), which may expand access for underserved patient populations, remove administrative and capital burdens on providers, and allow more opportunities for investment in dental technology and patient care.

Similarly, we believe that the healthcare consumables market for urology and enterology products will grow over the long-term based on the following:

- · Aging demographics, together with an increasing incidence of chronic diseases such as diabetes, requiring greater continence care.
- An expansion of the population covered by medical insurance and the trend towards more supportive reimbursement policies by governments and insurers encouraging the use of continence care products and related therapies.
- The growth in specialized care facilities, technical advancements pertaining to the identification and treatment of chronic renal ailments, and the increasing awareness of incontinence diseases.

## Sales and Distribution

As of December 31, 2023, Dentsply Sirona employed approximately 5,100 highly trained, sales and technical staff specialized in each of our various products and solutions to provide comprehensive marketing, sales, and technical support services to meet the needs of our distributors and end-users.

The Company is well positioned to navigate macroeconomic challenges and execute on its strategy of enabling dentists to utilize superior integrated workflows through our robust market offerings in all key areas of dental procedures (implants, endodontic, restorative and aligners) as well as digital infrastructure (CAD/CAM and imaging) utilized in dental practices around the globe. In 2023, the Company began a rigorous portfolio management process to simplify and optimize our suite of product offerings, gain efficiencies through optimized product life-cycle management, and improve overall customer experience. The program launched with an initial focus on endodontic and restorative consumable products with potential to expand in 2024 and future years, including a goal of achieving additional efficiency from optimizing our geographic footprint.

Dentsply Sirona distributes approximately two-thirds of its dental consumable and technology and equipment products through third-party distributors. Certain products such as endodontic instruments and materials, orthodontic aligners and appliances, and dental implants are often sold directly to dental laboratories or dental professionals in some markets. Additionally, the Company's Byte business produces aligners which are sold directly to patients based on personalized treatment plans prescribed by dental professionals. Our continence care products are primarily sold to distributors of medical supplies, with the remaining sales being made directly to patients and medical providers.

Customers that accounted for 10% or more of net sales or accounts receivable for the years ended December 31, 2023 and 2022 were as follows:

	2023		2022	
	% of net sales	% of accounts receivable	% of net sales	% of accounts receivable
Henry Schein, Inc.	14 %	11 %	11 %	15 %
Patterson Companies, Inc.	N/A	. 10 %	N/A	12 %

For the year ended December 31, 2021, no customer accounted for 10% or more of consolidated net sales or consolidated accounts receivable.

Although a significant portion of the Company's sales are made to distributors and importers, Dentsply Sirona focuses much of its marketing efforts on the dentists, dental hygienists, dental assistants, dental laboratories and dental schools which are the end-users of its products. As part of this end-user "pull through" marketing strategy, the Company conducts extensive marketing programs with a combined approach that also engages DSOs and distributors.

#### **Product Development**

While the Company enjoys market leadership in several of its product categories, continuous innovation and product development are critical for it to continue to grow its share in markets it serves. We continue to focus efforts on successfully launching innovative products that have a significant impact on how dental and clinical professionals treat their patients. In particular, the Company has continued to prioritize investments supporting digitally connected solutions and enhanced workflows through each stage of patient care, including imaging and scanning technologies used in diagnosis, treatment planning software, and products which are customizable and scalable.

During 2022, the Company unveiled its cloud solution, DS Core, an open platform developed in collaboration with Google Cloud that integrates digital dentistry workflows across its devices, services, and technologies. DS Core supports access of end users to case files, orders, and messages through a web browser regardless of the users' location and without any software licenses. The DS Core digital platform is designed to enable more precise and simplified cloud storage, optimize diagnostic capabilities, and streamline existing workflows and collaborations with laboratory partners and specialists. Innovations include: the Company's Primeprint Solution, which provides medical-grade 3D printing; Primescan Connect, which offers a laptop-based version of Primescan; the SmartLite Pro EndoActivator which serves as a new irrigation solution for root canal procedures; and the Axano treatment center combining smart design with efficient workflows. During 2022, the Company also introduced its premium EV Implants System for providing implants that are harmonized, simplified and digitally enabled, as well as its enhanced orthodontic offering SureSmile Solutions, inclusive of a whitening kit, retainers, and the VPro orthodontic device, which uses high-frequency vibration to reduce discomfort in aligner treatment.

During 2023, the Company launched key digital dentistry offerings within the DS Core platform including the SureSmile Simulator and several updates to DS Core. The SureSmile Simulator creates a 3D visualization of patients' potential new smile to be achieved in clear aligner treatment using uploads from a Primescan intraoral scanner. The newly introduced DS Core Communication Canvas expands the digital platform's tools for communication with patients through images and scans along with annotations by the dentist. DS Core's lab connectivity features enable digital collaboration between dentists and their preferred lab by inviting them to the platform, or dentists can discover new specialists offering services tailored to their needs. The DS Core platform was expanded to allow integration with select third-party equipment. Also in 2023, the Company released expanded milling and printing materials to enhance the Primeprint and Primemill Solutions and workflows for patient-specific nightguards and splints. The Company continued to expand its innovative endodontic solutions with the X-Smart Pro+ motor with an integrated apex locator designed for responsive control and precision in root canal procedures. The Company also introduced the Midwest Energo series of electric handpiece instruments, as well as Ossix Agile, an innovative pericardium based membrane delivering long-lasting barrier effect and predictable results to periodontic procedures. Additionally, the Company continued to expand its offering of leading continence care with the Navina Mini and LoFric Origo Flexible.

R&D investments include activities to accelerate product and clinical innovation and discipline and develop potential improvements to the manufacturing process. These investments also support engineering efforts that incorporate customer feedback into continuous improvement for current and next-generation products, with the objective to achieve more frequent development and release cycles. The Company also undertakes pre-commercialization trials and testing of technological improvements prior to inception of the manufacturing process. As is true across its other functions, the Company regularly enhances how R&D is conducted by identifying best practices, driving efficiencies, and optimizing cost structure to enable a more effective development process with a strategic focus on innovation process discipline. We are also looking to increasingly utilize an enterprise approach to funding that employs a returns-based mindset with the goal of allocating R&D spending to those areas with the highest return. In addition to internal product development, the Company also pursues external R&D opportunities, including acquisitions, licensing, or other arrangements with hird parties. The Company's plans for investment in product development include maintaining a level of R&D spending that is at approximately 4% of annual net sales with a focus on innovation in and expansion of digital workflow solutions and other platform offerings. In particular, the Company continues to prioritize ongoing investments in software development for improved collaboration, cloud connectivity of devices, and a clinical application suite.

#### Clinical Education

In 2023, the Company expanded its investments in clinical education as a key value driver to leverage its global footprint, enhance digital content, and strengthen our clinical network. As part of this objective, the Company remains committed to participation in clinical research demonstrating the efficacy of our products prior to market introduction, and in supporting the clinical education and technical training of dental professionals. Dentsply Sirona has 57 academies and education centers in 35 countries worldwide that are home to state-of-the-art training facilities which provide training both directly and through third party content for dental professionals seeking clinical and technical continuing education. The academies offer hands-on teaching, live lectures, and on-demand webinars and courses which are taught by a diverse range of internationally known experts in all fields of dentistry. In 2023, we delivered more than 9,200 training courses to dental professionals through in-person, online, and hybrid formats. As part of these courses, the Company trains laboratory technicians, dental hygienists, dental assistants and dentists in the proper use of its products and introduces them to the latest technological developments. Additionally, we maintain ongoing consulting and educational relationships with various dental associations and recognized worldwide opinion leaders in the dental field. Initiatives to support clinical education also include partnerships with research institutions and dental and medical schools, and the offering of education tracks at our premier DS World trade and professional education events, which hosted approximately 7,000 participants in 2023 in Las Vegas, Nevada, Spain, Italy and the United Arab Emirates. These investments in clinical education allow us to reinforce and develop relationships with dental professionals. We also annually support the achievements of dental students conducting innovative research through its *Student Competition for Advancing Dental Research and it* 

Through our internal research centers as well as through our collaborations with external research institutions, dental and medical schools, the Company directly invests in the development of new products, the improvement of existing products and advancements in technology. These investments include an emphasis on research in digital data sharing technology, including the incorporation of long-term artificial intelligence and machine learning. The continued development of these areas is a critical step in meeting the Company's strategic goal to be a leader in defining the future of dentistry and preparing the next generation of dental practitioners.

# **Operating and Technical Expertise**

Dentsply Sirona believes that its manufacturing capabilities are important to its success. The manufacturing processes of the Company's products require substantial and varied technical expertise. Complex materials technology and processes are necessary to manufacture the Company's products. The Company endeavors to automate its global manufacturing operations in the interest of improving product quality and lowering costs.

# Financing

Information about Dentsply Sirona's working capital, liquidity and capital resources is provided in Part II, Item 7 "Management's Discussion and Analysis of Financial Condition and Results of Operations" of this Form 10-K.

## Competition

The Company conducts its global operations, under highly competitive market conditions. Competition in the industries for dental technology and equipment, dental consumables, and continence care products is based primarily upon product performance, quality, safety and ease of use, as well as price, customer service, innovation and acceptance by clinicians, technicians and patients. Dentsply Sirona believes that its principal strengths include its well-established brand names, its end-to-end dental portfolio, its reputation for high quality and innovative products, its leadership in product development and manufacturing, its global sales force, the breadth of its distribution network, its commitment to customer satisfaction and support of the Company's products by dental and medical professionals.

The size and number of the Company's competitors vary by product line and from region to region. There are many companies that produce some of the same types of products as those produced by the Company, but no single competitor produces the breadth of products that are produced by the Company.

#### Regulation

The development, manufacture, sales and distribution of the Company's products are subject to comprehensive governmental regulation both within and outside the United States. The following sections describe some, but not all, of the significant regulations that apply to the Company. For a description of the risks related to the regulations that the Company is subject to, please refer to Item 1A. "Risk Factors." of this Form 10-K.

The majority of the Company's products are classified as medical devices and are subject to restrictions under domestic and foreign laws, rules, regulations, self-regulatory codes, circulars and orders, including, but not limited to, the U.S. Food, Drug, and Cosmetic Act (the "FDCA"), Council Directive 93/42/EEC on Medical Devices ("MDD") (1993) in the European Union ("EU"), which was updated to the EU Medical Device Regulation ("MDR") in 2021 (and implementing and local measures adopted thereunder) and similar international laws and regulations. The FDCA requires these products, when sold in the United States, to be safe and effective for their intended use and to comply with the regulations administered by the U.S. Food and Drug Administration ("FDA"). Certain medical device products are also regulated by comparable agencies in non-U.S. countries in which they are produced or sold.

Dental and medical devices sold by the Company in the United States are generally classified by the FDA into a category that renders them subject to the same controls that apply to all medical devices, including regulations regarding alteration, misbranding, notification, record-keeping and good manufacturing practices. In the EU, the Company's products are subject to the medical device laws of the various member states, which are based on a Directive of the European Commission. Such laws generally regulate the safety of the products in a similar way to the FDA regulations. The Company's products in Europe bear the CE mark showing that such products comply with European regulations. The Company's products classified by the EU MDD were mandated to be certified under the new MDR. These regulations also applied to all medical device manufacturers who market their medical devices in the EU and all such manufacturers had to perform significant upgrades to quality systems and processes including technical documentation and subject them to new certification under the EU MDR in order to continue to sell those products in the EU. Although all medical device manufacturers were required to certify their Class I products by May 2021, on March 15, 2023, the EU extended the MDR transition periods to December 31, 2027 for Class III and implantable Class IIb devices and December 31, 2028 for non-implantable Class IIb and lower risk devices and for Class I devices (each such Class as defined in the EU MDR regulations) that are a higher class under the MDR. This also includes completion of certified quality management systems by May 26, 2024. The Company remains focused on ensuring that all its products that are considered to be medical devices will be fully certified as required by the EU MDR dates and timelines.

Beginning in late 2022, the Chinese government launched a national program for volume-based, centralized medical device and consumables procurement with minimum quantity commitments in an attempt to negotiate lower prices from drug manufacturers and reduce the price of medical devices and other products. Under the program, the government will award contracts to the lowest bidders who are able to satisfy the quality and quantity requirements. The successful bidders will be guaranteed a sales volume for at least a year, giving the winner an opportunity to gain or increase market share. The volume guarantee is intended to make manufacturers more willing to cut their prices in order to win a bid and may also enable successful bidders to lower their distribution and commercial costs. The program, which took effect in the first half of 2023, resulted in a temporary reduction in net sales of our implants products during that period due to reduced prices, which was offset by higher volume of net sales in the second half of 2023. Future expansion of the program by the Chinese government could result in reduced margins on covered devices and products, required renegotiation of distributor arrangements, and incurrence of inventory-related charges.

The Company is also subject to domestic and foreign laws, rules, regulations, self-regulatory codes, circulars and orders regarding anti-bribery and anti-corruption, including, but not limited to, the U.S. Foreign Corrupt Practices Act ("FCPA"), the U.S. Federal Anti-Kickback Statute ("AKS"), the UK's Bribery Act 2010 (c.23), Brazil's Clean Company Act 2014 (Law No. 12,846) China's National Health and Family Planning Commission ("NHFPC") circulars No. 40 and No. 50, and similar international laws and regulations. The FCPA and similar anti-bribery and anti-corruption laws applicable in non-U.S. jurisdictions generally prohibit companies and their intermediaries from improperly offering or paying anything of value to foreign government officials for the purpose of obtaining or retaining business. Some of the Company's customer relationships are with governmental entities and therefore may be subject to such anti-bribery laws. The AKS and similar fraud and abuse laws applicable in non-U.S. jurisdictions prohibit persons from knowingly and willfully soliciting, offering, receiving or providing remuneration, directly or indirectly, in exchange for or to induce either the referral of an individual, or the furnishing or arranging for a good or service, for which payment may be made under a health care program, such as, in the United States, Medicare or Medicaid

The Company's production and sales of products is further subject to regulations concerning the supply of conflict minerals, various environmental regulations such as the Federal Water Pollution Control Act (the "Clean Water Act") and others enforced by the Environmental Protection Agency ("EPA") or equivalent state agencies, and the Patient Protection and Affordable Care Act as amended by the Health Care and Education Reconciliation Act (the "Health Care Reform Law"). In the sale, delivery and servicing of the Company's products to other countries, it must also comply with various domestic and foreign export control and trade embargo laws and regulations, including those administered by the Department of Treasury's Office of Foreign Assets Control ("OFAC"), the Department of Commerce's Bureau of Industry and Security ("BIS") and similar international governmental agencies, which may require licenses or other authorizations for transactions relating to certain countries and/or with certain individuals identified by the respective government. Despite the Company's internal compliance program, policies and procedures may not always protect it from reckless or criminal acts committed by its employees or agents. Violations of these requirements are punishable by criminal or civil sanctions, including substantial fines and imprisonment. Due in part to its direct-to-consumer model, the Company's Byte aligner business in the United States is subject to various state laws, rules and policies which govern the practice of dentistry within such state. Byte contracts with an expansive nationwide network of independent licensed dentists and orthodontists for the provision of clinical services, including the oversight and control of each customer's clinical treatment in order to comply with these regulations and ensure that the business does not violate rules pertaining to the corporate practice of dentistry.

The Company is subject to domestic and foreign laws, rules, regulations, self-regulatory codes, circulars and orders governing data privacy and transparency, including, but not limited to, the Health Insurance Portability and Accountability Act of 1996 ("HIPAA") as amended by the Health Information Technology for Economic and Clinical Health Act of 2009 (the "HITECH Act"), the California Consumer Privacy Act, the European General Data Protection Regulation (the "GDPR"), China's Personal Information Protection Law, the Physician Payments Sunshine Provisions of the Patient Protection and Affordable Care Act, EU Directive 2002/58/EC (and implementing and local measures adopted thereunder), France's Data Protection Act of 1978 (rev. 2004) and France's Loi Bertrand, certain rules issued by Denmark's Health and Medicines Authority, and similar international laws and regulations. HIPAA, as amended by the HITECH Act, the GDPR and similar data-privacy laws applicable in non-U.S. jurisdictions, restrict the use and disclosure of personal health information, mandate the adoption of standards relating to the privacy and security of individually identifiable health information. The Physician Payments Sunshine Provisions of the Patient Protection and Affordable Care Act require the Company to record all transfers of value to physicians and teaching hospitals and to report this data to the Centers for Medicare and Medicaid Services for public disclosure. Similar reporting requirements have also been enacted in several states, and an increasing number of countries worldwide either have adopted or are considering similar laws requiring transparency of interactions with health care professionals.

The Company believes it is in substantial compliance with the laws and regulations that regulate its business. There are, however, significant uncertainties involving the application of various legal requirements, the violation of which could result in, among other things, sanctions. See Item 1A, "Risk Factors," of this Form 10-K for additional detail.

#### Sources and Supply of Raw Materials and Finished Goods

The Company manufactures the majority of the products that it sells. The Company sources the necessary raw materials from various suppliers, and no single supplier accounts for more than 10% of our supply requirements.

# **Intellectual Property**

Products manufactured by Dentsply Sirona are sold primarily under its own tradenames and trademarks. Dentsply Sirona also owns and maintains more than 5,000 patents throughout the world and has also licensed a number of patents owned by others.

Our policy is to protect its products and technology through patents and trademark registrations both in the United States and in significant international markets. The Company monitors trademark use worldwide and promotes enforcement of its patents and trademarks in a manner that is designed to balance the cost of such protection against obtaining the greatest value for the Company. Dentsply Sirona believes its patents and trademark properties are important and contribute to the Company's marketing position but it does not consider its overall business to be materially dependent upon any individual patent or trademark. Additional information regarding certain risks related to our intellectual property is included in Item 1A "Risk Factors" of this Form 10-K and is incorporated herein by reference.

#### **Human Capital**

Our employees are core to our Company, and their contributions enable the success of our business. As of December 31, 2023, our organization and its subsidiaries employed approximately 15,000 employees across the globe. Of these employees, approximately 3,500 were employed in the United States. Some employees outside of the United States, particularly in Europe, are covered by collective bargaining agreements, union contracts, worker councils or other similar programs. Our talent strategy prioritizes attracting, engaging, developing, and retaining talent to support our business strategy. We strive to foster a diverse and inclusive environment where every employee can grow and perform at their best.

# Attract, Engage, Develop & Retain

In 2023, we continued to evolve our talent strategy to support business priorities. We continued deployment of our Emerging Talent program focused on attracting early-career employees through strategic partnerships with Historically Black Colleges and Universities and local trade schools. The comprehensive program provides rotational assignments, on-the-job experiences, networking events, development sessions and executive interactions. We offer global learning and development opportunities including a partnership with LinkedIn Learning which offers thousands of ondemand learning modules in multiple languages and our custom leadership development framework to assess, develop and coach leaders at multiple levels. Our robust set of tools for goal setting and development planning is designed to support future-focused growth including our employee-led career mapping and global mentor matching programs. We also offer regular performance feedback, development planning and talent review processes in an automated format for our professional employees.

To keep employees connected, engaged and informed, we continued to hold virtual town halls and live video chats. These events provide multiple opportunities for our global workforce to submit questions to our executive leadership team. Employee feedback is an important element of our culture. We launch global engagement surveys at least every 18 months and strategically deploy pulse and lifecycle surveys throughout the year. We leverage insights from these surveys to drive actions that improve the employee experience, supporting talent attraction, engagement, and retention

# Compensation and Benefits

As part of our total rewards philosophy, we offer competitive compensation and benefit programs designed to attract, retain, and motivate top talent. We are committed to providing and administering these programs in a way that treats our employees at all levels fairly and equitably. Our total rewards offerings vary by country and include an array of programs that support our employees' financial, physical, and mental well-being, including annual performance incentive opportunities, pension and retirement savings programs, health and welfare benefits, paid time off (including for charitable actions), leave programs, flexible work schedules and employee assistance programs.

## Diversity, Equity & Inclusion

Diversity in our organization is a source of great strength. We provide opportunities for all employees to bring their perspectives, experiences, and lenses to the workplace. Our commitment to a diverse workforce helps us create robust solutions to our customers' challenges and drive innovation. We strive to foster an environment in which our teams feel inspired and empowered to bring their "whole selves" to work and bring new ideas to the table. We have a Diversity, Equity & Inclusion strategy focused on embedding diversity, equity & inclusion into our culture.

As part of our sustainability program, BEYOND: Taking Action for a Brighter World, we are striving to achieve global gender pay equity and global gender parity by 2025. We are members of the Paradigm for Parity cross-sector diversity commitment – a coalition of more than 150 CEOs, executives, board members, founders and experts dedicated to providing women equal opportunity and power.

#### Diversity, Equity & Inclusion Council

Our Diversity, Equity & Inclusion Council is a group of demographically and functionally diverse employees from across the world dedicated to enabling our diversity, equity & inclusion efforts by championing initiatives that support the organization internally and externally. A top priority of the Diversity, Equity & Inclusion Council is to equip leaders to discuss and be accountable for driving sustained diversity, equity, and inclusion progress.

#### Employee Resource Groups

The purpose of our Employee Resource Groups ("ERGs") is to foster a diverse, equitable and inclusive environment as they participate in successfully executing our strategy. As of December 31, 2023, our employees have led establishment of nine ERGs consisting of approximately 3,800 members from across the globe. Our ERGs focus on developing talent, increasing employee engagement, and creating awareness through allyship. We consistently recognize high participation in employee resource group-led events.

#### Training and Awareness

We offer a catalog of on-demand diversity, equity & inclusion training options aimed at strengthening awareness. A standout offering is our ongoing "Conversations of Understanding" sessions. Employees are invited to register for these small group discussions where internal volunteers share experiences on varying diversity, equity, and inclusion topics to generate healthy discussion and awareness.

## Talent Acquisition

Our organization has talent sourcing guidelines requiring diverse and internal candidate interview slates. To increase internal mobility, we offer career development options and utilize our talent review processes to highlight diverse talent. We educate our hiring managers on inclusive hiring practices.

#### Measuring Progress

Our executive leadership team regularly monitors and actions on diversity metrics, including attraction, engagement, advancement, and retention of diverse talent. We actively partner with an external consultancy to identify available talent pools in all our geographic markets and establish benchmarks for diverse representation across function, geography and level. All executive leaders create annual action plans and progress is reviewed quarterly.

## **Employee Health & Safety Matters**

The health and safety of our employees are of utmost importance to us. We have a dedicated Employee Health & Safety ("EHS") program that provides global processes and trainings and monitors our progress against set goals. Our actions are in line with EHS frameworks and certifications such as OHSAS 18001 and ISO 45001. We also have a Corporate Crisis Management Team, prepared to respond to crisis situations with which we may be confronted on a global scale in a prompt and efficient manner.

## Other Factors Affecting the Business

The Company's business is subject to quarterly fluctuations in demand due to price changes, marketing and promotional programs, management of inventory levels by distributors, and implementation of strategic initiatives which may impact sales levels in any given period. More broadly, our business is impacted by macroeconomic conditions including changes in global supply chain constraints, growth rates, interest rate variability, labor and energy costs, and geopolitical conflicts, which can impact manufacturing costs as well as demand for our products. Demand can also fluctuate based on the timing of dental trade shows where promotions are offered, major new product introductions, and variability in dental patient traffic, which can be exacerbated by seasonal or severe weather patterns, or other disruptions such as global pandemics. Some dental practices in certain countries may also delay purchasing equipment and restocking consumables until year-end due to tax planning which can impact the timing of our consolidated net sales, net income and cash flows. Sales for the industry and the Company are generally strongest in the second and fourth quarters and weaker in the first and third quarters, due to the effects of the items noted above and due to the impact of holidays and vacations, particularly throughout Europe.

Although the backlog on products is generally not material to the financial statements due in part to the Company's efforts to maintain short lead times within its manufacturing, levels can fluctuate and affect sales in certain periods due to supply chain disruption and unavailability of required inputs.

## **Securities Exchange Act Reports**

The SEC maintains a website that contains reports, proxy and information statements, and other information regarding issuers, including the Company, that file electronically with the SEC. The public can obtain any documents that the Company files with the SEC at http://www.sec.gov. The Company files annual reports, quarterly reports, proxy statements and other documents with the SEC under the Securities Exchange Act of 1934, as amended ("Exchange Act").

Dentsply Sirona also makes available free of charge through the investor section of its website at www.dentsplysirona.com its annual report on Form 10-K, quarterly reports on Form 10-Q, current reports on Form 8-K and amendments to these reports filed or furnished pursuant to Section 13(a) or 15(d) of the Exchange Act as soon as reasonably practicable after such materials are filed with or furnished to the SEC. The information contained on, or that may be accessed through, the Company's website is not incorporated by reference into, and is not a part of, this report.

## Forward-Looking Statements and Associated Risks

All statements in this Form 10-K that do not directly and exclusively relate to historical facts constitute "forward-looking statements." These statements represent current expectations and beliefs, and no assurance can be given that the results described in such statements will be achieved. Such statements are subject to numerous assumptions, risks, uncertainties and other factors that could cause actual results to differ materially from those described in such statements, many of which are outside of our control. No assurance can be given that any expectation, belief, goal or plan set forth in any forward-looking statement can or will be achieved, and readers are cautioned not to place undue reliance on such statements which speak only as of the date they are made. We do not undertake any obligation to update or release any revisions to any forward-looking statement or to report any events or circumstances after the date of this Form 10-K or to reflect the occurrence of unanticipated events.

You should carefully consider these and other relevant factors, including those risk factors in Item 1A, "Risk Factors" of this Form 10-K and any other information included or incorporated by reference in this report, and information which may be contained in the Company's other filings with the SEC, when reviewing any forward-looking statement. Investors should understand it is impossible to predict or identify all such factors or risks. As such, you should not consider either the foregoing lists, or the risks identified in the Company's SEC filings, to be a complete discussion of all potential risks or uncertainties associated with an investment in the Company.

## Item 1A. Risk Factors

#### Summary

The following is a summary of the significant risk factors that could materially impact our business, financial condition or future results, including risks related to our businesses, our international operations, our regulatory environments, ownership of our common stock, and other general risks:

- Management previously identified material weaknesses in our internal control over financial reporting, some of which resulted in errors in previously issued financial statements. Although these material weaknesses have all been remediated as of December 31, 2023, should they recur, or if we experience additional material weaknesses in the future, we may be unable to accurately and timely report financial results or comply with the requirements for public companies, which could cause the price of our common stock to decline or limit our access to the
- We may be subject to additional litigation and regulatory examinations, investigations, proceedings or court orders as a result of or relating to the 2022 internal investigation which included certain financial reporting matters, which is now complete, and if any of these items are resolved adversely against us, it could harm our business, financial condition and results of operations.
- Lack of global standardized processes, centralization of transaction management and/or failures to execute could result in control deficiencies and adversely impact management's assertions and financial reporting.
- We rely heavily on information and technology to operate both our businesses and our technology dependent product solutions portfolios, and any cyber incidents with respect to our information and technology infrastructure, whether by deliberate attacks or unintentional events, could harm our operations and have a material impact on our business and financial results.
- Evolving governmental oversight of the use of personal information, cross-border data transfer restrictions and the use of AI, as well as other technology regulations, may adversely affect our business.
- We may be unable to develop innovative products and solutions to stimulate customer demand.
- Damage to our reputation or brand could negatively impact our business, financial condition or results of operations.
- Our ongoing business operations may be disrupted for a significant period of time, resulting in material operating costs and financial losses.
- We may be unable to execute key strategic initiatives due to competing priorities and strategies of our distribution partners and other factors, which may result in financial losses and operational inefficiencies.
- The success of our business depends in part on achieving our strategic objectives, including through acquisitions, dispositions, and strategic investments and initiatives.
- We may fail to realize the expected benefits of our strategic initiatives, including recently executed or potential future restructuring and other business transformation efforts.
- We have recognized substantial goodwill and indefinite-lived intangible asset impairment charges and may be required to recognize additional goodwill and indefinite-lived intangible asset impairment charges in the future
- Our failure to protect our proprietary technology could have an adverse impact on our competitive position.
- Our financial results may be adversely impacted if our products are found to infringe upon the intellectual property rights of others.
- Changes in our credit ratings or macroeconomic impacts on credit markets may increase our cost of capital and limit financing options.
- A breach of the covenants under our debt instruments outstanding from time to time could result in an event of default under the applicable agreement.
- We may not be able to repay our outstanding debt if we do not generate sufficient cash flow to service our debts and cross default provisions may be triggered due to a breach of covenants under our existing indebtedness. Our foreign currency hedging and cash management transactions may be ineffective or only partially mitigate the impact of exchange rate fluctuations, exposing us to unexpected volatility.
- Due to the global nature of our business, including increasing exposure to markets outside of the United States, political or economic changes or other factors could harm our business and
- Changes in or interpretations of tax rules, operating structures, transfer pricing regulations, country profitability mix and regulations may adversely affect our effective tax rate.
- We may be unable to obtain necessary product approvals and marketing clearances
- Our doctor-directed, direct to customer clear aligner business could be adversely affected by challenges to our business model or by new state actions restricting our ability to provide our products and services in certain states.
- Inadequate levels of reimbursement from governmental or other third-party payors for procedures using our products may cause our revenue to decline.
- Challenges may be asserted against our products due to real or perceived quality, health or environmental issues.

- If we fail to comply with laws and regulations relating to health care fraud, we could suffer penalties or be required to make significant changes to our operations, which could adversely affect our business.
- Our business is subject to extensive, complex and changing domestic and foreign laws, rules, regulations, self-regulatory codes, directives, circulars and orders which, if not complied with, subjects us to civil or criminal penalties or other liabilities.
- · The market price for our common stock may continue to be volatile as a result of a number of factors, including quarterly operating results.
- · Certain provisions in our governing documents, and of Delaware law, may make it more difficult for a third party to acquire us.
- Our business may be adversely affected by changes in global economic conditions, including inflation, rising interest rates, and supply chain shortages.
- Talent gaps and failure to manage and retain top talent may impact our ability to manage our operations, execute strategic initiatives and grow the business.
- We face the inherent risk of legal actions, including litigation, product liability claims, and other regulatory or compliance matters.
- Climate change and related natural disasters could negatively impact our business and financial results.
- Expectations relating to environmental, social and governance considerations may expose us to potential liabilities, increased costs, reputational harm, and other adverse effects on our business.

Below is a full description of each of such significant risk factors.

# RISKS RELATED TO OUR INTERNAL CONTROLS

Management previously identified material weaknesses in our internal control over financial reporting, some of which resulted in errors in previously issued financial statements. Although these material weaknesses have all been remediated as of December 31, 2023, should they recur, or if we experience additional material weaknesses in the future, we may be unable to accurately and timely report financial results or comply with the requirements for public companies, which could cause the price of our common stock to decline or limit our access to the capital markets.

A description of the material weaknesses that were remediated during fiscal year 2023 is included under Item 8 of this Form 10-K. A material weakness is a deficiency, or a combination of deficiencies, in internal control over financial reporting such that there is a reasonable possibility that a material misstatement of our annual or interim financial statements will not be prevented or detected in a timely basis.

Although we devoted substantial resources to the remediation efforts to address the identified material weaknesses and prevent additional material weaknesses from occurring, it cannot be assured that the measures we have taken will be sufficient to avoid potential future material weaknesses. Accordingly, there is a reasonable possibility that a reoccurrence of the material weaknesses identified under Item 8 on this Form 10-K, or other material weaknesses or deficiencies identified in the future, could result in a misstatement of accounts or disclosures that would result in a material misstatement of our financial statements that would not be prevented or detected on a timely basis or cause us to fail to meet our obligations under securities laws, stock exchange listing rules, or debt instrument covenants to file periodic financial reports on a timely basis. Any material weaknesses identified in the future could adversely affect investor confidence in our financial statements and cause the price of our common stock to decline or limit our access to the capital markets.

We may be subject to additional litigation and regulatory examinations, investigations, proceedings or court orders as a result of or relating to the 2022 internal investigation which included certain financial reporting matters, which is now complete, and if any of these items are resolved adversely against us, it could harm our business, financial condition and results of operations.

As previously disclosed in 2022, we voluntarily contacted the SEC to advise that the Audit and Finance Committee was conducting an independent investigation regarding certain financial reporting matters, and we are continuing to cooperate with the SEC. The SEC's investigation is ongoing. Additionally, several securities class action lawsuits were filed against us following our announcement on May 10, 2022 of the Audit and Finance Committee's internal investigation. As a result of the previously reported material weaknesses in internal control over financial reporting which have been remediated as of December 31, 2023, we may face additional litigation and regulatory examinations, investigations, proceedings or court orders, including additional cease and desist orders, the suspension of trading of our securities, delisting of our securities, the assessment of civil monetary penalties and other equitable remedies. Our management has devoted and may be required to further devote significant time and attention to these matters. If any of these matters are resolved adversely against us, it could harm our reputation, business, financial condition and results of operations. Additionally, while we cannot estimate our potential exposure to these matters at this time, we have already expended a significant amount of time and resources investigating the claims underlying and defending these matters and expect to continue to expend our resources to conclude these matters. Accordingly, the ongoing SEC investigation and any related litigation could result in distraction to management and entail risks and uncertainties, the outcome of which could adversely affect our results of operations and our reputation. For further information, see Note 21, Commitments and Contingencies, discussing the securities class action lawsuits, in the Notes to Consolidated Financial Statements in Item 8 of this Form 10-K.

Lack of global standardized processes, centralization of transaction management and/or failures to execute could result in control deficiencies and adversely impact management's assertions and financial reporting.

We currently have disparate systems, including Enterprise Resource Planning ("ERP") systems, across the organization which may result in the potential inability to obtain and analyze business data and increases in budgets due to higher costs stemming from system upgrades, and may pose business partner connection challenges. Non-standardized processes and ineffective controls could result in an inability to aggregate and analyze data in a timely and accurate manner and may lead to inaccurate or incomplete financial and management reporting and delays in financial reporting and disclosures could also result in noncompliance with applicable business and regulatory requirements and the incurring of related penalties or fines. As a result, the data required to manage the business may not be complete, accurate or consistent, resulting in the potential for misleading or inaccurate reporting for key business decisions. We continue to focus on standardizing our processes, improving our financial systems, maintaining effective internal controls and centralizing transaction management and execution so as to provide continued assurance with respect to our financial reports, support the continued growth of the business, and prevent financial misstatement or fraud. In 2023, we began a process of implementing a new global ERP system, which will upgrade and standardize our existing information systems. However, this new ERP system will take several years to implement, will require significant resources to integrate with the Company's other business processes, and even at its completion may not be fully successful in providing standardization sufficient to address these risks once completed. For further information, refer to the risk factor titled "We may fail to realize the expected benefits of our strategic initiatives, including recently executed or potential future restructuring and other business transformation efforts."

# RISKS RELATED TO OUR BUSINESSES

We rely heavily on information and technology to operate both our businesses and our technology dependent product solutions portfolios, and any cyber incidents with respect to our information and technology infrastructure, whether by deliberate attacks or unintentional events, could harm our operations and have a material impact on our business and financial results.

We are exposed to the risk of cyber incidents, which can result from deliberate attacks or unintentional events, in the normal course of business. We use web-enabled and other integrated information and technology systems to manage our business, and deliver products and services to customers. In particular, the 2022 launch of our cloud solution DS Core, a platform that integrates digital dentistry workflows across devices, has introduced new potential vulnerabilities to cyber attacks within our service delivery model. We expect that the breadth and complexity of our information and technology systems will increase as we expand the services enabled by the DS Core platform and further develop our ERP systems and product offerings to utilize artificial intelligence ("AI") and analytics. As a result, we will increasingly be exposed to risks inherent in the development, integration and operation of the evolving information and technology supporting our product platforms, as well as our own internal infrastructure, including:

- · security breaches, viruses, cyberattacks, ransomware or other malware or other failures or malfunctions;
- · disruption, impairment or failure of data centers or hardware, telecommunications facilities or other infrastructure platforms;
- · failures during the process of upgrading or replacing software, databases or components contained in the information and technology infrastructure;
- the compromise or unauthorized disclosure of sensitive or proprietary information related to our business and customers;
- · excessive costs, excessive delays or other deficiencies in systems development and deployment; and
- an unintentional event that involves a third-party gaining unauthorized access to our systems or proprietary information.

We also utilize systems, applications and data storage provided and maintained by third parties, including those delivered through cloud-based solutions. Any disruptions to or deterioration of our distribution partners' or service providers' information and technology infrastructures could pose a threat to our operations and harm our business.

We continue to experience an increase in cyber threats focused on gaining unauthorized access to our information and technology infrastructure for purposes of misappropriating assets or sensitive information, corrupting data, or causing operational disruption. Although we take measures designed to protect such information from unauthorized access, use or disclosure, our and our service providers' infrastructures and storage applications may be impaired due to unauthorized access by hackers, ransomware, phishing attacks, human error, malfeasance, natural disasters, telecommunications and electrical failures and other disruptions. Cyber threats are rapidly evolving and are becoming increasingly sophisticated, with an increase in the frequency of cyber incidents. Like other large, global companies, during the normal course of business, we have experienced and expect to continue to experience cyber threats, attacks and other attempts to compromise our information system, although none, to our knowledge, has had a material adverse effect on our business, financial condition or results of operations to date. Anyone who circumvents our security measures could misappropriate proprietary information, including information regarding us, our employees, our service providers and/or our customers, or cause interruptions in our operations. We cannot provide assurances that, although past cybersecurity incidents have not had a material effect on our business or operations to date and despite our efforts to ensure the integrity of our systems and the measures that we or our service providers take to anticipate, detect, avoid or mitigate such threats, a future cyberattack would not result in material harm to us or our business and results of operations. For example, certain techniques used to obtain unauthorized access, introduce malicious software, disable or degrade service, or sabotage systems may be designed to remain dormant until a triggering event occurs and we may be unable to anticipate these techniques or implement ad

We also face the ongoing challenge of managing access controls to our information and technology infrastructure. We have experienced various types of cyber incidents in the past and as the result of such incidents, we have implemented new controls, governance, technical protections and other procedures. If we do not successfully manage these access controls, it could expose us to risk of security breaches or disruptions. Any such security breaches or disruptions could compromise the security or integrity of our networks or result in the loss, misappropriation, and/or unauthorized access, use, modification or disclosure of, or the prevention of access to, sensitive data or confidential information (including trade secrets or other intellectual property, proprietary business information, and personal information). If our information systems are breached again, sensitive and proprietary data is compromised, surreptitiously modified, rendered inaccessible for any period of time or made public, or if we fail to make adequate or timely disclosures to affected individuals, appropriate state and federal regulatory authorities or law enforcement agencies, it could result in significant fines, penalties, court orders, sanctions and proceedings or actions against us by governmental or other regulatory authorities, customers or third parties. We may incur substantial costs and suffer other negative consequences such as liability, reputational harm and significant remediation costs and experience material harm to our business and financial results if we experience cyber incidents; in the future

AI-based platforms and tools are increasingly being used in the consumer health industries, and our use of this technology, as well as its use by our business partners with access to our confidential information, including trade secrets, may continue to increase and could lead to the unintentional release of such information, which could negatively impact us, including our ability to realize the benefits of our intellectual property. Additionally, the advancement of AI and large language models has given rise to additional vulnerabilities and potential entry points for cyber threats. With generative AI tools, threat actors may have additional tools to automate breaches or persistent attacks, evade detection, or generate sophisticated phishing emails. Our use of AI and the use of AI by our business partners may lead to novel and urgent cybersecurity risks, which could have a material adverse effect on our operations and reputation as well as the operations of any of our business partners.

The materialization of any of these risks may impede the utilization of the Company's product offerings, the processing of data and the day-to-day management of our business and could result in the corruption, loss or unauthorized disclosure of proprietary, confidential or other data. Disaster recovery plans, where in place, might not adequately protect us in the event of a system failure. Further, we currently do not have excess or standby computer processing or network capacity everywhere in the world to avoid disruption in the receipt, processing and delivery of data in the event of a system failure. Despite any precautions we take, damage from fire, floods, hurricanes, power loss, telecommunications failures, computer viruses, break-ins, human error or similar events at our various computer facilities could result in interruptions in the flow of data to our servers, although we have not yet experienced such an interruption.

Additionally, we seek to maintain insurance coverage for risks associated with cybersecurity, but such insurance has become increasingly difficult to secure and, in some cases, policies may not provide adequate coverage for possible losses. Further, as cybersecurity risks evolve, such insurance may not be available to us on commercially reasonable terms or at all. Uninsured losses or operational losses that result from large deductible payments under commercial insurance coverage might have an adverse impact on our business operations and our financial position or results of operations.

Any of the foregoing incidents could also subject us to liability, expose us to significant expense, or cause significant harm to our reputation and result in lost revenue. While we have invested and continue to invest in information technology risk management and disaster recovery plans, these measures cannot fully insulate us from cyber incidents, technology disruptions or data loss and the resulting adverse effect on our operations and financial results.

Evolving governmental oversight of the use of personal information, cross-border data transfer restrictions and the use of AI, as well as other technology regulations, may adversely affect our business.

We collect personally identifiable information ("PII") and other data as part of our business processes and activities. This data is subject to a variety of U.S. and foreign laws and regulations, including oversight by various regulatory or other governmental bodies. Many foreign countries and governmental bodies have laws and regulations concerning the collection and use of PII and other data obtained from their residents or by businesses operating within their jurisdictions. The EU General Data Protection Regulation ("GDPR"), for example, imposes stringent data protection requirements and provides significant penalties for noncompliance. Any inability, or perceived inability, to adequately address privacy and data protection concerns, even if unfounded, or comply with applicable laws, regulations, policies, industry standards, contractual obligations, or other legal obligations (including at newly acquired companies) could result in additional cost and liability to us or our officers, damage our reputation, inhibit sales, and otherwise adversely affect our business.

Moreover, global regulation related to the provision of services on the Internet is increasing, as federal, state and foreign governments continue to adopt new laws and regulations addressing data privacy and the collection, processing, storage and use of personal information. Such laws and regulations are subject to new and differing interpretations and may be inconsistent among jurisdictions. These and other requirements could reduce demand for our products or services or restrict our ability to store and process data or, in some cases, impact our ability to offer future digital dentistry products and services in certain locations or our ability to deploy our solutions globally. The costs of compliance with and other burdens imposed by these types of laws, regulations and standards may limit the use and adoption of our products or services, reduce overall demand for our products or services, lead to significant fines, penalties or liabilities for noncompliance, any of which could harm our business

The importance of privacy laws, rules and regulations specifically for the healthcare and medical device industry is constantly growing, as personal data has become an integral part of doing business in our sector, and the legal standards are evolving and becoming more complex worldwide. For instance, the GDPR, applicable as of 2018 and still one of the strictest and most comprehensive privacy laws in the world, is being continuously enforced, and fines are now increasingly being levied on businesses. Fines for noncompliance with the GDPR can amount to up to €20 million or 4% of the total worldwide annual sales from the preceding financial year (whichever is higher) and may be imposed in conjunction with the exercise of the authority's investigatory and corrective powers. The GDPR's extraterritorial scope makes it applicable to our U.S.-based legal entities whenever our business activities, systems and products process the personal data of EU residents. Additionally, privacy laws, rules and regulations are also rapidly developing in other regions, including China, Brazil and South Korea, and is expanding through the United States, state by state (e.g., California, Virginia, Colorado, Connecticut, and Utah), in parallel with federal privacy laws protecting sensitive health information. These varying laws, rules, regulations and industry standards impact our businesses to the extent we rely on the use of personal data and create significant compliance challenges while maintaining our global reach. In addition, certain privacy and data protection laws may apply to us indirectly through our customers, manufacturers, suppliers or other third-party partners. For example, non-compliance with applicable laws or regulations by a third-party partner that is processing personal data on our behalf may be deemed non-compliance by us or a failure by us to conduct proper due diligence on the third party.

In addition, the legal and regulatory landscape surrounding AI technologies is rapidly evolving and uncertain including in the areas of intellectual property, cybersecurity, and privacy and data protection. For example, there is uncertainty around the validity and enforceability of intellectual property rights related to the use, development, and deployment of AI by us and by our business partners. Compliance with new or changing laws, regulations or industry standards relating to AI may impose significant operational costs and may limit the ability of the Company and our business partners to develop, deploy or use AI technologies. Failure to appropriately respond to this evolving landscape may result in legal liability, regulatory action, or brand and reputational harm.

New and more stringent multinational, national and state technology legislation and regulations may be adopted in 2024 and beyond. We cannot predict all the jurisdictions in which new legislation, regulation or enforcement might arise, the scope of such legislation, regulation and enforcement, or the potential impact to our business and operations of any such changes. Failure to comply with U.S. and international technology laws and regulations could result in government enforcement actions (which could include substantial civil and/or criminal penalties and injunctive relief), private litigation and/or adverse publicity and could have a material adverse impact on our business, financial condition or results of operations.

#### We may be unable to develop innovative products and solutions to stimulate customer demand.

The worldwide markets for dental and continence care products are highly competitive and are subject to rapid and significant technological disruption through new product introductions, changes in consumer preferences, and evolving industry standards and best practices. Our patent portfolio continues to change with patents expiring through the normal course of their life. There can be no assurance that our products will not lose their competitive advantage or become noncompetitive or obsolete as a result of such factors, or that we will be able to generate any economic return on our investment in product development. If product demand decreases, or if our newly introduced products are not accepted by our customers, our revenue and profit could be negatively impacted. Important factors that could cause demand for our products to decrease include changes in:

- business conditions, including downturns in the dental industry, regional economies, and the overall economy;
- the level of customers' inventories;
- · competitive and pricing pressures, including actions taken by competitors; and
- customer product needs and customer/patient lifecycle.

If we fail to innovate existing technologies or develop new technologies through our research and development process consistent with changing consumer preferences or to differentiate our products relative to our competition, our technology or products may become obsolete and cause us to lose market share and revenue. We have identified the development of new technologies and products as an important part of our growth strategy. There is no assurance that entirely new technology or approaches to dental treatment or competitors' new products will not be introduced that could render our products obsolete, and there is no assurance that capital allocated to R&D will yield expected benefits. Additionally, the rapid pace of technological advancements may accelerate amortization faster than we anticipated or impair investments in our software technology, which could negatively impact our results.

## Damage to our reputation or brand could negatively impact our business, financial condition or results of operations.

We seek to maintain our reputation for delivering innovative and effective solutions to advance patient care and deliver better, safer, and faster dentistry and continence care under a strong portfolio of world-class brands. Successful promotion of our brand depends on multiple factors, including our marketing efforts and our ability to deliver a superior customer experience, develop innovative products, and successfully differentiate our offerings from those of our competitors. Additionally, the strength of our brand relies on continued effective use of our distribution network and customer service platforms. The promotion of our brand requires us to make substantial expenditures, including recent investments in enhancing customer experience, and we anticipate the need for such expenditures to continue. Our brand promotion activities may not be successful in maintaining our current level of revenue or yielding increased revenue. If we do not successfully position our brand and reputation as an industry leader, our business and operating results may be adversely affected.

Additionally, our brand depends on our reputation for offering high-quality solutions meeting the highest of safety standards. To safeguard that reputation, we have adopted rigorous quality assurance and quality control procedures which are designed to ensure the safety of our products, including incremental investments in improved quality control during the course of 2023. A serious breach of our quality assurance or quality control procedures, deterioration of our quality image, impairment of our customer or consumer relationships or failure to adequately protect the relevance of our brands may lead to litigation, customers purchasing from our competitors, or consumers purchasing other brands or private label items not manufactured by us, any of which could have a material negative impact on our business, financial condition or results of operations.

## Our ongoing business operations may be disrupted for a significant period of time, resulting in material operating costs and financial losses.

We operate in more than 150 countries and our and our suppliers' manufacturing facilities are located in multiple locations around the world. Potential events such as extreme weather, natural disasters, regional epidemics or global pandemics, worker strikes and social and political actions, such as trade wars, regional wars or conflicts or other events beyond our control, could impact our ongoing business operations, including potential critical third-party vendor disruptions or failure to adhere to contractual obligations affecting our supply chain and manufacturing needs or the loss of critical information technology and telecommunications systems. Although we maintain multiple manufacturing facilities, a large number of the products manufactured by us are manufactured in facilities that are the sole source of such products. As there are a limited number of alternative suppliers for these products, any disruption at a particular Company manufacturing facility could lead to delays, increased expenses, and may damage our business and results of operations. If our incident response, disaster recovery and business continuity plans do not resolve these issues in an effective and timely manner, such events could result in an interruption in our operations and could cause material negative impacts to our product availability and sales, the efficiency of our operations and our financial results.

Additionally, a significant portion of our injectable anesthetic products, orthodontic products, certain dental cutting instruments, catheters, nickel titanium products and certain other products and raw materials are purchased from a limited number of suppliers and in certain cases single source suppliers pursuant to agreements that are subject to periodic renewal, some of which may also compete with us. As there are a limited number of suppliers for these products, there can be no assurance that we will be able to obtain an adequate supply of these products and raw materials in the future. Any delays in delivery of or shortages in these products could interrupt and delay manufacturing of our products and result in the cancellation of orders for these products. In addition, these suppliers could discontinue the manufacture or supply of these products to us at any time or supply products to competitors. We may not be able to identify and integrate alternative sources of supply in a timely fashion or at all. Any transition to alternate suppliers may result in delays in shipment and increased expenses and may limit our ability to deliver products to customers.

# We may be unable to execute key strategic initiatives due to competing priorities and strategies of our distribution partners and other factors, which may result in financial losses and operational inefficiencies.

We continue to generate a substantial portion of our revenue through a limited number of distributors that provide important sales, distribution and service support to the end-user customers. Together, our two largest distributors, Patterson and Henry Schein, accounted for approximately 21% of our annual revenue for the year ended December 31, 2023, and it is anticipated that they will continue to be the largest distribution contributors to our revenue through 2024. We may be unable to execute our key strategic activities and investments due to operation disruptions impacting our distributors or the competing priorities of our distribution partners which may introduce additional competing private label, generic, or low-cost products that compete with our products at lower price points. If these competing products capture significant market share or result in a decrease in market prices overall, this could have a negative impact on our results of operations and financial condition

Additionally, some parts of the dental market continue to be impacted by price competition that is driven in part by the consolidation of dental practices, the growing significance of DSOs, innovation and product advancements, and the price sensitivity of end-user customers. There can be no assurance that our distribution partners will purchase any specified minimum quantity of products from us or that they will continue to purchase any products at all. If Patterson or Henry Schein ceases to purchase a significant volume of products from us, or if changes in our promotional strategies and investments result in changes in our distributor relationships, it could have a material adverse effect on our results of operations and financial condition.

We rely in part on our distributor and customer relationships and predictions of distributor and customer inventory levels in projecting future demand levels and financial results. These inventory levels may fluctuate, and may differ from our predictions, resulting in our projections of future results being different than expected. These changes may be influenced by changing relationships with distributors and customers, economic conditions and customer preference for particular products. There can be no assurance that distributors and customers will maintain levels of inventory in accordance with our predictions or past history, or that the timing of customers' inventory build-up or liquidation will be in accordance with our expectations or historical experience. Additionally, we periodically upgrade or replace our various software systems, including our customer relationship management systems. If we encounter unforeseen problems with new systems or in migrating away from our existing applications and systems, our operations and our ability to manage our business could be negatively impacted. Any disruptions to our distributors' operations or systems may result in delays in orders and shipments, and prevent our products from being timely delivered to the market.

## The success of our business depends in part on achieving our strategic objectives, including through acquisitions, dispositions, and strategic investments and initiatives.

We utilize and intend to continue utilizing acquisitions and dispositions of assets and businesses, and strategic investments as part of our strategy. We may not achieve expected returns and benefits in connection with this strategy as a result of various factors, including integration and collaboration challenges, such as personnel and technology. In addition, we may not achieve the full revenue growth expectations and cost synergies anticipated to result from related integration activities.

Acquisitions, dispositions and strategic investments may distract our management's time and attention and disrupt our ongoing business operations or relationships with customers, employees, suppliers or other parties. We continue to evaluate the potential disposition of assets and businesses that may no longer help us achieve our strategic objectives, and to view acquisitions as a key part of our growth strategy.

After reaching an agreement with a seller for the acquisition or buyer for the disposition of assets or a business, the transaction may remain subject to necessary regulatory and governmental approvals on acceptable terms as well as the satisfaction of pre-closing conditions, which may prevent us from completing the transaction in a timely manner, or at all.

When we decide to sell assets or a business, we may encounter difficulty in finding buyers or executing alternative exit strategies on acceptable terms in a timely manner, which could delay the accomplishment of our strategic objectives. Alternatively, we may dispose of a business at a valuation or on terms that are less favorable than we had anticipated, or with the exclusion of select assets. Dispositions may also involve continued involvement in a divested business, such as through continuing equity ownership, transition service agreements, guarantees, indemnities or other current or contingent financial obligations. Under these arrangements, the performance of the acquired or divested business, or other conditions outside our control, could affect our future financial results.

Additionally, if we make acquisitions, they may incur debt, assume contingent liabilities and/or additional risks, or create additional expenses, any of which might adversely affect our financial results. Any financing that we might need for acquisitions may only be available on terms that restrict our business or that impose additional costs that reduce our operating results.

## We may fail to realize the expected benefits of our strategic initiatives, including recently executed or potential future restructuring and other business transformation efforts.

In order to operate more efficiently and control costs, during the course of 2023, we made organizational restructuring changes in order to simplify structure, enhance profitability, improve operational performance and drive growth. These plans included implementation of a new operating model with five global business units designed to drive enterprise integration and align the product portfolio with our growth strategy, commencement of our central functions and infrastructure optimization to support efficiency of the overall organization, and other initiatives aimed at delivering cost savings to fund critical investments in 2023 and to position the Company for sustainable future growth. The failure to execute such initiatives as part of our business strategy could minimize the expected benefits to the organization resulting in potential adverse impacts to ongoing operations and cost overruns.

As part of these initiatives, we are in the process of implementing a new global ERP system, which will upgrade and standardize our existing information systems. In 2023, we started to make capital investments in this system which has resulted in significant costs and uses of cash, and which will continue to result in additional costs and uses of cash in future periods. Implementation is expected to take several years to complete. Cost overruns or any disruptions, delays or complications in the course of making this transition could lead to higher than anticipated capital investments and related costs, distract from the operation of our core business, or result in failures to produce financial information accurately and timely. Additionally, any delay or other failure to achieve our implementation goals may adversely impact our financial results. The failure to either deliver the application on time or anticipate the necessary readiness and training needs could lead to business disruption and loss of business. Failure or abandonment of any part of the ERP system could result in a write-off of part or all of the costs that have been capitalized on the project.

Additionally, our ability to achieve the benefits from any of our strategic initiatives within the expected time frame is subject to many estimates, assumptions and other factors that we may not be able to control. We may also incur charges related to restructuring plans that are higher than anticipated, which would reduce our profitability in the periods such charges are incurred.

Due to the complexities inherent in implementing these types of cost reduction and restructuring activities, and the timing of strategic investments, we may fail to realize expected efficiencies and benefits, such as the goals for net sales growth or operating margins, or may experience a delay in realizing such efficiencies and benefits, and our operations and business could be disrupted. Company management may be required to divert their focus to managing these disruptions, and implementation may require the agreement of third parties, such as labor unions or works councils. Risks associated with these actions and other workforce management issues include delays in implementation of anticipated workforce reductions, additional unexpected costs, changes in restructuring plans that increase or decrease the number of employees affected, negative impact on our relationship with labor unions or works councils, adverse effects on employee morale, and the failure to meet operational targets due to the loss of employees, any of which may impair our ability to achieve anticipated cost reductions or may otherwise harm our business, and could have a material adverse effect on our sales growth and other results of operations, cash flows or financial condition, or competitive position.

# We have recognized substantial goodwill and indefinite-lived intangible asset impairment charges and may be required to recognize additional goodwill and indefinite-lived intangible asset impairment charges in the future.

We test goodwill and indefinite-lived intangibles for impairment at least annually. The valuation models used to determine the fair value of goodwill or indefinite-lived intangible assets are dependent upon various assumptions and reflect management's best estimates. We have acquired other companies and intangible assets and may not realize all the economic benefit from those acquisitions, which could cause an impairment of goodwill or intangibles.

The goodwill and indefinite-lived intangible asset impairment analyses are sensitive to changes in key assumptions used, such as discount rates, revenue growth rates, perpetual revenue growth rates, royalty rates, and operating margin percentages of the business as well as current market conditions affecting the dental and medical device industries in both the United States and globally. Given the uncertainty in the marketplace and other factors affecting management's assumptions underlying our discounted cash flow model, the assumptions and projections used in the analyses may deviate materially from future assumptions and projections and our current estimates could vary significantly in the future, which may result in an additional goodwill or indefinite-lived intangible asset impairment charge at that time.

In preparing the financial statements for the quarter ended September 30, 2023, the Company identified indicators of a more likely than not impairment related to its Connected Technology Solutions reporting unit, which comprises all the Connected Technology Solutions segment. As a result, the Company recorded a pre-tax goodwill impairment charge as of September 30, 2023, related to the Connected Technology Solutions reporting unit of \$291 million, resulting in a full write-off of the remaining goodwill balance for the Connected Technology Solutions segment.

Additionally, in conjunction with the goodwill impairment test in the quarter ended September 30, 2023, the Company tested the long-lived intangible assets related to the businesses within the Connected Technology Solutions reporting unit within the Connected Technology Solutions segment for impairment. The Company also identified an indicator of impairment for the indefinite-lived intangible assets within the Implants & Prosthetics reporting unit within the Orthodontic and Implant Solutions segment, and determined certain tradenames and trademarks were impaired. As a result, the Company recorded indefinite-lived intangible asset impairment charges of \$14 million and \$2 million for the Connected Technology Solutions and Orthodontic and Implant Solutions segments, respectively, for the three months ended September 30, 2023.

The carrying values of indefinite-lived intangible assets impaired in the third quarter of 2023 were \$215 million and \$23 million for the Connected Technology Solutions and Orthodontic and Implant Solutions segments, respectively, as of December 31, 2023. As the fair value of these indefinite-lived intangible assets continues to approximate carrying value as of December 31, 2023, any further decline in key assumptions could result in additional impairments in future periods.

As of December 31, 2023, the Company considered qualitative and quantitative factors to determine whether any events or changes in circumstances had changed the likelihood that the goodwill or indefinite-lived intangible assets may have become more likely than not impaired during the fourth quarter and concluded there were no such indicators. At December 31, 2023, the Company has \$452 million of indefinite-lived intangible assets and \$2.4 billion of goodwill recorded on its balance sheet.

## Our failure to protect our proprietary technology could have an adverse impact on our competitive position.

Our financial results may be adversely impacted if third parties infringe upon our intellectual property rights or misappropriate our technologies and trademarks for their own businesses. To protect our rights to our intellectual property, we rely on a combination of patent and trademark law, trade secret protection, confidentiality agreements and contractual arrangements with our employees, strategic partners and others. We cannot assure you that any of our patents, any of the patents of which we are a licensee or any patents which may be issued to us or which we may license in the future, will provide us with a competitive advantage or afford us protection against infringement by others, or that the patents will not be successfully challenged or circumvented by third parties, including our competitors. The protective steps that we have taken may be inadequate to deter misappropriation of our proprietary information. We may be unable to detect or protect against the unauthorized use or misappropriation of, or take appropriate steps to enforce, our intellectual property rights. Effective patent, trademark and trade secret protection may not be available in every country in which we will offer, or intend to offer, our products. Any failure to adequately protect our intellectual property rights could devalue our proprietary content and impair our ability to compete effectively. Further, defending our intellectual property rights could result in the expenditure of significant financial and managerial resources.

Litigation may be necessary to assert claims against other parties, enforce patents owned by or licensed to us from another party, protect our trade secrets or know-how, or determine the enforceability, scope and validity of our proprietary rights. An adverse determination in proceedings of this type could subject us to significant liabilities, allow our competitors to market competitive products without obtaining a license from us, prohibit us from marketing our products or require us to seek licenses from third parties that may not be available on commercially reasonable terms, if at all. If we cannot obtain such licenses, we may be restricted or prevented from commercializing our products. If we become involved in litigation, we may incur substantial expense, and the proceedings may divert the attention of key personnel, even if we ultimately prevail. Our success will depend in part on our ability to obtain patents for technology in our products and defend infringement on our patents by third parties that relate to our products, technologies and processes, both in the United States and in other countries. Risks and uncertainties that we face with respect to our patents and patent applications include the following:

- · the pending patent applications that we have filed, or to which we have exclusive rights, may not result in issued patents or may take longer than we expect to result in issued patents;
- · the allowed claims of any patents that are issued may not provide meaningful protection;
- other companies may challenge patents licensed or issued to us;
- disputes may arise regarding inventions and corresponding ownership rights in inventions and know-how resulting from the joint creation or use of intellectual property by us and our respective licensors; and
- other companies may design around the technologies patented by us

#### Our financial results may be adversely impacted if our products are found to infringe upon the intellectual property rights of others.

From time to time, third parties may claim that one or more of our products or services infringe their intellectual property rights. We analyze and take action in response to such claims on a case-by-case basis. Litigation may be necessary to defend against any such claims of infringement of rights owned by third parties that are asserted against us. In addition, it may be necessary to participate in one or more interference proceedings declared by the U.S. Patent and Trademark Office, the European Patent Office or other foreign patent governing authorities, to determine the priority of inventions, which could result in substantial costs. Acquisitions by us of products, technologies or processes, either through acquisitions of businesses or assets, that are found to infringe upon the intellectual property rights of others and the resulting changes to the competitive landscape of the industry could further increase this risk.

If we become involved in litigation or interference proceedings, we may incur substantial expense, and the proceedings may divert the attention of key personnel, even if we ultimately prevail.

The enforcement, defense and prosecution of intellectual property rights, including the U.S. Patent and Trademark Office's, the European Patent Office's and other foreign patent offices' interference proceedings, and related legal and administrative proceedings in the United States and elsewhere, involve complex legal and factual questions. As a result, these proceedings are costly and time-consuming, and their outcome is uncertain.

#### Changes in our credit ratings or macroeconomic impacts on credit markets may increase our cost of capital and limit financing options.

We utilize short and long-term debt markets to obtain capital from time to time. Our continued access to sources of liquidity depends on multiple factors, including global economic conditions, the condition of global credit markets, the availability of sufficient amounts of financing, operating performance, and credit ratings. Macroeconomic impacts, including natural disasters, pandemics, geopolitical conditions or other catastrophic events, may result in significant disruption in the credit markets, which may adversely affect our ability to refinance existing debt or obtain additional financing to support operations or to fund new acquisitions or capital-intensive internal initiatives.

Any adverse changes in our credit ratings may result in increased borrowing costs for future long-term debt or short-term borrowing facilities which may in turn limit financing options, including access to the unsecured borrowing market. There is no guarantee that additional debt financing will be available in the future to fund obligations, or that it will be available on commercially reasonable terms, in which case we may need to seek other sources of funding. In addition, the terms of future debt agreements could include additional restrictive covenants that would reduce flexibility.

## A breach of the covenants under our debt instruments outstanding from time to time could result in an event of default under the applicable agreement.

We have debt securities outstanding of approximately \$1.9 billion as of December 31, 2023. We also can incur up to \$700 million of indebtedness under the multi-currency revolving credit facility ("2023 Credit Facility"), as discussed below, and may incur significantly more indebtedness in the future.

Our current debt agreements contain a number of covenants and financial ratios, which we are required to satisfy. Under the Note Purchase Agreement dated December 11, 2015, we are required to maintain ratios of debt outstanding to total capital not to exceed the ratio of 0.6 to 1.0, and operating income excluding depreciation and amortization to interest expense of not less than 3.0 times, in each case, as such terms are defined in the Note Purchase Agreement. Many of our subsequent private outstanding debt agreements have been amended to reflect these covenants. We may need to reduce the amount of our indebtedness outstanding from time to time to comply with such ratios, though no assurance can be given that we will be able to do so. Our failure to maintain such ratios or a breach of the other covenants under our debt agreements outstanding from time to time could result in an event of default under the applicable agreement. Such a default may allow the creditors to accelerate the related indebtedness and may result in the acceleration of any other indebtedness.

Any future violations of the covenants under our debt agreements may hurt our reputation and credibility with our stockholders and our debt holders and may compromise our future ability to finance our operations through the public equity or debt markets.

Breach of covenants could have additional negative consequences including, but not limited to the following:

- · increased difficulty to satisfy our obligations with respect to our indebtedness;
- requiring us to dedicate significant cash flow from operations to the repayment of principal and interest payments on our indebtedness, which would reduce the funds we have available for other purposes, including working capital, capital expenditures, research and development, dividends, share repurchases and acquisitions; and
- · reducing our flexibility in planning for or reacting to changes in our business and market conditions.

There is no guarantee that we will be able to renew or replace our existing debt agreements as they become due, including debt instruments with principal of \$74 million maturing in October 2024, which would harm our overall liquidity.

We may not be able to repay our outstanding debt if we do not generate sufficient cash flow to service our debts and cross default provisions may be triggered due to a breach of covenants under our existing indebtedness.

Our ability to make payments on our indebtedness and contractual obligations, and to fund our operations depends on our future performance and financial results, which, to a certain extent, are subject to general economic, financial, competitive, regulatory and other factors and the interest rate environment that are beyond our control. Although management believes that we have and will continue to have sufficient liquidity, there can be no assurance that our business will generate sufficient cash flow from operations in the future to service our debt, pay our contractual obligations and operate our business.

Our foreign currency hedging and cash management transactions may be ineffective or only partially mitigate the impact of exchange rate fluctuations, exposing us to unexpected volatility.

Due to the global nature of our business, movements in foreign exchange rates may impact our consolidated statements of operations, consolidated balance sheets and cash flows. With approximately two-thirds of our sales located outside the United States, our consolidated net sales are impacted negatively by the strengthening or positively by the weakening of the U.S. dollar as compared to certain foreign currencies. Additionally, movements in certain foreign exchange rates may impact our results of operations, financial condition and liquidity since a number of our manufacturing and distribution operations are located outside of the United States. Although we currently use and may in the future use certain financial instruments to attempt to mitigate market fluctuations in foreign exchange rates, there can be no assurance that such measures will be effective, available through financial markets or that they will not create additional financial obligations for us

We use foreign currency exchange forward contracts to reduce the effects of exchange rate fluctuations, which may limit our potential gains or expose us to losses. Should our counterparties to such transactions or the sponsors of the exchanges through which these transactions are offered fail to honor their obligations due to financial distress or otherwise, we would be exposed to potential losses or the inability to recover anticipated gains from these transactions.

We enter into foreign currency exchange forward contracts as economic hedges of trade commitments or anticipated commitments denominated in currencies other than the functional currency to mitigate the effects of changes in currency rates. Although we do not enter into these instruments for trading purposes or speculation, and although our management believes all of these instruments are economically effective for accounting purposes as hedges of underlying physical transactions, these foreign exchange commitments are dependent on timely performance by our counterparties. Their failure to perform could result in us having to close these hedges without the anticipated underlying transaction and could result in losses if foreign currency exchange rates have changed.

We enter into interest rate swap agreements from time to time to manage some of our exposure to interest rate volatility. These swap agreements involve risks, such as the risk that counterparties may fail to honor their obligations under these arrangements. In addition, these arrangements may not be effective in reducing our exposure to changes in interest rates. If such events occur, our results of operations may be adversely affected.

Most of our cash deposited with banks is not insured and would be subject to the risk of bank failure. Our total liquidity also depends in part on the availability of funds under our 2023 Credit Facility. The failure of any bank in which we deposit our funds or that is part of our 2023 Credit Facility could reduce the amount of cash we have available for operations and additional investments in our business.

#### RISKS RELATED TO OUR GLOBAL OPERATIONS

Due to the global nature of our business, including increasing exposure to markets outside of the United States, political or economic changes or other factors could harm our business and financial performance.

Approximately two-thirds of our sales are in regions outside the United States. In addition, we anticipate that sales outside of the United States will continue to expand and account for a significant portion of our revenue. Operating internationally is subject to uncertainties, including, but not limited to, the following:

- · economic and political instability;
- · import or export licensing requirements;
- additional compliance-related risks;
- · trade restrictions and tariffs;
- · product registration requirements;
- longer payment cycles;
- · changes in regulatory requirements and tariffs, including recent restrictions in China on the proportion of certain medical equipment which can be imported;
- · potentially adverse tax consequences; and
- · trade policy changes.

Changes in or the imposition of tariffs could make it more difficult or costly for us to export our products to other countries. These measures could also result in increased costs for goods imported into the United States. This in turn could require us to increase prices to our customers which may reduce demand, or, if we are unable to increase prices, result in lowering our margin on products sold. We cannot predict future trade policy or the terms of any renegotiated trade agreements and their impact on our business. The adoption and expansion of trade restrictions, the occurrence of a trade war, or other governmental action related to tariffs or trade agreements or policies has the potential to adversely impact demand for our products, our costs, our customers and our suppliers, which in turn could adversely impact our business, financial condition and results of operations.

Specifically, the Chinese government has implemented a volume-based procurement process designed to decrease prices for medical devices and other products, which has in the past resulted in, and could in the future result in, reduced margins on covered devices and products, required renegotiation of distributor arrangements, or an incurrence of inventory-related charges. For further information, please see Part 1. Item 1, "Business - Regulation." As a result of such program, which took effect in the first half of 2023, the Company experienced a temporary reduction in net sales of implant products in China, in part due to price reductions, which was offset by higher net sales volumes in the second half of 2023. We cannot predict future impacts of the volume-based procurement program on our business, including any expansion of the program to include additional products within our portfolio.

Certain of these risks may be heightened because of changing political climates which may lead to changes in areas such as trade restrictions and tariffs, regulatory requirements and exchange rate fluctuations, which may adversely affect our business and financial performance. For example, due to escalating tensions and the subsequent invasion of Ukraine by Russia, the United States, other North Atlantic Treaty Organization member states, the EU and other countries have imposed sanctions on Russia, including its major financial institutions and certain other businesses and individuals, Belarus, the Crimea Region of Ukraine, the so-called Donetsk People's Republic and the so-called Luhansk People's Republic. Russia also imposed significant currency control measures aimed at restricting the outflow of foreign currency and capital from Russia, imposed various restrictions on transacting with non-Russian parties, banned exports of various products, and imposed other economic and financial restrictions. These include restrictions on the ability of companies to repatriate or otherwise remit cash from their Russian-based operations to locations outside of Russia. Russia may further respond in kind, and the continuation of the conflict may result in additional sanctions being enacted by the United States, other North Atlantic Treaty Organization member states, the EU or other countries. The length, impact, and outcome of this ongoing military conflict is highly unpredictable and could lead to significant market and other disruptions, which, along with the spillover effect of ongoing civil, political and economic disturbances on surrounding areas, may significantly devalue currencies utilized by us or have other adverse impacts including increased costs of raw materials and inputs, manufacturing or shipping delays or increases in inflation rate, cyberattacks and supply chain challenges. Export controls implemented as part of sanctions could also restrict the sale of equipment or products containing U.S. developed softwa

For the year ended December 31, 2023, net sales in Russia and Ukraine were approximately 2% of our consolidated net sales, and net assets in these countries were \$78 million. These net assets include \$42 million of cash and cash equivalents held within Russia as of December 31, 2023. Due to currency control measures imposed by the Russian government, which include restrictions on the ability of companies to repatriate or otherwise remit cash from their Russian-based operations to locations outside of Russia, we may be limited in our ability to transfer this cash balance out of Russia without incurring substantial costs, if at all.

The recent terrorist attacks by Hamas militants crossing the border from Gaza to Israel in October 2023 and the subsequent military response by the Israeli government has resulted in significant unrest and uncertainty within that region, including the possibility that escalating violence and involvement of other terrorist groups from neighboring countries may further impact our employees and operations. The Company's operations in Israel consist of two manufacturing facilities for implants products, with one site in northern Israel and one in southern Israel, and combined they employ approximately 300 associates. These facilities remain open and continue to operate. We may, however, determine to discontinue production for the safety of our employees, or we could face future production slowdowns or interruptions at either location due to the impacts of the war including personnel absences as several of our employees were called to active military duty, or due to other resource constraints such as the inability to source materials for production. For the year ended December 31, 2023, net sales of products manufactured at these sites comprised approximately 3% of our consolidated net sales and 13% of the net sales attributed to our Orthodontic and Implant Solutions segment. Net assets within Israel totaled \$197 million as of December 31, 2023, consisting primarily of acquired technology, cash, inventory, and property, plant and equipment associated our operations in country.

The full impact of these events on economic conditions in these regions is currently unknown and could have a material adverse effect on our results of operations, cash flows or financial condition

Additionally, other events such as the outbreak of a global pandemic, including new variants of COVID-19, or other adverse public health developments could materially affect our business in a number of ways, including reduced demand for our products in certain regions or our inability to timely meet our customer's orders, the failure of third parties on which we rely, including our suppliers, customers, contractors, commercial banks, transportation service providers and external business partners, to meet their respective obligations to us, or significant disruptions in their ability to do so and uncertainty in the global financial markets.

#### RISKS RELATED TO OUR REGULATORY ENVIRONMENTS

## Changes in or interpretations of tax rules, operating structures, transfer pricing regulations, country profitability mix and regulations may adversely affect our effective tax rate.

As a company with global operations, we are subject to income taxes, as well as non-income-based taxes, in the United States and various foreign jurisdictions. Significant judgment is required in determining our worldwide tax liabilities. Although we believe our estimates are reasonable at the time made, the actual outcome could differ from the amounts recorded in our financial statements (and such differences may be material). If the IRS or other tax authorities, disagree with the positions we take, we could have additional tax liability, and this could have a material impact on our results of operations and financial position. Our effective tax rate could be adversely affected by changes in the mix of earnings in countries with different statutory tax rates, changes in the valuation of deferred tax assets and liabilities, changes in tax laws and regulations, and changes in interpretations of tax laws. Due to economic and political conditions, tax rates in various jurisdictions may be subject to significant change and could materially impact our effective tax rate.

Our corporate structure is intended to enhance our operational and financial efficiency and increase our overall profitability. The tax authorities of the countries in which we operate may challenge our methodologies for transfer pricing or change the way in which certain transactions are taxed which could materially increase our effective tax rate. In addition, certain governments are considering, and may adopt, tax reform measures that could significantly increase our worldwide tax liabilities.

The Organization for Economic Co-operation and Development ("OECD") and other government bodies have focused on issues related to the taxation of multi-national corporations, including in the area of "base erosion and profit shifting," where payments are made from affiliates in jurisdictions with high tax rates to affiliates in jurisdictions with lower tax rates. Some of these proposals include a two-pillar approach to global taxation, focusing on global profit allocation and a global minimum tax rate ("Pillar Two"). On December 12, 2022, the European Union member states agreed to implement the OECD's global corporate minimum tax rate of 15%, to be effective as of January 2024. Other countries have made, or are actively considering, changes to their tax laws to adopt certain parts of the OECD's proposals. Due to the large scale of our U.S. and global business activities, the enactment of Pillar Two legislation could increase tax uncertainty and could also have a material effect on the Company's effective tax rate, financial position, results of operations, and cash flows.

The Company will continue to monitor and reflect the impact of such legislative changes in future financial statements as appropriate.

## We may be unable to obtain necessary product approvals and marketing clearances.

We must obtain certain approvals and marketing clearances from, governmental authorities, including the FDA and similar health authorities in foreign countries to market and sell select products in those countries. These agencies regulate the marketing, manufacturing, labeling, packaging, advertising, sales and distribution of medical devices. The FDA enforces additional regulations regarding the safety of X-ray emitting devices. Various U.S. states also impose manufacturing, licensing, and distribution regulations.

The FDA review process typically requires extended proceedings pertaining to the safety and efficacy of new products. A 510(k) application is required to market certain classes of new or modified medical devices. If specifically required by the FDA, a pre-market approval, or PMA, may be necessary. Such proceedings, which must be completed prior to marketing a new medical device, are potentially expensive and time consuming. They may delay or hinder a product's timely entry into the marketplace. Moreover, there can be no assurance that the review or approval process for these products by the FDA or any other applicable governmental authority will occur in a timely fashion, if at all, or that additional regulations will not be adopted or current regulations amended in such a manner as will adversely affect us. The FDA also oversees the content of advertising and marketing materials relating to medical devices which have received FDA clearance. Failure to comply with the FDA's advertising guidelines may result in the imposition of penalties.

We are also subject to other federal, state and local laws, regulations and recommendations relating to safe working conditions, laboratory and manufacturing practices. The extent of government regulation that might result from any future legislation or administrative action cannot be accurately predicted and inadequate employee training for critical compliance and regulatory requirements may result in the failure to adhere to applicable laws, rules and regulations.

Similar to the FDA review process, the EU review process typically requires extended proceedings pertaining to the safety and efficacy of new products. Such proceedings, which must be completed prior to marketing a new medical device, are potentially expensive and time consuming and may delay or prevent a product's entry into the marketplace.

Our products that fall into the category of Class I as classified by the EU MDD were mandated to be certified under the new EU MDR. These regulations applied to all medical device manufacturers who market their medical devices in the EU and manufacturers were required to perform significant upgrades to quality systems and processes including technical documentation and obtain new certification under the EU MDR to continue to sell those products in the EU. Although all medical device manufacturers were required to certify their Class I products by May 2021, the EU MDR regulations for additional Classes of medical devices are mandated to be fully enforced by May 2024. This also includes completion of certified quality management systems to manufacturers quality management systems. On January 6, 2023, the EU Commission submitted a proposed amendment to extend the MDR transitional periods until December 31, 2027 for higher risk devices and December 31, 2028, for other medical devices to ensure continued access to medical devices for patients and to allow medical devices already placed on the market in accordance with the current legal framework to remain on the market. We remain focused on ensuring that all our products that are considered to be medical devices will be fully certified as required by the EU MDR deadlines. Additionally, the UK has negotiated an exit from the EU, (commonly referred to as Brexit) and, as a result, the EU CE marking will be recognized in the UK through the earlier of the expiration of the product's CE certificate or June 2028. After which, the UK may impose its own differing regulatory requirements for products being imported from the EU into the UK.

Failure to comply with these rules, regulations, self-regulatory codes, circulars and orders could result in significant civil and criminal penalties and costs, including the loss of licenses and the ability to participate in federal and state health care programs, and could have a material adverse impact on our business. Also, these regulations may be interpreted or applied by a prosecutorial, regulatory or judicial authority in a manner that could require us to make changes in operations or incur substantial defense and settlement expenses. Even unsuccessful challenges by regulatory authorities or private regulators could result in reputational harm and the incurring of substantial costs. In addition, many of these laws are vague or indefinite and have not been interpreted by the courts and have been subject to frequent modification and varied interpretation by prosecutorial or regulatory authorities, increasing compliance risks.

Our doctor-directed, direct to customer clear aligner business could be adversely affected by challenges to our business model or by new state actions restricting our ability to provide our products and services in certain states.

Some state legislatures have passed legislation and other state legislatures have proposed legislation designed to preclude or significantly limit teledentistry. Furthermore, our ability to conduct business in each state is dependent, in part, upon that particular state's treatment of remote healthcare and that state dental board's regulation of the practice of dentistry, each of which is subject to changing political, regulatory, and other influences. Some state dental boards established rules in a manner that purports to limit or restrict our ability to conduct our business as currently conducted. It is possible that the laws, rules and regulations governing the practice of dentistry and orthodontics in one or more states may change or be interpreted in a manner unfavorable to our business. If adverse laws or regulations are adopted or any such claims are successful, and we were unable to adapt our business model accordingly, our operations in such states would be disrupted, which could have a material adverse effect on our business, financial condition, and results of operations.

#### Inadequate levels of reimbursement from governmental or other third-party payors for procedures using our products may cause our revenue to decline.

Third-party payors, including government health administration authorities, private health care insurers and other organizations, regulate the reimbursement of fees related to certain diagnostic procedures or medical treatments. Third-party payors are increasingly challenging the price and cost-effectiveness of medical products and services. While we cannot predict what effect the policies of government entities and other third-party payors will have on future sales of our products, there can be no assurance that such policies would not cause our revenue to decline.

## Challenges may be asserted against our products due to real or perceived quality, health or environmental issues.

We manufacture and sell a wide portfolio of dental and medical device products. While we endeavor to ensure that our products are safe and effective, there can be no assurance that there may not be challenges from time to time regarding the real or perceived quality, health or environmental impact of our products or certain raw material components of our products. We manufacture and sell dental filling materials that may contain bisphenol-A, commonly called BPA. BPA is found in many everyday items, such as plastic bottles, foods, detergents and toys, and may be found in certain dental composite materials or sealants either as a by-product of other ingredients that have degraded, or as a trace material left over from the manufacture of other ingredients used in such composites or sealants. The FDA currently allows the use of BPA in dental materials, medical devices, and food packaging. Nevertheless, public reports and concerns regarding the potential hazards of BPA could contribute to a perceived safety risk for our products that contain mercury or BPA. Adverse publicity about the quality or safety of our products, whether or not ultimately based on fact, may have an adverse effect on our brand, reputation and operating results and legal and regulatory developments in this area may lead to litigation and/or product limitations or discontinuation.

If we fail to comply with laws and regulations relating to health care fraud, we could suffer penalties or be required to make significant changes to our operations, which could adversely affect our business.

We are subject to federal, state, local and foreign laws, rules, regulations, self-regulatory codes, circulars and orders relating to health care fraud, including, but not limited to, the U.S. Federal Anti-Kickback Statute, the UK Bribery Act 2010 (c.23), Brazil's Clean Company Act 2014 (Law No. 12,846) and China's National Health and Family Planning Commission ("NHFPC") circulars No. 49 and No. 50. Some of these laws, referred to as "false claims laws," prohibit the submission or causing the submission of false or fraudulent claims for reimbursement to federal, state and other health care payors and programs. Other laws, referred to as "anti-kickback laws," prohibit soliciting, offering, receiving or paying remuneration in order to induce the referral of a patient or ordering, purchasing, leasing or arranging for or recommending ordering, purchasing or leasing, of items or services that are paid for by federal, state and other health care payors and programs.

The U.S. government has expressed concerns about financial relationships between suppliers and physicians and dentists. As a result, we regularly review and revise our marketing practices as necessary to facilitate compliance. In addition, under the reporting and disclosure obligations of the U.S. Physician Payment Sunshine Act and similar foreign laws, rules, regulations, self-regulatory codes, circulars and orders, such as France's Loi Bertrand and rules issued by Denmark's Health and Medicines Authority, the general public and government officials will be provided with access to detailed information with regard to payments or other transfers of value to certain practitioners (including physicians, dentists and teaching hospitals) by applicable drug and device manufacturers subject to such reporting and disclosure obligations, which includes us. This information may lead to greater scrutiny, which may result in modifications to established practices and additional costs.

Failure to comply with health care fraud laws, rules, regulations, self-regulatory codes, circulars and orders could result in significant civil and criminal penalties and costs, including the loss of licenses and the ability to participate in federal and state health care programs, and could have a material adverse impact on our business. Also, these laws may be interpreted or applied by a prosecutorial, regulatory or judicial authority in a manner that could require us to make changes in our operations or incur substantial defense and settlement expenses. Even unsuccessful challenges by regulatory authorities or private relators could result in reputational harm and the incurring of substantial costs. In addition, many of these laws are vague or indefinite and have not been interpreted by the courts, and have been subject to frequent modification and varied interpretation by prosecutorial and regulatory authorities, increasing compliance risks.

We cannot predict whether changes in applicable laws, rules, regulations, self-regulatory codes, circulars and orders, or the interpretation thereof, or changes in our services or marketing practices in response, could adversely affect our business.

Our business is subject to extensive, complex and changing domestic and foreign laws, rules, regulations, self-regulatory codes, directives, circulars and orders which, if not complied with, subjects us to civil or criminal penalties or other liabilities.

We are subject to extensive domestic and foreign laws, rules, regulations, self-regulatory codes, circulars and orders which are administered by various international, federal and state governmental authorities, including, among others, the FDA, the Office of Foreign Assets Control of the U.S. Department of the Treasury ("OFAC"), the Bureau of Industry and Security of the U.S. Department of Commerce ("BIS"), the U.S. Federal Trade Commission, the U.S. Department of Justice, the Environmental Protection Agency ("EPA"), and other similar domestic and foreign authorities. These laws, rules, regulations, self-regulatory codes, circulars and orders include, but are not limited to, the U.S. Food, Drug and Cosmetic Act, the EU MDD (and implementing and local measures adopted thereunder), the Federal Health Information Technology for Economic and Clinical Health Act ("HITECH Act"), the Federal Health Insurance Portability and Accountability Act of 1996 ("HIPAA"), France's Data Protection Act of 1978 (rev. 2004), the U.S. Foreign Corrupt Practices Act (the "FCPA"), the U.S. Federal Anti-Kickback Statute and similar international anti-bribery and anti-corruption laws, the Physician Payments Sunshine Act, regulations concerning the supply of conflict minerals, various environmental regulations such as the Federal Water Pollution Control Act (the "Clean Water Act"), the Patient Protection and Affordable Care Act, as amended by the Health Care and Education Reconciliation Act (the "Health Care Reform Law"), and regulations relating to trade, import and export controls and economic sanctions. Such laws, rules, regulations, self-regulatory codes, circulars and orders are complex and are subject to change.

The FCPA generally prohibits companies and their affiliates from making improper payment to non-U.S. officials for the purpose of obtaining or retaining business, and also includes certain books and records and internal accounting controls requirements. Our internal policies, procedures and Code of Ethics and Business Conduct mandate compliance with these anti-corruption laws. However, we operate in some countries known to experience corruption. Despite our training and compliance programs, we cannot provide assurance that our internal policies and procedures will always protect us from violation of such anti-corruption laws committed by our employees or affiliated entities or their respective officers, directors, employees and agents. Failure to comply with the FCPA and other laws governing the conduct of business with government entities (including local laws), will subject us to criminal and civil penalties and other remedial measures, which could have a material adverse impact on our business, financial condition, results of operations and liquidity. Any ongoing investigation of any potential violations of the FCPA or other anti-corruption laws by the U.S. or foreign authorities could harm our reputation and have an adverse impact on our business, financial condition and results of operations.

On December 31, 2020, we acquired Byte, a leading provider in the direct-to-consumer, doctor-directed aligner market. Byte's business in the United States is subject to various state laws, rules and policies which govern the practice of dentistry within such state. Byte contracts with an expansive nationwide network of independent licensed dentists and orthodontists for the provision of clinical services, which includes the oversight and control of each customer's clinical treatment; however, there can be no assurance that such business model will not be challenged as the corporate practice of dentistry by state governmental authorities, trade associations, or others. Additionally, future legislative or regulatory changes within such states may have a negative impact on Byte's business model

Compliance with the numerous applicable existing and new laws, rules, regulations, self-regulatory codes, circulars and orders could require us to incur substantial regulatory compliance costs. There can be no assurance that governmental authorities will not raise compliance concerns or perform audits to confirm compliance with such laws, rules, regulations, self-regulatory codes, circulars and orders. For example, most of our products are classified as medical devices or pharmaceuticals, which are subject to extensive regulations promulgated by the U.S. federal government, state governments and comparable regulatory agencies in other countries, including the requirement to obtain licenses for the manufacture or distribution of such products. Failure to comply with applicable laws, rules, regulations, self-regulatory codes, circulars or orders could result in a range of governmental enforcement actions, including fines or penalties, injunctions and/or criminal or other civil proceedings. Any such actions could result in higher than anticipated costs or lower than anticipated revenue and could have a material adverse effect on our reputation, business, financial condition and results of operations.

# RISKS RELATED TO OWNERSHIP OF OUR COMMON STOCK

# The market price for our common stock may continue to be volatile as a result of a number of factors, including quarterly operating results.

We experience significant fluctuations in quarterly sales and earnings due to several factors, some of which are substantially outside of our control, including but not limited to:

- · general economic conditions, as well as those specific to the healthcare industry and related industries;
- · changes in income tax laws and incentives that could create adverse tax consequences;
- · the execution of restructuring plans;
- · the complexity of our organization;
- our ability to supply products to meet customer demand;
- the timing of new product introductions by us and our competitors;
- the timing of industry trade shows;
- · changes in customer inventory levels:
- · developments in government or third party payor reimbursement policies;
- · changes in customer preferences and product mix;
- fluctuations in manufacturing costs;
- · competitors' sales promotions; and
- · fluctuations in currency exchange rates.

As a result, we may fail to meet the expectations of investors and securities analysts, which could cause our stock price to decline.

# Certain provisions in our governing documents, and of Delaware law, may make it more difficult for a third party to acquire us.

Certain provisions of our Certificate of Incorporation and By-laws and of Delaware law could have the effect of making it difficult for a third party to acquire a controlling interest in us. Such provisions include, among others, a provision allowing the Board of Directors to issue preferred stock having rights senior to those of the common stock and certain requirements which make it difficult for stockholders to amend our By-laws and prevent them from calling special meetings of stockholders. Delaware law imposes some restrictions on mergers and other business combinations between us and any "interested stockholder" with beneficial ownership of 15% or more of our outstanding common stock.

#### GENERAL RISKS

# Our business may be adversely affected by changes in global economic conditions, including inflation, rising interest rates, and supply chain shortages.

Our business, operating results, financial condition and liquidity may be adversely affected by changes in global economic conditions including inflation, supply chain disruptions, credit market conditions, levels of consumer and business confidence, and other factors that are generally beyond our control. The current global supply chain and labor market challenges and inflationary pressures have negatively affected, and we expect will continue to negatively affect, our results of operations. Specifically, the Company continues to experience higher prices and supply chain disruptions for certain of our raw materials, particularly for electronic components, as well as wage inflation for direct labor. As it pertains to demand for our products, certain dental specialty products and dental equipment and related products that support discretionary dental procedures, especially elective procedures in implants and aligners, may also be susceptible to unfavorable changes in economic conditions. Decreases in consumer discretionary spending could negatively affect our business and result in a decline in sales and financial performance.

Additionally, interest rate increases have created financial market volatility which could further negatively impact financial markets, lead to an economic downturn or recession, and tighten availability of, and increase the costs of capital for the Company. These and any other unfavorable economic conditions could increase our funding costs, limit our access to the capital markets or result in a decision by lenders not to extend credit to us. Tightening of credit in financial markets has also adversely impacted our customers' and suppliers' ability to obtain financing for significant purchases and operations with acceptable terms and could result in additional or worsening impacts in the future, including a decrease in or cancellation of orders for our products and services, inability of our customers to make payments, and increased risk of supplier financial distress.

The Company has sought to offset the elevated costs resulting from raw material cost inflation with annual price increases but has been only partially successful. Should the higher inflationary environment continue, we may not be able to increase the prices of our offerings sufficiently to keep up with the rate of inflation. Any of the above factors could individually or in combination have a material adverse effect on our operating results, financial condition and liquidity.

# Talent gaps and failure to manage and retain top talent may impact our ability to manage our operations, execute strategic initiatives and grow the business.

Our success is dependent on our ability to successfully manage our human capital through talent acquisition, engagement, development, and retention. To achieve our strategic initiatives, we need to attract, manage, and retain employees with the right skills, competencies and experiences to execute our strategy and support the growth of the business. The failure to attract and retain such employees to fill key roles may adversely affect our business performance, competitive position and future prospects. We also must retain a pipeline of team members to provide for continuity of succession for senior executive positions. To attract and retain qualified employees, we must offer competitive compensation and benefits and effectively manage employee performance and development. Leadership transitions or other senior management changes may adversely affect our ability to attract and retain talent. Our inability to attract and retain talent may negatively impact business continuity, new product launches, and innovation initiatives. Further, such organizational challenges may make it difficult to maintain our culture, resulting in employees not adhering to the desired values of the organization.

## We face the inherent risk of legal actions, including litigation, product liability claims, and other regulatory or compliance matters.

We face the inherent risk of legal actions or claims, including purported securities class actions, investigations by governmental agencies, product liability claims, product recall actions, antitrust suits, customs proceedings, tax actions, commercial or contractual claims, employee benefit or discrimination lawsuits, actions based in environmental laws, and other matters. These actions or claims, regardless of their factual bases, might result in substantial costs, restrictions, or otherwise materially injure our business by harming our reputation or distracting our officers, management, and employees. The penalties imposed as a result of legal actions or claims might include fines, civil penalties, criminal penalties, injunctions, recalls, and other sanctions that may materially harm our business by reducing our ability to sell or promote our products or reducing our profits. We have insurance policies, including directors' and officers' insurance and product liability insurance, overing these risks in amounts that are considered adequate; however, we cannot provide assurance that the maintained coverage is sufficient to cover future claims or that the coverage will be available in adequate amounts or at a reasonable cost. Also, other types of claims asserted against us may not be covered by insurance. A successful claim brought against us in excess of available insurance, or another type of claim which is uninsured or that results in significant adverse publicity against us, could harm our business and our overall cash flows.

Additionally, we include warranties on select products against defects in materials and workmanship, which are generally for a period of one year from the date of shipment or installation plus any extended warranty period purchased by the customer. The future costs associated with providing product warranties could be material. Successful product warranty claims brought against us could reduce our profits and/or impair our financial condition and damage our reputation.

## Climate change and related natural disasters could negatively impact our business and financial results.

We have sales or operations in more than 150 countries and our suppliers' manufacturing facilities are in multiple locations around the world. While we seek to mitigate our risks associated with climate events, we recognize that there are inherent climate-related risks regardless of where we conduct our businesses. Global climate change is expected to result in certain types of natural disasters occurring more frequently or with more intense effects. Any natural disaster, power outages or other climate events in such a location or the increased frequency of extreme weather could disrupt the production and distribution of our products in these locations. Current or future insurance arrangements may not provide protection for costs that may arise from such events, particularly if such events are catastrophic in nature or occur in combination. Accordingly, a natural disaster has the potential to disrupt our and our customers' businesses and may cause us to experience work stoppages, project delays, financial losses and additional costs to resume operations, including increased insurance costs or loss of cover, legal liability and reputational losses. Increasing natural disasters in connection with climate change could also impact our third-party vendors, service providers or other stakeholders, including disruptions in supply chains, information technology or other necessary services for our Company.

Expectations relating to environmental, social and governance considerations may expose us to potential liabilities, increased costs, reputational harm, and other adverse effects on our business.

Many governments, regulators, investors, employees, customers and other stakeholders are increasingly focused on environmental, social and governance considerations ("ESG") relating to businesses, including climate change and greenhouse gas emissions, human and civil rights, and diversity, equity and inclusion. The increased emphasis on ESG matters has resulted in, and may continue to result in, the adoption of laws and regulations, including additional reporting requirements, leading to increased compliance costs, as well as increased scrutiny regarding our ESG activities and disclosures, which may lead to increased litigation risks. We make statements about our ESG goals and initiatives through our Sustainability Report, our other non-financial reports, information provided on our website, press statements and other communications. Many of the statements in those voluntary disclosures are based on hypothetical expectations, assumptions, and predictions that may or may not be representative of current or actual risks or events or forecasts of expected risks or events, including the costs associated therewith. Such expectations, assumptions, and predictions are uncertain and may be prone to error or subject to misinterpretation given the long timelines involved and the lack of an established single approach to identifying, measuring and reporting on many ESG matters. Responding to these ESG considerations and implementation of these goals and initiatives involves risks and uncertainties, may require investments, and depends in part on third-party performance or data that is outside our control which we have not independently verified or which cannot be independently verified. Our selected disclosure framework may need to be changed from time to time due to evolving standards and practices, which may result in a lack of consistent or meaningful comparative data from period. In addition, our interpretation of reporting frameworks or standards may change over time, any of which could result in significant revision

Companies across all industries are facing increasing and evolving scrutiny relating to their ESG policies, initiatives and disclosures from governments, regulators, investors, consumers, employees and other stakeholders. Increased and varied focus and activism related to ESG may hinder our ability to attract or retain employees and access to capital, as investors may reconsider their capital investment because of their assessment of our ESG practices. In addition, some stakeholders may disagree with our goals and initiatives. Any failure, or perceived failure, by us to achieve our goals, further our initiatives, adhere to our public statements, comply with federal, state or international ESG laws and regulations, or meet evolving and varied stakeholder expectations and standards could result in legal and regulatory proceedings against us and materially adversely affect our business, reputation, results of operations, financial condition and stock price.

Federal, state, and local governments are beginning to respond to climate change issues. This increased focus on sustainability may result in new legislation or regulations and customer requirements that could negatively affect us. Environmental laws, for example, particularly with respect to climate change and the emission of greenhouse gases, are also becoming more stringent throughout the world. We may incur additional costs or be required to make changes to our operations to comply with any new regulations or customer requirements. Legislation or regulations that potentially impose restrictions, caps, taxes, or other controls on emissions of greenhouse gases such as carbon dioxide, could adversely affect our operations and financial results. Recently, the European Parliament's Corporate Sustainability Reporting Directive ("CSRD") came into effect, which requires impacted companies, including multi-national companies with an EU presence, to make extensive sustainability and climate-related disclosure. The state of California has also enacted a series of laws, which will require (i) disclosure of Scope 1, Scope 2 and Scope 3 GHG emissions by public and private companies with total annual revenues in excess of \$1 billion and that do business in California, (ii) disclosure of climate-related financial risks by public and private companies with total annual revenues in excess of \$500 million and that do business in California, and (iii) certain disclosures by businesses that market, sell and, in some cases, buy and use, voluntary carbon offsets, or that make certain environmental marketing claims in California. Additionally, climate-related disclosure rules have been proposed by the SEC, and, if adopted, would require the Company to make new climate-related disclosures, including certain climate-related metrics and greenhouse gas emissions data, information about climate-related targets and goals, transition plans, if any, and comply with attestation requirements. The EU, California and (if adopted) SEC rules wi

#### Item 1B. Unresolved Staff Comments

None

## Item 1C. Cybersecurity

## Risk Management and Strategy

The Company maintains a comprehensive process for assessing, identifying, and managing material risks from cybersecurity threats. These include risks relating to disruption of business operations or financial reporting systems, intellectual property theft, exposure to fraud or extortion, harm to employees or customers, violation of privacy laws or other regulatory and compliance lapses, reputational risk, and inability to consistently deliver digital business solutions. For more information on the Company's risks related to cybersecurity, refer to "Risk Factors" in Item 1A of this Annual Report on Form 10-K.

Identifying and assessing cybersecurity risk is fully integrated into our overall risk management systems and processes. The Company has established a cybersecurity and information security program that includes risk assessment and mitigation through a threat intelligence-driven approach, application controls, and enhanced security with ransomware defense. We leverage the standards set by the National Institute of Standards and Technology ("NIST") Cybersecurity Framework as well as industry best practices to measure our security posture and manage risk. Our security program under this framework utilizes policies, software, training programs and hardware solutions to protect and monitor our environment, including multi-factor authentication on all critical systems, firewalls, intrusion detection and prevention systems, vulnerability and penetration testing and identity management systems.

Our Chief Information Security Officer ("CISO"), who reports directly to the Chief Financial Officer, oversees the Company's approach to managing cybersecurity and digital risk. Our CISO also regularly engages with cross-functional teams at the Company and partners with our dedicated technology risk management and privacy teams, and collaborates with our internal audit department to review information technology-related internal controls as part of the overall internal controls process. Our information security strategic plan includes the development of a single detection and response team across both the corporate and product information and technology environments.

We periodically conduct risk assessments to identify threats and vulnerabilities, and then determine the likelihood and impact for each risk using a qualitative risk assessment methodology. We identify risks from various sources, including vulnerability scans, penetration tests, vendors risk assessments, product and services audits, internal compliance assessments and threat-hunting operations. We monitor our infrastructure and applications to identify evolving cyber threats, scan for vulnerabilities and mitigate risks.

With oversight from our Board of Directors, the Company has formally adopted and annually updates a Security Incident Response Plan which coordinates the activities we take to prepare for, detect, respond to and recover from cybersecurity incidents. These include processes to triage, assess severity of, escalate, contain, investigate, and remediate the incident, as well as to comply with potentially applicable legal obligations and mitigate brand and reputational damage. Our incident response plan establishes a framework for measuring the severity of security incidents and provides for a post-market response program including protocols for coordination and communication between security response teams, designated leaders within the Company, internal and outside legal counsel, and the Audit and Finance Committee in responding to any such incidents.

Our cybersecurity and information security program also includes review and assessment by external, independent third-parties, with whom we periodically consult on threat assessments and security enhancements, and incident response preparedness. We share threat intelligence and collaborate with organizations across different industries to share best practices, fight cybercrime, enhance privacy, discuss new technologies, better understand the evolving regulatory environment, and advance capabilities in these areas. Additionally, the Company has a third-party risk management program that assesses risks from vendors and suppliers. In response to these assessments, we have developed contingency plans for business continuity if our vendors are subject to a cyberattack that impacts our use of their systems.

Our Information Security team conducts annual information security awareness training for employees involved in our systems and processes that handle customer data and audits of our systems and enhanced training for specialized personnel. We also conduct cyber awareness training and simulate responses to cybersecurity incidents, and use the findings to improve our practices, procedures, and technologies. In 2024, as part of upcoming enhancements to security preparedness, members of senior management are scheduled to participate in tabletop exercises led by third-party experts on cyber incident response best practices to apply their learnings to the Company's business continuity management program. The Company provides security awareness education and training for all employees and consultants, conducts monthly internal "phishing" testing and mandatory training for "clickers," and publishes periodic cybersecurity newsletters to highlight any emerging or urgent security threats.

Our business strategy, results of operations and financial condition have not been materially affected by risks from cybersecurity threats, including the impact of previous cybersecurity incidents, but we cannot provide assurance that they will not be materially affected in the future by such risks and any future material incidents. In the last three years, we have not experienced any material information security breach incidents. The Company maintains cybersecurity insurance, and as part of management oversight we regularly review our policy and levels of coverage based on current risks.

#### Governance

#### Management's Role Managing Risk

The cybersecurity risk management processes described above are managed by our CISO who reports directly to our Chief Financial Officer. Our CISO has over 25 years of experience in matters of cybersecurity and information systems including senior roles at other global publicly traded companies in various industries. Our CISO is a member of multiple professional organizations, and holds professional certifications from leading information, compliance, and privacy organizations. His in-depth knowledge and experience are instrumental in developing and executing our cybersecurity strategies. Our CISO oversees our governance programs, tests our compliance with standards, remediates known risks, and leads our employee training program.

At the management level, our IT security team regularly monitors alerts and meets to discuss threat levels, trends and remediation, and the CISO is also continually informed about any developments in cybersecurity, including potential threats and industry techniques for risk management to address those threats. The role of the CISO includes implementation and oversight of effective processes to monitor our information systems, including the deployment of advanced security measures and regular system audits to identify potential vulnerabilities. The CISO regularly reports to senior management on our cybersecurity risks and actions taken to mitigate that risk.

#### Board of Directors Oversight

Our Board of Directors is committed to mitigating data privacy and cybersecurity risks and recognizes the importance of these issues as part of our risk management framework. The Audit and Finance Committee is charged with oversight of data privacy and cybersecurity risks. Our CISO provides updates to either the Audit and Finance Committee or to the full Board of Directors on a quarterly basis on our cybersecurity risks and actions taken to mitigate that risk. These briefings encompass a broad range of topics, including:

- current cybersecurity landscape and emerging threats;
- · the status of ongoing cybersecurity initiatives and strategies;
- · compliance with regulatory requirements and industry standards; and
- · updates on the Company's performance preparing for, preventing, detecting, responding to and recovering from cyber incidents.

The CISO also promptly informs and updates the Board about any information security incidents that may pose significant risk to the Company. Our guidelines require that any significant cybersecurity matters including strategic risk management decisions are escalated to the Board of Directors to ensure that they have comprehensive oversight. The Audit and Finance Committee conducts an annual review of the company's cybersecurity posture and the effectiveness of its risk management strategies. As part of this review, the Company's cybersecurity program is periodically evaluated by external experts, and the results of those reviews are reported to the Board. This review helps in identifying areas for improvement and ensuring the alignment of cybersecurity efforts with the overall risk management framework.

#### Item 2. Properties

The following is a listing of Dentsply Sirona's principal manufacturing and distribution locations:

Location	Location Function					
United States:						
Milford, Delaware (2)	Manufacture of dental consumable products	Owned				
Sarasota, Florida (2) (3)	Manufacture of orthodontic accessory products and dental consumable products	Owned				
Waltham, Massachusetts (3)	Manufacture and distribution of dental implant products	Leased				
Long Island City, New York (1)	Manufacture of dental equipment products	Leased				
Lancaster, Pennsylvania (5)	Distribution of dental consumable and dental equipment products	Leased				
York, Pennsylvania (1)	Distribution of dental equipment products	Owned				
Johnson City, Tennessee (2)	Manufacture and distribution of endodontic instruments and materials	Leased				
Foreign:						
Pirassununga, Brazil (2)	Manufacture and distribution of artificial teeth	Owned				
Bensheim, Germany (1)	Manufacture and distribution of dental equipment	Owned				
Hanau, Germany (2) (3)	Manufacture and distribution of precious metal dental alloys, dental ceramics and dental implant products	Owned				
Konstanz, Germany (2)	Manufacture and distribution of dental consumable products	Owned				
Munich, Germany (2)	Manufacture and distribution of endodontic instruments and materials	Owned				
Bar Lev Industrial Park, Israel (3)	Manufacture and distribution of dental implant products	Owned/Leased				
Badia Polesine, Italy (2)	Manufacture and distribution of dental consumable products	Owned/Leased				
Venlo, Netherlands (5)	Distribution of dental consumable products	Leased				
Mölndal, Sweden (3) (4)	Manufacture and distribution of dental implant products and healthcare consumable products	Owned				
Ballaigues, Switzerland (2)	Manufacture and distribution of endodontic instruments, plastic components and packaging material	Owned				
Ankara, Turkey (4)	Manufacture and distribution of healthcare consumable products	Owned				
Mexicali, Mexico (3)	Manufacture of orthodontic products	Leased				
San Jose Province, Costa Rica (3)	Manufacture of orthodontic products	Leased				

Leased

- (1) These properties are included in the Connected Technology Solutions segment.
- (2) These properties are included in the Essential Dental Solutions segment.
- (3) These properties are included in the Orthodontic and Implant Solutions segment.
- (4) These properties are included in the Wellspect Healthcare segment.
- (5) These properties are distribution warehouses not managed by named segments.

In addition, the Company maintain sales and distribution offices at certain of our foreign and domestic manufacturing facilities, as well as at various other U.S. and international locations. Most of these sites around the world that are used exclusively for sales and distribution are leased. We conduct research and development across various locations around the world including at our Innovation Center located in Charlotte, North Carolina. We also lease our worldwide headquarters located in Charlotte, North Carolina. We believe that our properties and facilities are well maintained and are generally suitable and adequate for the purposes for which they are used.

#### Item 3. Legal Proceedings

The Company is, from time to time, subject to a variety of litigation and similar proceedings incidental to our business. These legal matters primarily involve claims for damages arising out of the use of our products and services and claims relating to intellectual property matters including patent infringement, employment matters, tax matters, commercial disputes, competition and sales and trading practices, personal injury and insurance coverage. We may also become subject to lawsuits as a result of past or future acquisitions or as a result of liabilities retained from, or representations, warranties or indemnities provided in connection with, divested businesses. Some of these lawsuits may include claims for punitive and consequential, as well as compensatory damages. Based upon our experience, current information and applicable law, we do not believe that these proceedings and claims will have a material adverse effect on our consolidated results of operations, financial position or liquidity. However, in the event of unexpected further developments, it is possible that the ultimate resolution of these matters, or other similar matters, if unfavorable, may be materially adverse to our business, financial condition, results of operations or liquidity. For additional details, see Part II, Item 8, Note 21, Commitments and Contingencies, in the Notes to Consolidated Financial Statements of this Form 10-K, which is incorporated by reference.

#### Item 4. Mine Safety Disclosures

Not Applicable.

#### PART II

#### Item 5. Market for Registrant's Common Equity, Related Stockholder Matters and Issuer Purchases of Equity Securities

The Company's common stock is traded on the Nasdaq National Market under the symbol "XRAY." Approximately 97,108 holders of our common stock are in "street name" or beneficial holders, whose shares are held of record by banks, brokers and other financial institutions. In addition, we estimate, based on information supplied by our transfer agent, that there are 208 holders of record of our common stock.

#### Stock Repurchase Program

On November 7, 2023, the Board of Directors approved an increase to the authorized share repurchase program of \$1.0 billion. At December 31, 2023, the Company had authorization to repurchase \$1.44 billion in shares of common stock remaining under this program. Share repurchases may be made through open market purchases, Rule 10b5-1 plans, accelerated share repurchase transactions and other structured share repurchases, privately negotiated transactions or other transactions in such amounts and at such times as we consider appropriate based upon prevailing market and business conditions and other factors.

During the three months ended December 31, 2023, the Company had the following activity with respect to the share repurchase program:

(in millions, except per share amounts)	Total Number of Shares	Average Price Paid Per	Total Cost of	Dollar Value of Shares that May be Purchased Under the Stock
Period	Purchased	Share	Shares Purchased	Repurchase Program
October 1, 2023 to October 31, 2023	_	\$ _	s —	\$ 590
November 1, 2023 to November 30, 2023	3.1	29.91	93	1,497
December 1, 2023 to December 31, 2023	1.8	32.15	57	1,440
	4.9	\$ 30.73	\$ 150	

For the year ended December 31, 2023, we repurchased approximately 8.8 million shares at a cost of \$300 million for an average price of \$34.20.

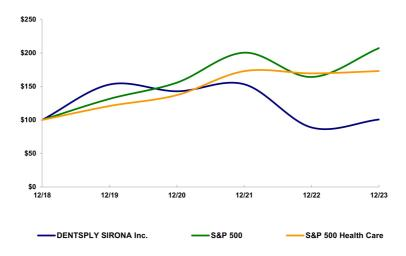
#### Performance Graph

The information contained in the Performance Graph section shall not be deemed to be filed as part of this Annual Report and does not constitute soliciting material and should not be deemed filed or incorporated by reference into any other filing of the Company under the Securities Act of 1933, as amended, or the Exchange Act, except to the extent we specifically incorporate the graph by reference.

The graph below compares DENTSPLY SIRONA Inc.'s cumulative 5-year total shareholder return on common stock with the cumulative total returns of the S&P 500 Index and the S&P Health Care index. The graph tracks the performance of a \$100 investment in DENTSPLY SIRONA's Inc.'s common stock and in each index (with the reinvestment of all dividends) from December 31, 2018 to December 31, 2023. The S&P 500 Index and the S&P Health Care Index are included for comparative purposes only. They do not necessarily reflect management's opinion that such indices are an appropriate measure of the relative performance of the stock involved, and they are not intended to forecast or be indicative of possible future performance of the Company's common stock.

#### **COMPARISON OF 5 YEAR CUMULATIVE TOTAL RETURN\***

Among DENTSPLY SIRONA Inc., the S&P 500 Index and the S&P 500 Health Care Index



<sup>\$100</sup> invested on 12/31/18 in stock or index, including reinvestment of dividends Fiscal year ending December 31.

	12/18	12/19	12/20	12/21	12/22	12/23
DENTSPLY SIRONA Inc.	100.00	152.87	142.74	153.19	88.67	100.63
S&P 500	100.00	131.49	155.68	200.37	164.08	207.21
S&P Health Care	100.00	120.82	137.07	172.89	169.51	172.99

#### Item 7. Management's Discussion and Analysis of Financial Condition and Results of Operations

#### MANAGEMENT'S DISCUSSION AND ANALYSIS OF FINANCIAL CONDITION AND RESULTS OF OPERATIONS

#### OVERVIEW

The following Management's Discussion and Analysis of Financial Conditions and Results of Operations ("MD&A") is intended to help the reader understand the Company's operations and business environment. MD&A is provided as a supplement to, and should be read in conjunction with, the Consolidated Financial Statements and Notes to Consolidated Financial Statements contained in Item 8 of this Form 10-K. The following discussion includes forward-looking statements that involve certain risks and uncertainties. See Part I, Item 1, "Business - Forward-Looking Statements and Associated Risks" in the beginning of this Form 10-K. The MD&A includes the following sections:

- Business a general description of Dentsply Sirona's business and how performance is measured;
- Results of Operations an analysis of the Company's consolidated results of operations for the years ended December 31, 2023 and 2022;
- · Critical Accounting Policies and Estimates a discussion of accounting policies that require critical judgments and estimates; and
- · Liquidity and Capital Resources an analysis of cash flows; debt and other obligations; off-balance sheet arrangements; and aggregate contractual obligations.

#### 2023 Operational Highlights

For the year ended December 31, 2023,

- Net sales increased 1.1% compared to the prior year. On an organic basis (a Non-GAAP measure as defined under the heading "Key Performance Measurements" below) net sales increased 2.2% for the year ended December 31, 2023 compared to the prior year. Net sales were negatively impacted by approximately 1.1% due to the strengthening of the U.S. dollar over the prior year period.
- Net loss was \$132 million as compared to net loss of \$950 million for the prior year primarily due to lower goodwill and intangible asset impairment charges of \$307 million compared to \$1,287 million in the prior year. Diluted loss per share was \$0.62 per share compared to diluted loss per share of \$4.41 in the prior year.
- Cash from operations was \$377 million, as compared to \$517 million in the prior year.

#### **Company Profile**

DENTSPLY SIRONA Inc. ("Dentsply Sirona" or the "Company"), is the world's largest manufacturer of professional dental products and technologies, with a 137-year history of innovation and service to the dental industry and patients worldwide. Dentsply Sirona develops, manufactures, and markets a comprehensive solutions offering including dental equipment and dental consumable products under a strong portfolio of world class brands. The Company also manufactures and markets certain healthcare consumable products for continence care. Dentsply Sirona's products provide innovative, high-quality and effective solutions to advance patient care and deliver better, safer and faster dentistry. Dentsply Sirona's worldwide headquarters is located in Charlotte, North Carolina. The Company's shares of common stock are listed in the United States on Nasdaq under the symbol XRAY.

#### BUSINESS

Effective April 1, 2023, the Company realigned its reporting structure due to certain organizational changes. As a result, the Company's reportable segments changed from Technology & Equipment and Consumables to (i) Connected Technology Solutions, (ii) Essential Dental Solutions, (iii) Orthodontic and Implant Solutions, and (iv) Wellspect Healthcare. All comparative segment information and disaggregated revenue information has been recast to reflect the Company's new segment structure and current period presentation.

#### Segment Descriptions

A description of the products and services provided within each of the Company's four reportable segments is provided below.

#### **Connected Technology Solutions**

This segment includes the design, manufacture, and sales of the Company's dental technology and equipment products. These products include the Equipment & Instruments and CAD/CAM product categories.

#### **Essential Dental Solutions**

This segment includes the development, manufacture, and sales of the Company's value-added endodontic, restorative, and preventive consumable products and small equipment used in dental offices for the treatment of patients. Offerings in this segment also include specialized treatment products including products used in the creation of dental appliances.

#### **Orthodontic and Implant Solutions**

This segment includes the design, manufacture, and sales of the Company's various digital implant systems and innovative dental implant products, digital dentures and dental professional directed aligner solutions. Offerings in this segment also include application of our digital services and technology, including those provided by DS Core, our cloud-based platform.

#### Wellspect Healthcare

This segment includes the design, manufacture, and sales of the Company's innovative continence care solutions for both urinary and bowel management. This category consists mainly of urology catheters and other healthcare-related consumable products.

#### The impact of global economic conditions

Markets in several regions, particularly Europe, continue to experience varying degrees of recessionary pressures and face concerns about the systemic impacts of adverse economic conditions and geopolitical issues. Changes in economic conditions, supply chain constraints, higher energy costs, labor shortages, the conflict in Ukraine, and geopolitical tensions in the Middle East, have all contributed to a period of higher inflation across the industry and the regions in which the Company operates. As a result, the Company has experienced higher prices for certain raw materials, particularly for electronic components which have in some cases required incremental procurement costs such as brokers' fees during the year, and consequently a negative impact on margins. Although these trends improved in most regions in the second half of 2023, we expect a continuation of inflationary pressure on the cost of both raw materials and wages into 2024, the effect of which will depend on the Company's ability to successfully mitigate and offset the related impacts.

The deterioration in macroeconomic conditions has also negatively impacted demand for the Company's products and may continue to do so in the future. Specifically, higher interest rates have put pressure on the ability and willingness of our customers to obtain financing for equipment purchases, which affects volumes for these products. The impact of macroeconomic declines and high interest rates has been particularly apparent in Germany, which accounts for 11% of the Company's sales. Germany was in a recession for most of 2023, largely due to persistent high inflation and falling household spending. In Germany and in other markets, pressures on discretionary consumer spending have depressed demand for elective dental procedures including sales of implants products. Additionally, these trends lead to additional competitive pressure for lower-priced options for investments in new equipment by dental practices. The Company believes the challenging conditions in Germany are likely to persist into 2024, which may further impact the Company's sales of products in this market.

In anticipation of a continued inflationary trend and potentially deteriorating macroeconomic environment, the Company has attempted to mitigate these pressures through the following actions, among others:

- · Driving strategic procurement initiatives to leverage alternative sources of raw materials and transportation;
- Implementing cost-containment measures, as well as intensifying continuous improvement and restructuring programs in our manufacturing and distribution facilities and other areas of our business:
- · Optimizing our customer management and implementing strategic investments in our commercial sales organization in key markets, particularly the United States; and

· Refining our focus on developing a winning portfolio with global scale to maximize market share in a competitive pricing environment.

As explained further in the Results of Operations section below, the Company has partially offset elevated costs in certain areas of the business with price increases during the year. Should the higher inflationary environment continue, the Company may be unable to raise the prices of our products and services sufficiently or may engage in other cost cutting measures to keep up with the rate of inflation which could have a material adverse effect on our results of operations and financial condition.

#### The impact of the Israel-Hamas war

The terrorist attacks by Hamas militants crossing the border from Gaza to Israel in October 2023 and the subsequent military response by the Israeli government resulted in significant unrest and uncertainty within that region, including the possibility that escalating violence and involvement of other terrorist groups from neighboring countries may further impact our employees and operations.

The Company's operations in Israel consist of two manufacturing facilities for implants products, with one site in northern Israel and one in southern Israel, which employ approximately 300 associates. These facilities remain open and continue to operate. We may, however, determine to discontinue production for the safety of our employees, or we could face future production slowdowns or interruptions at either location due to the impacts of the war including personnel absences as a number of our employees have been called to active military duty, or due to other resource constraints such as the inability to source materials for production.

For the year ended December 31, 2023, net sales of products produced at these sites comprise approximately 3% of our consolidated net sales and 13% of the net sales attributed to our Orthodontic and Implant Solutions segment. Net assets within Israel total \$197 million as of December 31, 2023, consisting primarily of acquired technology, cash, inventory, and property, plant and equipment associated with our operations in country. While the conflict did not have a material impact on results for the year ended December 31, 2023, the Company continues to monitor developments and prepare contingency plans to limit the potential disruption to our operations for the fiscal year 2024.

Additionally, the Company sells products from across our portfolio to distributors of dental products and direct to dental practices within Israel and its neighboring countries which may face reduced patient traffic and demand for our products in the near term. Net sales for products sold to our customers in Israel comprise less than 1% of our consolidated net sales for the year ended December 31, 2023.

While Israel does not constitute a material portion of our business, a significant escalation or expansion of the conflict's current scope and economic disruption could result in loss of sales and market position, disrupt our supply chain, broaden inflationary costs including energy prices, and have a material adverse effect on our results of operations, including impairment of the net assets in Israel or the goodwill associated our Implants & Prosthetics reporting unit.

#### The impact of the war in Ukraine

In February 2022, because of the invasion of Ukraine by Russia, economic sanctions were imposed by the United States, the European Union, and certain other countries on Russian financial institutions and businesses. Due to the medical nature of our products, the current sanctions have not materially restricted the Company's ability to continue selling many of our products to customers located in Russia. The Company also sources certain raw materials and components from Russia and Ukraine, and has taken actions to minimize any adverse impacts from disrupted supply chains related to these items. The Company's operations in Ukraine consist primarily of R&D activities, which continue uninterrupted from other locations to focus on the safety of employees. Overall, the Company's operations in Russia and Ukraine have not been materially impacted by the conflict, and consequently, the Company has not recorded any allowance for doubtful accounts, inventory reserves, or asset impairments through the year ended December 31, 2023 as a result of the conflict.

For the year ended December 31, 2023, net sales in Russia and Ukraine were approximately 2% of our consolidated net sales, and net assets in these countries were \$78 million. These net assets include \$42 million of cash and cash equivalents held within Russia as of December 31, 2023. Due to currency control measures imposed by the Russian government which include restrictions on the ability of companies to repatriate or otherwise remit cash from their Russian-based operations to locations outside of Russia, we may be limited in our ability to transfer this cash balance out of Russia without incurring substantial costs, if at all.

While neither Russia nor Ukraine constitutes a material portion of our business, a significant escalation or expansion of economic disruption or the conflict's current scope could result in a loss of sales, disrupt our supply chain, broaden inflationary costs, and have a material adverse effect on our results of operations.

For additional discussion of associated risks, refer to Part I, Item 1A, "Risk Factors" - Risks Related to Our International Operations.

#### **Business Drivers**

The primary drivers of organic sales (as defined below) include macroeconomic factors, global dental industry demand, innovation and new product launches by the Company, as well as continued investments in sales and marketing resources to drive demand creation, including clinical education. Management believes that the Company's ability to execute its strategies should allow it to grow faster than the underlying dental industry over time. On a short-term basis, sudden changes in the macroeconomic environment, supply chain challenges, or changes in distributor inventory levels can and have impacted the Company's sales. Demand can also fluctuate based on the timing of dental trade shows where promotions are offered, major new product introductions, and variability in dental patient traffic, which can be exacerbated by seasonal or severe weather patterns, or other demographic disruptions such as global pandemics.

The Company has a focus on maximizing operational excellence on a global basis. The Company has expanded the use of technology as well as process improvement initiatives to enhance global efficiency. In addition, management continues to evaluate the worldwide consolidation and simplification of operations and functions to further reduce costs. While the Company continues consolidation initiatives which can have an adverse impact on reported results in the short term, the Company expects that the continued benefits from these global efficiency efforts will optimize its cost structure. Meanwhile, the Company intends to continue pursuing opportunities to expand the Company's product and solutions offerings, technologies, and sales and service infrastructure through partnerships. Although the professional dental market has experienced consolidation, it remains fragmented. Management believes there will continue to be opportunities to participate as a consolidator in the industry for the foreseeable future.

The Company's business is subject to quarterly fluctuations in net sales and operating income. Annual price increases, promotional activities, as well as changes in inventory levels at distributors contribute to this fluctuation. Distributor inventory levels tend to increase in the period leading up to a price increase and decline in the period following the implementation of a price increase, although these fluctuations are mitigated by limits on purchases ahead of these increases. Changes in distributors' inventory levels have impacted the Company's consolidated net sales in the past and may continue to do so in the future. In addition, the Company may from time to time engage in new distributor relationships that could cause fluctuations in consolidated net sales and operating income. Distributor inventory levels may fluctuate and differ from the Company's projections and market demand, resulting in the Company's forecast of future results being different than expected. There can be no assurance that the Company's distributors and customers will maintain levels of inventory or patterns of build and liquidation timing in accordance with the Company's predictions or history. Any of these fluctuations could be material to the Company's consolidated financial statements. For more information about the drivers of our business and related risks, see Part I, Item 1, "Business" and Part I, Item 1A, "Risk Factors."

#### Restructuring Programs

On February 14, 2023, the Board of Directors of the Company approved a plan to restructure the Company's business to improve operational performance and drive shareholder value creation, which is expected to result in the Company incurring between \$115 to \$135 million in one-time charges and achieving approximately \$200 million in annual cost savings. For details on this plan including the nature of the non-recurring charges incurred during the year, refer to Note 18, Restructuring and Other Costs, in the Notes to Consolidated Financial Statements in Item 8 of this Form 10-K, and to the discussion under the heading "Material Trends in Capital Resources" within MD&A.

#### Impact of Foreign Currencies

Due to the Company's global footprint, movements in foreign currency exchange rates may have a material impact on its reported net sales and pre-tax income. With approximately two-thirds of the Company's net sales originating from regions outside the U.S, the Company's net sales and results of operations are negatively impacted by the strengthening, or positively impacted by the weakening, of the U.S. dollar compared to the primary currencies in which the Company operates.

While the Company employs financial instruments to hedge some of its transactional foreign exchange exposure, these activities do not insulate it completely from those exposures, particularly from the currency exposure arising from translation of non-U.S. dollar functional currency subsidiaries. During fiscal year 2023, both net sales and gross profit were adversely impacted due to the significant strengthening of the U.S. dollar against foreign currencies. The continued strength of the U.S. dollar could continue to adversely impact the Company's results.

#### RESULTS OF OPERATIONS

#### **2023 Compared to 2022**

#### Net Sales and Key Performance Measurements

The Company presents net sales comparing the current year periods to the prior year periods. In addition, the Company also presents the changes in net sales on an organic sales basis, which is a Non-GAAP measure. The Company defines "organic sales" as the reported net sales adjusted for: (1) net sales from acquired and divested businesses recorded prior to the first anniversary of the acquisition or divestiture; (2) net sales attributable to discontinued product lines in both the current and prior year periods; and (3) the impact of foreign currency changes, which is calculated by translating current period net sales using the comparable prior period's currency exchange rates.

Our measure of organic sales may differ from those used by other companies and should not be considered in isolation from, or as a substitute for, measures of financial performance prepared in accordance with U.S. GAAP. Organic sales is an important internal measure for the Company, and its senior management receives a monthly analysis of operating results that includes organic sales. The performance of the Company is measured on this metric along with other performance metrics.

The Company discloses changes in organic sales to allow investors to evaluate the performance of the Company's operations exclusive of the items listed above that may impact the comparability of results from period to period and may not be indicative of past or future performance of the normal operations of the Company. The Company believes that this supplemental information is helpful in understanding underlying net sales trends.

A reconciliation of net sales to organic sales for the year ended December 31, 2023 is as follows:

	Year Ended December 31,									
(in millions, except percentages)		2023	2022			\$ Change	% Change			
Net sales	\$	3,965	\$	3,922	\$	43	1.1 %			
Unfavorable foreign exchange impact							(1.1 %)			
Organic sales							2.2 %			

Percentages are based on actual values and may not recalculate due to rounding

The increase in organic sales was led by positive performance in the Essential Dental Solutions segment, primarily driven by price increases, and positive performance in the Orthodontic and Implant Solutions segment, primarily driven by price increases and higher volumes of orthodontic aligners. These increases were partially offset by lower volumes in the Connected Technology Solutions segment.

#### Net Sales by Segment

#### Connected Technology Solutions

A reconciliation of net sales to organic sales for the year ended December 31, 2023 is as follows:

		Year Ended December 31,										
(in millions, except percentages)		2023	2022			\$ Change	% Change					
Net sales	\$	1,169	\$	1,219	\$	(50)	(4.1 %)					
Unfavorable foreign exchange impact							(1.3 %)					
Organic sales							(2.8 %)					

Percentages are based on actual values and may not recalculate due to rounding.

The decrease in organic sales was primarily due to lower volumes of imaging and instrument products, particularly in the United States and Europe, due to the unfavorable macroeconomic environment and competitive pressure for imaging products. This trend of lower volumes for these products is expected to continue into 2024. These decreases were partially offset by sales of new CAD/CAM products. Sales of CAD/CAM products in the United States were also positively impacted by the timing of sales to distributors relative to the year ended December 31, 2022, as explained below in our discussion of net sales within the United States.

#### **Essential Dental Solutions**

A reconciliation of net sales to organic sales for the year ended December 31, 2023 is as follows:

	Year Ended December 31,										
(in millions, except percentages)		2023		2022		\$ Change	% Change				
Net sales	\$	1,468	\$	1,427	\$	41	2.8 %				
Unfavorable foreign exchange impact							(0.8 %)				
Organic sales							3.6 %				

Percentages are based on actual values and may not recalculate due to rounding.

The increase in organic sales was due to price increases across the segment and higher volumes of preventive consumable products, particularly in the United States, as well as the favorable impact of new product launches. These increases were partially offset by lower volumes of restorative and endodontic consumables products.

#### Orthodontic and Implant Solutions

A reconciliation of net sales to organic sales for the year ended December 31, 2023 is as follows:

	Year Ended December 31,										
(in millions, except percentages)	 2023		2022		\$ Change	% Change					
Net sales	\$ 1,040	\$	1,006	\$	34	3.4 %					
Unfavorable foreign exchange impact						(1.7 %)					
Organic sales						5.1 %					

Percentages are based on actual values and may not recalculate due to rounding.

The increase in organic sales was primarily driven by higher volumes of both our in-office and direct-to-consumer orthodontic aligner solutions, particularly in the United States, coupled with an increase in the volume of implants and prosthetics products in the Rest of World, particularly in China. Organic sales also benefited from price increases for orthodontic aligners during the year. These increases were partially offset by lower volumes of implants and prosthetics products in the United States and Europe.

#### Wellspect Healthcare

A reconciliation of net sales to organic sales for the year ended December 31, 2023 is as follows:

	Year Ended December 31,							
(in millions, except percentages)		2023		2022		\$ Change	% Change	
Net sales	\$	288	\$	270	\$	18	6.6 %	
Unfavorable foreign exchange impact							(0.7 %)	
Organic sales							7.3 %	

Percentages are based on actual values and may not recalculate due to rounding.

The increase in organic sales was primarily driven by higher volumes across all regions, particularly in Europe, the favorable impact of new product launches and price increases.

#### Net Sales by Region

#### United States

A reconciliation of net sales to organic sales for the year ended December 31, 2023 is as follows:

	Year Ended December 31,										
(in millions, except percentages)		2023		2022		\$ Change	% Change				
Net sales	\$	1,437	\$	1,392	\$	45	3.2 %				
Favorable foreign exchange impact							0.2 %				
Organic sales							3.0 %				

Percentages are based on actual values and may not recalculate due to rounding.

The increase in organic sales was driven primarily by price increases and higher demand for Essential Dental Solutions products and orthodontics aligners. This was partially offset by lower volumes of imaging, instruments and implants products. Organic sales were also positively affected by wholesale volumes for CAD/CAM products relative to the year ended December 31, 2022 due in part to timing of sales to distributors in prior year. The level of inventory for CAD/CAM units held by distributors at year end 2023 remained consistent with the beginning of 2023, compared to a reduction in distributor inventory levels of approximately \$60 million in 2022. Distributor inventory levels for CAD/CAM products remained low as of December 31, 2023 relative to historical averages.

#### **Europe**

A reconciliation of net sales to organic sales for the year ended December 31, 2023 is as follows:

	Year Ended December 31,								
(in millions, except percentages)	2023			2022		\$ Change	% Change		
Net sales	\$	1,550	\$	1,559	\$	(9)	(0.6 %)		
Unfavorable foreign exchange impact							(0.4 %)		
Organic sales							(0.2 %)		

Percentages are based on actual values and may not recalculate due to rounding.

The decrease in organic sales was primarily driven by lower volumes of CAD/CAM, imaging, and instruments products because of unfavorable market and macroeconomic trends, particularly in Germany, partially offset by positive performance in the Wellspect Healthcare segment, price increases and higher volumes of orthodontic aligners.

#### Rest of World

A reconciliation of net sales to organic sales for the year ended December 31, 2023 is as follows:

	 Year Ended December 31,								
(in millions, except percentages)	 2023	2022		\$ Change		% Change			
Net sales	\$ 978	\$	971	\$	7	0.7 %			
Unfavorable foreign exchange impact						(4.4 %)			
Organic sales						5.1 %			

Percentages are based on actual values and may not recalculate due to rounding.

The increase in organic sales was primarily driven by higher volumes of implant products, price increases and improved demand for Essential Dental Solutions products. Organic sales also benefited from higher volumes of certain Connected Technology Solutions products, including treatment centers and imaging. Additionally, local volume-based procurement policies in China, which were implemented in 2023 resulted in increased volumes of implants products, partially offset by price reductions.

#### Gross Profit

	rear Ended December 31,									
(in millions, except percentages)		2023		2022		\$ Change	% Change			
Gross profit	\$	2,086	\$	2,127	\$	(41)	(1.9 %)			
Gross profit as a percentage of net sales		52.6 %		54.2 %		(160) bps				

Percentages are based on actual values and may not recalculate due to rounding.

Gross profit declined due to higher manufacturing and input costs, an increase in warranty costs, and inventory obsolescence charges driven by the Company's product rationalization initiatives. Margins were also negatively affected by foreign currency translation headwinds of \$16 million.

#### **Operating Expenses**

	Year Ended December 31,								
(in millions, except percentages)		2023		2022		Change	% Change		
Selling, general, and administrative expenses	\$	1,613	\$	1,589	\$	24	1.5 %		
Research and development expenses		184		174		10	5.9 %		
Goodwill and intangible asset impairments		307		1,287		(980)	NM		
Restructuring and other costs		67		14		53	NM		
SG&A as a percentage of net sales		40.7 %		40.5 %	)	20 bps			
R&D as a percentage of net sales		4.6 %		4.4 %	)	20 bps			

Percentages are based on actual values and may not recalculate due to rounding.

NM - Not meaningful

#### SG&A Expenses

SG&A expenses as a percentage of net sales increased in part due to higher headcount costs which were primarily due to incremental investments in the Company's customer-facing roles, inflationary increases, and incentive compensation, partially offset by savings from the restructuring initiatives. Expenses were also negatively impacted by an increase in clinical education, travel, and trade event costs as more customer-related interactions have returned to in-person format. The overall increase in expenses was partially offset by a benefit from lower than expected severance costs due to a settlement, lower professional service costs, and lower advertising costs.

#### R&D Expenses

R&D expenses increased compared to the year ended December 31, 2022. The Company continues to prioritize ongoing investments in digital workflow solutions, product development initiatives, software development for improved collaboration, cloud connectivity of devices, and a clinical application suite. The Company expects to maintain a level of investment in R&D that is approximately 4% of annual net sales.

#### Goodwill and Intangible Asset Impairments

Goodwill and intangible asset impairments decreased compared to the year ended December 31, 2022, due to a lower level of impairment charges. For further details see Item 8, Note 11, Goodwill and Intangible Assets, in the Notes to the Consolidated Financial Statements of this Form 10-K.

#### Restructuring and Other Costs

During the year ended December 31, 2023, we recorded net expense of \$67 million of Restructuring and other costs which consist primarily of charges associated with the restructuring plan announced in February 2023. For further details see Item 8, Note 18, Restructuring and Other Costs, in the Notes to the Consolidated Financial Statements of this Form 10-K.

#### Segment Adjusted Operating Income

	Year Ended December 31,								
(in millions, except percentages) (a)		2023		2022		\$ Change	% Change		
Connected Technology Solutions	\$	101	\$	161	\$	(60)	(37.5 %)		
Essential Dental Solutions		478		467		11	2.4 %		
Orthodontic and Implant Solutions		156		193		(37)	(19.3 %)		
Wellspect Healthcare		87		73		14	19.9 %		

Percentages are based on actual values and may not recalculate due to rounding.
(a) See Note 6, Segment and Geographic Information, in the Notes to Consolidated Financial Statements in Item 8 of this Form 10-K for a reconciliation from segment adjusted operating income to consolidated U.S. GAAP income.

#### Connected Technology Solutions

The decrease in segment adjusted operating income is due to the organic sales decrease noted above, increased warranty costs, unfavorable impact from product mix, manufacturing and input cost inflation, and increased headcount primarily for key customer-facing roles. These increases were partially offset by reductions in professional services costs.

#### Essential Dental Solutions

The increase in segment adjusted operating income is due to the organic sales increase noted above, the favorable impact of foreign currency exchange partially offset by manufacturing and input cost inflation and an increase in SG&A expenses including an increase in headcount for customer-facing roles and trade event related expenses.

#### Orthodontic and Implant Solutions

The decrease in segment adjusted operating income is due to an increase in SG&A costs including increased headcount for key customer-facing roles particularly personnel supporting implants sales in the United States, the unfavorable impact of foreign currency exchange, and manufacturing and input cost inflation, partially offset by the organic sales increase.

The increase in segment adjusted operating income resulted from the increase in organic sales noted above, as well as margin improvements due to favorable manufacturing leverage from higher volumes, partially offset by unfavorable foreign currency translation.

#### Other Income and Expenses

	Year Ended December 31,								
(in millions, except percentages)	2023	2022	\$ Change	% Change					
Interest expense, net	\$ 81	\$ 65	\$ 16	24.2 %					
Other expense (income), net	g	53	(44)	NM					
Net interest and other expense	\$ 90	\$ 118	\$ (28)						

Percentages are based on actual values and may not recalculate due to rounding.

#### Interest expense, net

Net interest expense for the year ended December 31, 2023 increased as compared to the year ended December 31, 2022, driven primarily by higher interest rates on short-term and other borrowings.

#### Other expense (income), net

Other expense (income), net for the year ended December 31, 2023 compared to the year ended December 31, 2022 was as follows:

			Year Ended December 31,				
(in millions)		2023	2022	\$ Change			
Loss on sales or disposal of non-core businesses	\$	_	\$ 3	\$ (3)			
Foreign exchange (gains) losses (a)		(3)	6	(9)			
Loss from equity method investments		4	36	(32)			
Defined benefit pension plan expenses		7	7				
Other non-operating loss		1	1				
Other expense (income), net	\$	9	\$ 53	\$ (44)			
Other expense (income), net	<u>\$</u>	9	\$ 53	\$			

(a) Foreign exchange (gains) losses are primarily related to the revaluation of intercompany payables and loans.

Loss from equity method investments decreased compared to the year ended December 31, 2022 due to the write-off in 2022 of the Company's ownership position in a privately-held dental investment company following impairment of underlying investments held by the investment company and the Company's determination that the remaining investment was not recoverable.

#### Income Taxes and Net Loss

	Year Ended December 31,							
(in millions, except per share data and percentages)	2023		2022		\$ Change			
Benefit for income taxes	\$	(43)	\$	(105)	\$	62		
Effective income tax rate		24.8 %		9.9 %				
Net loss attributable to Dentsply Sirona	\$	(132)	\$	(950)	\$	818		
Net loss per common share - diluted	\$	(0.62)	\$	(4.41)				

Percentages are based on actual values and may not recalculate due to rounding.

#### Benefit for income taxes

We recorded an income tax benefit of \$43 million and \$105 million for the years ended December 31, 2023 and December 31, 2022, respectively. The decrease in tax benefit is primarily due to the impairment of goodwill recorded in 2022.

Further information regarding the details of income taxes is presented in Note 16, Income Taxes, in the Notes to Consolidated Financial Statements in Item 8 of this Form 10-K.

#### **2022 Compared to 2021**

Discussion of the results of operations for the year ended December 31, 2022 as compared to December 31, 2021 was included in Part II, Item 7 "Management's Discussion and Analysis of Financial Condition and Results of Operations" in the Company's Form 10-K for the year ended December 31, 2022, as filed with the SEC on March 1, 2023. Effective April 1, 2023 the Company realigned its reporting structure due to certain organizational changes. As a result, the reportable segments changed from Technology & Equipment and Consumables to (i) Connected Technology Solutions, (ii) Essential Dental Solutions, (iii) Orthodontic and Implant Solutions, and (iv) Wellspect Healthcare. A discussion of the results of operations for the year ended December 31, 2022 as compared to December 31, 2021 for net sales and segment adjusted operating income based on the realigned segments is presented below.

#### Net Sales by Segment

#### Connected Technology Solutions

A reconciliation of net sales to organic sales for the year ended December 31, 2022 was as follows:

	Year Ended December 31,							
(in millions, except percentages)		2022 2021				\$ Change	% Change	
Net sales	\$	1,219	\$	1,348	\$	(129)	(9.6 %)	
Unfavorable foreign exchange impact							(8.8 %)	
Organic sales							(0.8 %)	

Percentages are based on actual values and may not recalculate due to rounding.

The decrease in organic sales was primarily due to the impact of ongoing global supply chain constraints and lower volumes due to product availability, particularly for certain products which rely on electronic components, as well as the impact of COVID-19 reducing demand in certain markets, particularly China. These decreases were partially offset by sales of new CAD/CAM products and higher volumes of treatment center and imaging products. Sales of CAD/CAM products in the United States were also negatively impacted by high distributor inventory levels at the start of fiscal year 2022 which were subsequently reduced throughout the year. The level of inventory for CAD/CAM units held by distributors was reduced by approximately \$60 million during 2022, compared to a build in inventory levels of approximately \$50 million in 2021, partly as a result of incremental incentives offered during the latter half of that period which did not recur in 2022.

#### **Essential Dental Solutions**

A reconciliation of net sales to organic sales for the year ended December 31, 2022 was as follows:

	Year Ended December 31,						
(in millions, except percentages)		2022 2021 \$				\$ Change	% Change
Net sales	\$	1,427	\$	1,516	\$	(89)	(5.8 %)
Unfavorable foreign exchange impact							(5.2 %)
Organic sales							

Percentages are based on actual values and may not recalculate due to rounding.

The decrease in organic sales was due to lower volumes for endodontic and restorative products, particularly in the United States and China, with sales volumes in the latter having been negatively impacted by government regulations stemming from the COVID-19 pandemic. This decrease was partially offset by higher volumes of preventive consumable products, as well as price increases across the segment.

#### Orthodontic and Implant Solutions

A reconciliation of net sales to organic sales for the year ended December 31, 2022 was as follows:

(in millions, except percentages)		Year Ended December 31,									
	2	2022	2021 \$ C	Change	% Change						
Net sales	\$	1,006 \$	1,064 \$	(58)	(5.5 %)						
Unfavorable foreign exchange impact					(5.4 %)						
Acquisitions					0.3 %						
Divestitures and discontinued products					(0.3 %)						
Organic sales					(0.1 %)						

Percentages are based on actual values and may not recalculate due to rounding.

The decrease in organic sales was primarily driven by lower volumes of implants products, particularly in China during the second half of 2022, due to reduced demand in advance of the local volume based procurement program taking effect in 2023, as well as from the impact of the COVID-19 pandemic. This decrease was partially offset by higher volumes of orthodontic aligners, particularly in the United States and Europe, as well as price increases across the segment.

#### Wellspect Healthcare

A reconciliation of net sales to organic sales for the year ended December 31, 2022 was as follows:

	Year Ended December 31,								
(in millions, except percentages)		2022		2021		\$ Change	% Change		
Net sales	\$	270	\$	303	\$	(33)	(11.0 %)		
Unfavorable foreign exchange impact							(11.3 %)		
Organic sales							0.3 %		

Percentages are based on actual values and may not recalculate due to rounding.

The increase in organic sales was primarily driven by higher volumes, primarily in Europe and Rest of World, mostly offset by the impact of a one-time price adjustment matter with the Italian government.

#### **Segment Adjusted Operating Income**

	Year Ended December 31,							
(in millions, except percentages) (a)		2022	2021	\$ Change	% Change			
Connected Technology Solutions	\$	161 \$	267	\$ (106)	(39.5 %)			
Essential Dental Solutions		467	511	(44)	(8.6 %)			
Orthodontic and Implant Solutions		193	217	(24)	(11.3 %)			
Wellspect Healthcare		73	87	(14)	(16.9 %)			

Percentages are based on actual values and may not recalculate due to rounding.

(a) See Note 6, Segment and Geographic Information, in the Notes to Consolidated Financial Statements in Item 8 of this Form 10-K for a reconciliation from segment adjusted operating income to consolidated U.S. GAAP income.

#### Connected Technology Solutions

The decrease in segment adjusted operating income was due to the organic sales decrease noted above, higher costs for raw materials, labor, and distribution costs in 2022 as a result of supply chain constraints, and higher headcount and professional services costs. These increases were partially offset by favorable product sales mix.

#### Essential Dental Solutions

The decrease in segment adjusted operating income was due to the organic sales decrease noted above, the unfavorable impact of foreign currency translation, higher manufacturing and distribution costs

#### Orthodontic and Implant Solutions

The decrease in segment adjusted operating income was due to the organic sales decrease noted above, the unfavorable impact of foreign currency translation, higher manufacturing and distribution costs, and higher advertising costs, partially offset by the improved profitability of orthodontics products from higher volumes and price increases.

#### Wellspect Healthcare

The decrease in segment adjusted operating income was due to the unfavorable impact of foreign currency translation and higher manufacturing costs, partially offset by the organic sales increase noted above.

#### CRITICAL ACCOUNTING POLICIES AND ESTIMATES

The preparation of the Company's consolidated financial statements in conformity with U.S. GAAP requires the Company to make estimates and assumptions about future events that affect the amounts reported in the consolidated financial statements and accompanying notes. Future events and their effects cannot be determined with absolute certainty. Therefore, the determination of estimates requires the exercise of judgment. Actual results could differ from those estimates, and such differences may be material to the consolidated financial statements. The process of determining significant estimates is fact specific and considers factors such as historical experience, current and expected economic conditions, product mix and in some cases, actuarial techniques. The Company evaluates these significant factors as facts and circumstances dictate. Some events as described below could cause results to differ significantly from those determined using estimates. The Company has identified the following accounting estimates as those which are critical to its business and results of operations.

#### Goodwill and Indefinite-Lived Intangible Assets

Assessment of the potential impairment of goodwill and indefinite-lived intangible assets is an integral part of the Company's normal ongoing review of operations. Testing for potential impairment of these assets is dependent on significant assumptions and reflects management's best estimates at a particular point in time. The dynamic economic environments in which the Company's businesses operate and key economic and business assumptions with respect to projected selling prices, increased competition and introductions of new technologies can significantly affect the outcome of impairment tests. Estimates based on these assumptions may differ significantly from actual results. Changes in factors and assumptions used in assessing potential impairments can have a significant impact on the existence and magnitude of impairments, as well as the time at which such impairments are recognized. If there are unfavorable changes in these assumptions, particularly changes in the Company's discount rates, revenue growth rates, and operating margins, the Company may be required to recognize impairment charges.

In particular, the determination of fair value involves uncertainties around the forecasted cash flows as it requires management to make assumptions and apply judgment to estimate future business expectations. Those future expectations include, but are not limited to, distribution channel changes, impact from competition, and new product developments for these reporting units. The Company also considers the current and projected market and economic conditions for dental and medical device industries, both in the United States and globally, when determining its assumptions. Operating cash flow assumptions may also be impacted by assumptions regarding costs and benefits from restructuring initiatives, tax rates, foreign exchange rates, capital spending and working capital changes.

A change in any of these estimates and assumptions used in the annual test, as well as unfavorable changes in the overall markets served by these reporting units, among other factors, could have a negative material impact to the fair value of the reporting units and indefinite-lived intangible assets and could result in a future impairment charge. There can be no assurance that the Company's future goodwill and indefinite-lived impairment testing will not result in a material adverse impact to the Company's results of operations.

Information with respect to the Company's significant accounting policies on goodwill and indefinite-lived intangible assets are included in Note 1, Significant Accounting Policies, in the Notes to Consolidated Financial Statements in Item 8 of this Form 10-K.

#### Goodwill

Goodwill represents the excess cost over the fair value of the identifiable net assets of business acquired. Goodwill is not amortized; instead, it is tested for impairment annually or more frequently if events or circumstances indicate that the carrying value of goodwill may be impaired, or if a decision is made to sell a business. Judgment is involved in determining if an indicator of impairment has occurred during the year. Such indicators may include a decline in expected cash flows, unanticipated competition, increased interest rates, or slower growth rates, among others. When testing goodwill for impairment, the Company may assess qualitative factors for its reporting units to determine whether it is more likely than not that the fair value of a reporting unit is less than its carrying amount including goodwill. Alternatively, the Company may bypass this qualitative assessment and perform the quantitative goodwill impairment test. It is important to note that fair values which could be realized in an actual transaction may differ from those used to evaluate the impairment of goodwill.

Goodwill is allocated among reporting units and evaluated for impairment at that level. The Company's reporting units are either an operating segment or one level below its operating segments, as determined in accordance with U.S. GAAP.

The quantitative evaluation of impairment involves comparing the current fair value of each reporting unit to its net book value, including goodwill. The Company uses a discounted cash flow model ("DCF model") as its valuation technique to measure the fair value for its reporting units when testing for impairment, as management believes forecasted operating cash flows are the best indicator of such fair value. The discounted cash flow model uses five- to ten- year forecasted cash flows plus a terminal value based on capitalizing the last period's cash flows using a perpetual growth rate. The significant assumptions and estimates involved in the application of the DCF model to forecast operating cash flows include, but are not limited to the discount rates, revenue growth rates (including perpetual growth rates), and future operating margin percentages of the reporting unit's business. These assumptions may vary significantly among the reporting units. Operating cash flow forecasts are based on approved business-unit operating plans for the early years and historical relationships and projections in later years. In the development of the forecasted cash flows, the Company applies revenue, gross profit, and operating expense assumptions taking into consideration historical trends as well as future expectations. The revenue growth rate assumptions were developed in consideration of future expectations which included, but were not limited to, distribution channel changes, impact from competition, and new product developments for these reporting units. Discount rates are estimated for geographic regions and applied to the reporting units located within the regions. These rates are developed based on market participant data, which included a susumptions regarding the Company's weighted-average cost of capital adjusted for the relevant risk associated with business-specific characteristics and the uncertainty related to the reporting unit's ability to execute on the projected cash flows. As part of the annual test, th

#### Indefinite-Lived Intangible Assets

Indefinite-lived intangible assets consist of tradenames, tradenames, and in-process R&D and are not subject to amortization; instead, they are tested for impairment annually or more frequently if events or circumstances indicate that the carrying value of indefinite-lived intangible assets may be impaired or if a decision is made to sell a business. A significant amount of judgment is involved in determining if an indicator of impairment has occurred during the year. Such indicators may include a decline in expected cash flow, unanticipated competition, increased interest rates, or slower growth rates, among others. It is important to note that fair values that could be realized in an actual transaction may differ from those used to evaluate the impairment of indefinite-lived assets.

The fair value of acquired tradenames and trademarks is estimated using a relief from royalty method, which values an indefinite-lived intangible asset by estimating the royalties saved through the ownership of an asset. Under this method, an owner of an indefinite-lived intangible asset determines the arm's length royalty that likely would have been charged if the owner had to license the asset from a third party. The royalty rate, which is based on the estimated rate applied against forecasted sales, is tax-affected and discounted at present value using a discount rate commensurate with the relative risk of achieving the cash flow attributable to the asset. Management judgment is necessary to determine key assumptions, including revenue growth rates, perpetual revenue growth rates, royalty rates, and discount rates. Other assumptions are consistent with those applied to goodwill impairment testing.

#### Goodwill and Indefinite-Lived Intangible Asset Impairment Results

On April 1, 2023, the Company realigned its reporting structure due to certain organizational changes. Reporting units under the former structure were tested for impairment prior to the realignment, and no impairment was identified.

As a result of the realignment, the Company reallocated its goodwill to align its new reporting units which resulted from the change in its operating segments. Goodwill was reassigned to each of the new reporting units using a relative fair value approach. The Company assessed the goodwill of the new reporting units and its indefinite-lived intangible assets for impairment as of April 1, 2023. Based on this test, it was determined that the fair values of its reporting units and indefinite-lived intangible assets more likely than not exceeded their carrying values, resulting in no impairment.

For both the former and new structure goodwill impairment tests as of April 1, 2023, the fair values of reporting units were computed using a discounted cash flow model with inputs developed using both internal and market-based data.

In the quarter ended September 30, 2023, the Company identified indicators of a more likely than not impairment related to its Connected Technology Solutions reporting unit, which comprises all the Connected Technology Solutions segment. The decline in fair value for this reporting unit was driven by adverse macroeconomic factors because of weakened demand, particularly in European markets, and increased discount rates. Core underlying market interest rates, which serve as the basis for the discount rate assumptions in our impairment models, rose by approximately 110 bps between the annual impairment test and the interim test during the third quarter of 2023. These factors contributed to reduced forecasted revenues, lower operating margins, and reduced expectations for future cash flows in the near term, particularly demand for products which are commonly financed by end customers which are adversely impacted by an environment of higher interest rates. The higher inflationary environment also impacted the discretionary spending behavior of our customers more generally, further reducing global demand for certain products in favor of lower cost options. As such, an impairment test was performed in the third quarter of 2023 (the "third quarter test"). As a result, the Company recorded a pre-tax goodwill impairment charge for the three months ended September 30, 2023 related to the Connected Technology Solutions reporting unit of \$291 million, resulting in a full write-off of the remaining goodwill balance for the Connected Technology Solutions segment. This charge was recorded in Goodwill and intangible asset impairment in the Consolidated Statement of Operations.

Additionally, in conjunction with the third quarter test, the Company tested the long-lived intangible assets related to the businesses within the Connected Technology Solutions reporting unit within the Connected Technology Solutions segment for impairment. The Company also identified an indicator of impairment for the indefinite-lived intangible assets within the Implants & Prosthetics reporting unit within the Orthodontic and Implant Solutions segment, and determined certain tradenames and trademarks were impaired. As a result, the Company recorded indefinite-lived intangible asset impairment charges of \$14 million and \$2 million for the Connected Technology Solutions and Orthodontic and Implant Solutions segments, respectively, for the three months ended September 30, 2023. The impairment charges were primarily driven by macroeconomic factors such as weakened demand, higher cost of capital, and cost inflation, which are contributing to reduced forecasted revenues. These charges were recorded in Goodwill and intangible asset impairment in the Consolidated Statements of Operations. As the fair value of these indefinite-lived intangible assets approximate carrying value as of December 31, 2023, any further decline in key assumptions could result in additional impairment in future periods.

For further information on our annual and interim tests, see Note 11, Goodwill and Intangible Assets, in the Notes to Consolidated Financial Statements in Item 8 of this Form 10-K.

#### Income Taxes

Income taxes are determined using the liability method of accounting for income taxes. The Company's tax expense includes U.S. and international income taxes plus the provision for U.S. taxes on undistributed earnings of international subsidiaries not considered to be permanently invested.

The Company applies a recognition threshold and measurement attribute for the financial statement recognition and measurement of a tax position taken or expected to be taken in a tax return. The Company recognizes in the consolidated financial statements the impact of a tax position if that position is more likely than not of being sustained upon examination by the taxing authorities based on the technical merits of the position.

Certain items of income and expense are not reported in tax returns and financial statements in the same year. The tax effect of such temporary differences is reported as deferred income taxes. Deferred tax assets are recognized if it is more likely than not that the assets will be realized in future years. The Company establishes a valuation allowance for deferred tax assets for which realization is not likely. At December 31, 2023, the Company has a valuation allowance of \$863 million against the benefit of certain deferred tax assets of foreign and domestic subsidiaries.

The Company's tax positions are subject to ongoing examinations by the tax authorities. The Company operates within multiple taxing jurisdictions throughout the world and in the normal course of business is examined by taxing authorities in those jurisdictions. Adjustments to the uncertain tax positions are recorded when taxing authority examinations are completed, statutes of limitation are closed, changes in tax laws occur or as new information comes to light regarding the technical merits of the tax position.

#### LIQUIDITY AND CAPITAL RESOURCES

(in millions)		2023	202	2	\$ Change	
Cash provided by (used in):						
Operating activities	\$	377	\$	517 \$	(1	140)
Investing activities		(89)		(138)		49
Financing activities		(307)		(329)		22
Effect of exchange rate changes on cash and cash equivalents		(12)		(24)		12
Net (decrease) increase in cash and cash equivalents	\$	(31)	\$	26 \$	(	(57)

Cash provided by operating activities decreased primarily because of changes in working capital including lower collections from sales during the current period, higher cost of sales and operating expenses, and timing of payments to vendors. These decreases in operating cash were offset by other changes in working capital including the impact of inventory levels remaining flat during the current period as compared to build in inventory in the prior year. For the year ended December 31, 2023, the number of days for sales outstanding in accounts receivable increased by 4 days to 59 days at December 31, 2023 as compared to 55 days at December 31, 2022, and the number of days of sales in inventory decreased by 11 days to 126 days at December 31, 2023 as compared to 137 days at December 31, 2022.

The decrease in cash used in investing activities was primarily due to higher cash received on derivative contract settlements of \$26 million and proceeds of \$13 million from the sale of the Company's minority investment in a provider of healthcare consumables. Capital expenditures were \$149 million in both 2023 and 2022. The Company estimates capital expenditures to be in the range of approximately \$170 million to \$200 million for the twelve months ending December 31, 2024 and expects these investments to include implementation expenses for a new global Enterprise Resource Planning ("ERP") system, equipment upgrades, and capacity expansion to support product innovation and consolidate operations for enhanced efficiencies.

The decrease in cash used in financing activities was primarily driven by higher net borrowings on short-term debt during 2023 of \$190 million compared to prior year, partially offset by higher capital returned to shareholders through increased share repurchases of \$150 million and increased dividends paid of \$12 million. Primarily because of this activity, combined with an increase of \$46 million due to exchange rate fluctuations on debt denominated in foreign currencies, the Company's total borrowings increased by a net \$174 million during the year ended December 31, 2023.

During the year ended December 31, 2023, the Company repurchased approximately 8.8 million shares under its open market share repurchase plan for a cost of \$300 million at a volume-weighted average price of \$34.20. On November 7, 2023, the Board of Directors approved an increase to the authorized share repurchase program of \$1.0 billion. At December 31, 2023, \$1,440 million of authorization remains available for future share repurchases. Additional share repurchases, if any, may be made through open market purchases, Rule 10b5-1 plans, accelerated share repurchases, privately negotiated transactions, or other transactions in such amounts and at such times as the Company considers appropriate based upon prevailing market and business conditions and other factors. At December 31, 2023, the Company held 57.3 million shares of treasury stock.

The Company's ratio of total net debt to total capitalization was as follows:

		Year Ended December 31						
(in millions, except percentages)	2	023	_	2022				
Current portion of debt	\$	322	\$	118				
Long-term debt		1,796		1,826				
Less: Cash and cash equivalents		334		365				
Net debt	\$	1,784	\$	1,579				
Total equity		3,294		3,812				
Total capitalization	\$	5,078	\$	5,391				
Total net debt to total capitalization ratio		35.1 %	)	29.3 %				

At December 31, 2023, the Company had a total remaining borrowing capacity of \$499 million under lines of credit, including lines available under its short-term arrangements and revolving credit facility. The Company's borrowing capacity includes a \$700 million multi-currency revolving credit facility that expires on May 12, 2028. The Company also has available an aggregate \$500 million U.S. dollar commercial paper facility. The \$700 million revolver serves as a back-up to the commercial paper facility, thus the total available credit under the commercial paper facility and the multi-currency revolving credit facility in the aggregate is \$700 million. The Company had \$225 million outstanding borrowings under the commercial paper facility at December 31, 2023 resulting in \$475 million remaining available under the revolving credit and commercial paper facilities. The Company also has access to \$44 million in uncommitted short-term financing under lines of credit from various financial institutions. The lines of credit have no major restrictions and are provided under demand notes between the Company and the lending institutions. At December 31, 2023, the Company has \$20 million outstanding under these short-term borrowing arrangements.

The Company's multi-currency revolving credit facility, term loans and senior notes contain certain covenants relating to the Company's operations and financial condition. The most restrictive of these covenants are: a ratio of total debt outstanding to total capital not to exceed 0.6, and a ratio of operating income excluding depreciation and amortization to interest expense of not less than 3.0 times, in each case, as such terms are defined in the relevant agreement. Any breach of any such covenants would result in a default under the existing debt agreements that would permit the lenders to declare all borrowings under such debt agreements to be immediately due and payable and, through cross default provisions, would entitle the Company's other lenders to accelerate their loans. At December 31, 2023, the Company was in compliance with these covenants.

The Company expects on an ongoing basis to be able to finance operating cash requirements, capital expenditures, and debt service from the current cash, cash equivalents, cash flows from operations and amounts available under its existing borrowing facilities. The Company's credit facilities are further discussed in Note 14, Financing Arrangements, in the Consolidated Financial Statements in Part II. Item 8 of this Form 10-K.

The cash held by foreign subsidiaries for permanent reinvestment is generally used to finance the subsidiaries' operating activities and future foreign investments. The Company can repatriate cash to the United States, which could result in an adjustment to the tax liability for foreign withholding taxes, foreign and/or U.S. state income taxes, and the impact of foreign currency movements. At December 31, 2023, management believed that sufficient liquidity was available in the United States and expects this to remain for the next twelve months. The Company has repatriated and expects to continue repatriating certain funds from its non-U.S. subsidiaries that are not needed to finance local operations, however, these repatriation activities have not and are not expected to result in a significant incremental tax liability to the Company.

The Company continues to review its debt portfolio and may refinance additional debt or add debt in the near-term based on strategic capital management. The Company believes there is sufficient liquidity available for the next twelve months.

#### Off Balance Sheet Arrangements

At December 31, 2023, the Company held \$30 million of precious metals on consignment from several financial institutions. Under these consignment arrangements, the financial institutions own the precious metal, and, accordingly, the Company does not report this consigned inventory as part of its inventory on the Consolidated Balance Sheets. These consignment agreements allow the Company to acquire the precious metal at market rates at a point in time, which is approximately the same time, and for the same price as alloys are sold to the Company's customers. If the financial institutions would discontinue offering these consignment arrangements, and if the Company could not obtain other comparable arrangements, the Company may be required to obtain third party financing to fund an ownership position to maintain precious metal inventory at operational levels. For additional details, see Item 7A "Quantitative and Qualitative Disclosure About Market Risk - Consignment Arrangements."

#### Contractual Obligations

The Company's scheduled contractual cash obligations at December 31, 2023 were as follows:

(in millions)	 Within 1 Year	Years 2-3	Years 4-5	 Than 5 Years	Total
Long-term borrowings, including finance leases	\$ 77	\$ 366	\$ 269	\$ 1,197	\$ 1,909
Operating leases	62	77	37	23	199
Purchase commitments	193	136	6	_	335
Interest on long-term borrowings, net of interest rate swap agreements	50	90	71	50	261
Postemployment obligations	26	47	51	124	248
Precious metal consignment agreements	30	_	_	_	30
	\$ 438	\$ 716	\$ 434	\$ 1,394	\$ 2,982

Greater

Due to the uncertainty with respect to the timing of future cash flows associated with the Company's unrecognized tax benefits at December 31, 2023, the Company is unable to make reasonably reliable estimates of the period of cash settlement with the respective taxing authority; therefore, \$40 million of unrecognized tax benefits has been excluded from the contractual obligations table above. See Note 16, Income Taxes, in the Notes to Consolidated Financial Statements in Item 8 of this Form 10-K.

#### **Material Trends in Capital Resources**

On February 14, 2023, the Board of Directors of the Company approved a plan to restructure the Company's business to improve operational performance and drive shareholder value creation. The plan includes a restructuring of the business through a new operating model with five global business units, optimization of central functions and overall management infrastructure, and other efforts aimed at cost savings. The restructuring plan anticipates a reduction in the Company's global workforce of approximately 8% to 10%, subject to co-determination processes with employee representative groups in countries where required. The plan is expected to be substantially completed in 2024 and result in approximately \$200 million in annual cost savings. The reduction in headcount and cost savings related to this plan is expected to be offset as the Company makes additional investments in sales personnel, our new global ERP system, and other transformation initiatives

As of December 31, 2023, in conjunction with this plan the Company has incurred \$66 million in restructuring charges primarily related to employee transition, severance payments, employee benefits, and facility closure costs and \$20 million in other non-recurring costs related to restructuring activities which mostly consist of consulting, legal and other professional service fees. The Company expects to incur between \$115 to \$135 million in one-time charges, comprising \$80 to \$100 million in restructuring expenditures and charges and \$35 million in other non-recurring charges. The estimates of these charges and their timing are subject to several assumptions, including local law requirements in various jurisdictions and co-determination aspects in countries where required. Actual amounts may differ materially from estimates. In addition, the Company may incur other charges or cash expenditures in connection with this plan which are not currently contemplated. For further details refer to Note 18, Restructuring and Other Costs, in the Notes to Consolidated Financial Statements in Item 8 of this Form 10-K.

Beginning in the second quarter of 2022, the Company's financial results have also been impacted by the costs associated with the internal investigation conducted and completed by the Audit and Finance Committee and subsequently, the external investigation by the SEC which is currently in progress. These costs have included legal expenses as well as third party accounting and other professional service fees in conjunction with the investigations and subsequent remediation activities. Additionally, the Company has incurred severance costs associated with its remedial personnel actions, as well as special one-time costs in connection with retention of key personnel. These costs totaled approximately \$61 million for the year ended December 31, 2022, with additional costs of \$19 million incurred for the year ended December 31, 2023. The costs in 2023 were offset by a \$17 million gain from release of employee compensation accruals resulting from a settlement in the three months ended September 30, 2023. The Company expects that it will continue to incur legal defense costs into 2024 pertaining to the matters described in Note 21, Commitments and Contingencies, in the Notes to the Consolidated Financial Statements included in Part II, Item 8 of this Form 10-K.

#### NEW ACCOUNTING PRONOUNCEMENTS

Refer to Note 1, Significant Accounting Policies, in the Notes to Consolidated Financial Statements in Item 8 of this Form 10-K for a discussion of recent accounting guidance and pronouncements.

#### Item 7A. Quantitative and Qualitative Disclosure About Market Risk

#### QUANTITATIVE AND QUALITATIVE DISCLOSURE ABOUT MARKET RISK

The Company's major market risk exposures include changing interest rates, movements in foreign currency exchange rates and potential price volatility of commodities used by the Company in its manufacturing processes. The Company's policy is to manage risk of exposure to interest rates using a combination of fixed and floating rate debt as well as interest rate swaps. The Company employs foreign currency denominated debt and currency swaps which serve to partially offset the Company's exposure on its net investments in subsidiaries denominated in foreign currencies. The Company's policy generally is to hedge major foreign currency transaction exposures through foreign exchange forward contracts. These contracts are entered into with major financial institutions thereby minimizing the risk of credit loss. The Company does not hold or issue derivative financial instruments for speculative or trading purposes. The Company is subject to other foreign exchange market risk exposure in addition to the risks on its financial instruments, such as possible impacts on its pricing and production costs, which are difficult to reasonably predict, and have therefore not been included below

#### Foreign Exchange Risk Management

The Company enters into derivative financial instruments to hedge the foreign exchange revaluation risk associated with recorded assets and liabilities that are denominated in a non-functional currency. The Company hedges various currencies, primarily in euros, Swedish kronor and Swiss francs. The gains and losses on these derivative transactions offset the gains and losses generated by the revaluation of the underlying non-functional currency balances.

The Company primarily uses forward foreign exchange contracts and cross currency basis swaps to hedge these risks. The Company uses a layered hedging program to hedge select anticipated foreign currency cash flows to reduce volatility in both cash flows and reported earnings of the consolidated Company. These cash flow hedges have maturities of six to 18 months and do not change the underlying long-term foreign currency exchange risk. The Company has numerous investments in foreign subsidiaries the most significant of which are denominated in euros, Swiss francs, Japanese yen and Swedish kronor. The net assets of these subsidiaries are exposed to volatility in currency exchange rates.

Currently, the Company uses both derivative and non-derivative financial instruments, including foreign currency denominated debt held at the parent company level and foreign exchange forward contracts to hedge some of this exposure. Translation gains and losses related to the net assets of the foreign subsidiaries are offset by gains and losses in the non-derivative and derivative financial instruments designated as hedges of net investment. At December 31, 2023, a 10% weakening of the U.S. dollar against all other currencies would decrease the net fair value associated with the forward foreign exchange contracts by approximately \$107 million.

#### Interest Rate Risk Management

The Company enters into financial instruments, including derivatives, that expose the Company to market risk related to changes in interest rates. The Company uses a combination of financial instruments, including long-term and short-term financing, variable-rate commercial paper and derivative interest rate swaps to manage the interest rate mix of our total debt portfolio and related overall cost of borrowing.

At December 31, 2023, an increase of 1% in the interest rates on the variable interest rate instruments would decrease the Company's fair value associated with the derivative interest rate swaps by approximately \$10 million.

#### Consignment Arrangements

The Company holds on a consignment basis, from various financials institutions, the precious metals used in the production of precious metal dental alloy products. Under these consignment arrangements, the financial institutions own the precious metal, and, accordingly, the Company does not report this inventory on consignment as part of its inventory on the Consolidated Balance Sheet. The consignment agreements allow the Company to take ownership of the metal at approximately the same time customer orders are received and to closely match the price of the metal acquired to the price charged to the customer (i.e., the price charged to the customer is largely a pass through). These agreements are cancellable by either party at the end of each consignment period, which typically run for a period of one to nine months; however, because the Company typically has access to numerous financial institutions with excess capacity, consignment needs created by cancellations can be shifted among the other institutions.

As precious metal prices fluctuate, the Company evaluates the impact of the precious metal price fluctuation on its target gross margins for precious metal dental alloy products and may revise the prices customers are charged for precious metal dental alloy products accordingly. While the Company does not separately invoice customers for the precious metal content of precious metal dental alloy products, the underlying precious metal content is the primary component of the cost and sales price of the precious metal dental alloy products. For practical purposes, if the precious metal prices go up or down by a small amount, the Company will not immediately modify prices, as long as the cost of precious metals embedded in the Company's precious metal dental alloy price closely approximates the market price of the precious metal. If there is a significant change in the price of precious metals, the Company adjusts the price for the precious metal dental alloys, maintaining its margin on the products.

At December 31, 2023, the Company had approximately 22,000 troy ounces of precious metal, primarily gold, platinum, palladium and silver on consignment for periods of less than one year with a market value of \$30 million. Under the terms of the consignment agreements, the Company also makes compensatory payments to the consignor banks based on a percentage of the value of the consigned precious metals inventory. At December 31, 2023, the average annual rate charged by the consignor banks was 1.3%. These compensatory payments are considered to be a cost of the metals purchased and are recorded as part of the cost of products sold.

### Item 8. Financial Statements and Supplementary Data

### Financial Statements

The following consolidated financial statements of the Company are filed as part of this Form 10-K:

		<u>Page</u>
	Management's Report on Internal Control Over Financial Reporting	<u>63</u>
	Report of Independent Registered Public Accounting Firm	<u>64</u>
	Consolidated Statements of Operations - Years ended December 31, 2023, 2022, and 2021	<u>67</u>
	Consolidated Statements of Comprehensive Income or Loss - Years ended December 31, 2023, 2022, and 2021	<u>68</u>
	Consolidated Balance Sheets - December 31, 2023 and 2022	<u>69</u>
	Consolidated Statements of Changes in Equity - Years ended December 31, 2023, 2022, and 2021	<u>70</u>
	Consolidated Statements of Cash Flows - Years ended December 31, 2023, 2022, and 2021	<u>71</u>
	Note 1 - Significant Accounting Policies	<u>73</u>
	Note 2 - Revenue	<u>83</u>
	Note 3 - Stock Compensation	<u>85</u>
	Note 4 - Earnings Per Common Share	<u>87</u>
	Note 5 - Comprehensive (Loss) Income	<u>88</u>
	Note 6 - Segment and Geographic Information	<u>90</u>
	Note 7 - Other Expense (Income), Net	<u>94</u>
	Note 8 - Inventories, Net	<u>95</u>
	Note 9 - Property, Plant and Equipment, Net	<u>96</u>
	Note 10 - Leases	<u>97</u> <u>99</u>
	Note 11 - Goodwill and Intangible Assets	<u>99</u>
	Note 12 - Prepaid Expenses and Other Current Assets	<u>103</u>
	Note 13 - Accrued Liabilities	<u>104</u>
	Note 14 - Financing Arrangements	<u>105</u>
	Note 15 - Equity	<u>107</u>
	Note 16 - Income Taxes	<u>109</u>
	Note 17 - Benefit Plans	<u>112</u>
	Note 18 - Restructuring and Other Costs	<u>118</u>
	Note 19 - Financial Instruments and Derivatives	<u>120</u>
	Note 20 - Fair Value Measurement	<u>126</u>
	Note 21 - Commitments and Contingencies	<u>128</u>
2.	Financial Statement Schedule for the Years Ended December 31, 2023, 2022, and 2021.	
4.	I manerial Statement Schedule for the Tedis Educat Peceliller 31, 2023, 2022, and 2021.	
The f	ollowing financial statement schedule is filed as part of this Form 10-K and is covered by the Report of Independent Registered Public Accounting Firm	
I IIC IC	moving manifest statement sentence is med as part of this Form for and is covered by the report of independent registered Fullic Accounting Film	D
Caha	hula II. Valuation and Qualifying Accounts for the Veers Ended December 31, 2023, 2021, and 2021	Page

#### Management's Report on Internal Control Over Financial Reporting

The management of the Company is responsible for establishing and maintaining adequate internal control over financial reporting, as such term is defined in Rules 13a-15(f) and 15d-15(f) under the Securities Exchange Act of 1934, as amended. The Company's internal control over financial reporting is a process designed to provide reasonable assurance regarding the reliability of financial reporting and the preparation of financial statements for external purposes in accordance with accounting principles generally accepted in the United States of America. The Company's internal control over financial reporting includes those policies and procedures that pertain to the maintenance of records that, in reasonable detail, accurately and fairly reflect the transactions and dispositions of the assets of the Company; provide reasonable assurance that transactions are recorded as necessary to permit preparation of financial statements in accordance with generally accepted accounting principles, and that receipts and expenditures of the Company are being made only in accordance with authorizations of management and directors of the Company; and provide reasonable assurance regarding prevention or timely detection of unauthorized acquisition, use, or disposition of the Company's assets that could have a material effect on the financial statements.

Because of its inherent limitations, internal control over financial reporting may not prevent or detect misstatements. Also, projections of any evaluation of effectiveness to future periods are subject to the risk that controls may become inadequate because of changes in conditions, or that the degree of compliance with the policies or procedures may deteriorate.

Management of the Company has assessed the effectiveness of the Company's internal control over financial reporting as of December 31, 2023. In making its assessment, management used the criteria established in *Internal Control - Integrated Framework (2013)* issued by the Committee of Sponsoring Organizations of the Treadway Commission ("COSO"). Based on its assessment, management concluded that, as of December 31, 2023, the Company's internal control over financial reporting was effective based on the criteria established in *Internal Control - Integrated Framework (2013)* issued by the COSO.

The effectiveness of the Company's internal control over financial reporting as of December 31, 2023 has been audited by PricewaterhouseCoopers LLP, an independent registered public accounting firm, as stated in their report, which appears herein.

/s/ Simon D. Campion
Simon D. Campion
President and Chief Executive Officer

February 29, 2024

Glenn G. Coleman
Glenn G. Coleman
Executive Vice President and
Chief Financial Officer
February 29, 2024

#### Report of Independent Registered Public Accounting Firm

To the Board of Directors and Stockholders of Dentsply Sirona Inc.

#### Opinions on the Financial Statements and Internal Control over Financial Reporting

We have audited the accompanying consolidated balance sheets of Dentsply Sirona Inc. and its subsidiaries (the "Company") as of December 31, 2023 and 2022, and the related consolidated statements of operations, of comprehensive income or loss, of changes in equity and of cash flows for each of the three years in the period ended December 31, 2023, including the related notes and financial statement schedule listed in the index appearing under Item 8 (collectively referred to as the "consolidated financial statements"). We also have audited the Company's internal control over financial reporting as of December 31, 2023, based on criteria established in *Internal Control - Integrated Framework (2013)* issued by the Committee of Sponsoring Organizations of the Treadway Commission (COSO)

In our opinion, the consolidated financial statements referred to above present fairly, in all material respects, the financial position of the Company as of December 31, 2023 and 2022, and the results of its operations and its cash flows for each of the three years in the period ended December 31, 2023 in conformity with accounting principles generally accepted in the United States of America. Also in our opinion, the Company maintained, in all material respects, effective internal control over financial reporting as of December 31, 2023, based on criteria established in *Internal Control - Integrated Framework (2013)* issued by the COSO.

#### Basis for Opinions

The Company's management is responsible for these consolidated financial statements, for maintaining effective internal control over financial reporting, and for its assessment of the effectiveness of internal control over financial reporting, included in the accompanying Management's Report on Internal Control Over Financial Reporting. Our responsibility is to express opinions on the Company's consolidated financial statements and on the Company's internal control over financial reporting based on our audits. We are a public accounting firm registered with the Public Company Accounting Oversight Board (United States) (PCAOB) and are required to be independent with respect to the Company in accordance with the U.S. federal securities laws and the applicable rules and regulations of the Securities and Exchange Commission and the PCAOB.

We conducted our audits in accordance with the standards of the PCAOB. Those standards require that we plan and perform the audits to obtain reasonable assurance about whether the consolidated financial statements are free of material misstatement, whether due to error or fraud, and whether effective internal control over financial reporting was maintained in all material respects.

Our audits of the consolidated financial statements included performing procedures to assess the risks of material misstatement of the consolidated financial statements, whether due to error or fraud, and performing procedures that respond to those risks. Such procedures included examining, on a test basis, evidence regarding the amounts and disclosures in the consolidated financial statements. Our audits also included evaluating the accounting principles used and significant estimates made by management, as well as evaluating the overall presentation of the consolidated financial statements. Our audit of internal control over financial reporting included obtaining an understanding of internal control over financial reporting, assessing the risk that a material weakness exists, and testing and evaluating the design and operating effectiveness of internal control based on the assessed risk. Our audits also included performing such other procedures as we considered necessary in the circumstances. We believe that our audits provide a reasonable basis for our opinions.

#### Definition and Limitations of Internal Control over Financial Reporting

A company's internal control over financial reporting is a process designed to provide reasonable assurance regarding the reliability of financial reporting and the preparation of financial statements for external purposes in accordance with generally accepted accounting principles. A company's internal control over financial reporting includes those policies and procedures that (i) pertain to the maintenance of records that, in reasonable detail, accurately and fairly reflect the transactions and dispositions of the assets of the company; (ii) provide reasonable assurance that transactions are recorded as necessary to permit preparation of financial statements in accordance with generally accepted accounting principles, and that receipts and expenditures of the company are being made only in accordance with authorizations of management and directors of the company; and (iii) provide reasonable assurance regarding prevention or timely detection of unauthorized acquisition, use, or disposition of the company's assets that could have a material effect on the financial statements.

Because of its inherent limitations, internal control over financial reporting may not prevent or detect misstatements. Also, projections of any evaluation of effectiveness to future periods are subject to the risk that controls may become inadequate because of changes in conditions, or that the degree of compliance with the policies or procedures may deteriorate.

#### Critical Audit Matters

The critical audit matter communicated below is a matter arising from the current period audit of the consolidated financial statements that was communicated or required to be communicated to the audit committee and that (i) relates to accounts or disclosures that are material to the consolidated financial statements and (ii) involved our especially challenging, subjective, or complex judgments. The communication of critical audit matters does not alter in any way our opinion on the consolidated financial statements, taken as a whole, and we are not, by communicating the critical audit matter below, providing a separate opinion on the critical audit matter or on the accounts or disclosures to which it relates.

Annual and Interim Goodwill Impairment Assessments - Certain Reporting Units

As described in Notes 1 and 11 to the consolidated financial statements, the Company's consolidated net goodwill balance was \$2,438 million as of December 31, 2023, of which a portion relates to certain reporting units. Goodwill is tested for impairment at the reporting unit level annually as of April 1 of each year, or more frequently if events or circumstances indicate that the carrying value of goodwill may be impaired. Management performs impairment tests by comparing the fair value of each reporting unit to its carrying amount to determine if there is a potential impairment. On April 1, 2023, management realigned its reporting units due to a change in organizational structure. Reporting units under the former structure were tested for impairment prior to the realignment, and no impairment was identified. As a result of the realignment, the Company reallocated its goodwill to align its new reporting units which resulted from the change in its operating segments. Goodwill was reassigned to each of the new reporting units using a relative fair value approach. Management assessed the goodwill of the new reporting units indefinite-lived intangible assets for impairment as of April 1, 2023. Based on this test, it was determined that the fair values of its reporting units and indefinite-lived intangible assets more likely than not exceeded their carrying values, resulting in no impairment. In the third quarter of 2023, management identified indicators of a "more likely than not" impairment related to its Connected Technology Solutions reporting unit, which comprises all of the Connected Technology Solutions segment. The decline in fair value for this reporting unit was driven by adverse macroeconomic factors as a result of weakened demand, particularly in European markets, and increased discount rates. As a result of the interim test, management recorded a pre-tax goodwill impairment charge related to the Connected Technology Solutions reporting unit within the Connected Technology Solutions segment of \$291 milli

The principal considerations for our determination that performing procedures relating to the annual and interim goodwill impairment assessments of certain reporting units is a critical audit matter are (i) the significant judgment by management when developing the fair value estimates of the reporting units, (ii) a high degree of auditor judgment, subjectivity, and effort in performing procedures and evaluating management's significant assumptions related to the discount rates, revenue growth rates, perpetual revenue growth rates, and future operating margin percentages for both the annual and interim assessments, and (iii) the audit effort involved the use of professionals with specialized skill and knowledge.

Addressing the matter involved performing procedures and evaluating audit evidence in connection with forming our overall opinion on the consolidated financial statements. These procedures included testing the effectiveness of controls relating to management's goodwill impairment assessments, including controls over the valuation of the Company's reporting units. These procedures also included, among others, testing management's process for developing the fair value estimates of certain of the Company's reporting units; evaluating the appropriateness of the discounted cash flow models; testing the completeness and accuracy of underlying data used in the discounted cash flow models; and evaluating the reasonableness of significant assumptions used by management related to the discount rates, revenue growth rates, perpetual revenue growth rates, and future operating margin percentages. Evaluating management's assumptions related to revenue growth rates assumptions used by management were reasonable considering (i) the current and past performance of the reporting units; (ii) the consistency with external market and industry data; and (iii) whether these assumptions were consistent with evidence obtained in other areas of the audit. Professionals with specialized skill and knowledge were used to assist in evaluating (i) the appropriateness of the Company's discounted cash flow models and (ii) the reasonableness of the assumptions related to the discount rates and perpetual revenue growth rates.

#### /s/

PricewaterhouseCoopers LLP
PricewaterhouseCoopers LLP
Charlotte, North Carolina
February 29, 2024

We have served as the Company's auditor since 2000.

## DENTSPLY SIRONA INC. AND SUBSIDIARIES CONSOLIDATED STATEMENTS OF OPERATIONS (in millions, except per share amounts)

	Year Ended December 31,						
	2023	2022	2021				
Net sales \$	3,965	\$ 3,922	\$ 4,231				
Cost of products sold	1,879	1,795	1,884				
	2.006	2.127	2.247				
Gross profit	2,086	2,127	2,347				
Selling, general, and administrative expenses	1,613	1,589	1,551				
Research and development expenses	184	174	171				
Goodwill and intangible asset impairments	307	1,287	_				
Restructuring and other costs	67	14	17				
Operating (loss) income	(85)	(937)	608				
Other income and expenses:							
Interest expense, net	81	65	61				
Other expense (income), net	9	53	2				
(Loss) income before income taxes	(175)	(1,055)	545				
(Benefit) provision for income taxes	(43)	(105)	134				
Net (loss) income	(132)	(950)	411				
Less: Net income (loss) attributable to noncontrolling interests			_				
Net (loss) income attributable to Dentsply Sirona	(132)	\$ (950)	\$ 411				
Net (loss) income per common share attributable to Dentsply Sirona:							
Basic \$	(0.62)	\$ (4.41)	\$ 1.88				
Diluted \$	(0.62)	\$ (4.41)	\$ 1.87				
Weighted average common shares outstanding:							
Basic	212.0	215.5	218.4				
Diluted	212.0	215.5	220.2				

# DENTSPLY SIRONA INC. AND SUBSIDIARIES CONSOLIDATED STATEMENTS OF COMPREHENSIVE INCOME OR LOSS (in millions)

		Year Ended December 31,						
		2023	2022	2021				
Net (loss) income	\$	(132)	\$ (950)	\$ 411				
Other comprehensive (loss) income, net of tax:								
Foreign currency translation adjustments		49	(156)	(181)				
Net (loss) gain on derivative financial instruments		(30)	29	25				
Pension liability adjustments		(27)	91	26				
Total other comprehensive loss		(8)	(36)	(130)				
Total comprehensive (loss) income		(140)	(986)	281				
Less: Comprehensive (loss) income attributable to noncontrolling interests				(2)				
Comprehensive (loss) income attributable to Dentsply Sirona	<u>\$</u>	(140)	\$ (986)	\$ 283				

## DENTSPLY SIRONA INC. AND SUBSIDIARIES CONSOLIDATED BALANCE SHEETS (in millions, except per share amounts)

	December 31,				
		2023	2022		
Assets					
Current Assets:					
Cash and cash equivalents	\$	334	\$ 365		
Accounts and notes receivable-trade, net		695	632		
Inventories, net		624	627		
Prepaid expenses and other current assets		320	269		
Total Current Assets		1,973	1,893		
Property, plant and equipment, net		800	761		
Operating lease right-of-use assets, net		178	200		
Identifiable intangible assets, net		1,705	1,903		
Goodwill, net		2,438	2,688		
Other noncurrent assets		276	198		
Total Assets	\$	7,370	\$ 7,643		
Liabilities and Equity					
Current Liabilities:					
Accounts payable	\$	305	\$ 279		
Accrued liabilities	Ψ	749	727		
Income taxes payable		49	46		
Notes payable and current portion of long-term debt		322	118		
Total Current Liabilities		1,425	1,170		
Long-term debt		1,796	1,826		
Operating lease liabilities		125	149		
Deferred income taxes		228	287		
Other noncurrent liabilities		502	399		
Total Liabilities		4,076	3,831		
Commitments and contingencies (Note 21)					
Equity:					
Preferred stock, \$1.00 par value; 0.25 million shares authorized; no shares issued		_	_		
Common stock, \$0.01 par value;		3	3		
400.0 million shares authorized at December 31, 2023 and 2022					
264.5 million shares issued at December 31, 2023 and 2022					
207.2 million and 215.2 million shares outstanding at December 31, 2023 and 2022, respectively					
Capital in excess of par value		6,643	6,629		
Retained earnings		205	456		
Accumulated other comprehensive loss		(636)	(628)		
Treasury stock, at cost, 57.3 million and 49.3 million shares at December 31, 2023 and 2022, respectively		(2,922)	(2,649)		
Total Dentsply Sirona Equity		3,293	3,811		
Noncontrolling interests		1	1		
Total Equity		3,294	3,812		
Total Liabilities and Equity	\$		\$ 7,643		

### DENTSPLY SIRONA INC. AND SUBSIDIARIES CONSOLIDATED STATEMENTS OF CHANGES IN EQUITY

(in millions, except per share amounts)

		Common Stock	Capital in Excess of Par Value	Retained Earnings	_	Accumulated Other Comprehensive Income (Loss)		Treasury Stock	Total Dentsply Sirona Equity		Noncontrolling Interests	Total Equity
Balance at December 31, 2020	S	3	\$ 6,604	\$ 1,198	\$	(464)	\$	(2,409)	\$ 4,932	\$	3	\$ 4,935
Net income		_	_	411		_		_	411		_	411
Other comprehensive loss		_	_	_		(128)		_	(128)		(2)	(130)
Exercise of stock options		_	15	_		_		37	52		_	52
Stock based compensation expense		_	49	_		_		_	49		_	49
Funding of employee stock purchase plan		_	2	_		_		3	5		_	5
Treasury shares purchased		_	_	_		_		(200)	(200)		_	(200)
Restricted stock unit distributions		_	(65)	_		_		34	(31)		_	(31)
Restricted stock unit dividends		_	1	(1)		_		_	_		_	_
Cash dividends declared (\$0.43 per share)		_		(94)					(94)			(94)
Balance at December 31, 2021	\$	3	\$ 6,606	\$ 1,514	\$	(592)	\$	(2,535)	\$ 4,996	\$	1	\$ 4,997
Net loss		_	_	(950)		_	_	_	(950)	_	_	(950)
Other comprehensive loss		_	_	_		(36)		_	(36)		_	(36)
Exercise of stock options		_	1	_		_		6	7		_	7
Stock based compensation expense		_	59	_		_		_	59		_	59
Funding of employee stock purchase plan		_	1	_		_		5	6		_	6
Treasury shares purchased		_	_	_		_		(150)	(150)		_	(150)
Restricted stock unit distributions		_	(38)	_		_		25	(13)		_	(13)
Cash dividends declared (\$0.50 per share)		_		(108)		_			(108)			(108)
Balance at December 31, 2022	\$	3	\$ 6,629	\$ 456	\$	(628)	\$	(2,649)	\$ 3,811	\$	1	\$ 3,812
Net loss		_	_	(132)		_	_	_	(132)	_	_	(132)
Other comprehensive loss		_	_	_		(8)		_	(8)		_	(8)
Exercise of stock options		_	(1)	_		_		1	_		_	_
Stock based compensation expense		_	46	_		_		_	46		_	46
Funding of employee stock purchase plan		_	_	_		_		6	6		_	6
Treasury shares purchased		_	_	_		_		(303)	(303)		_	(303)
Restricted stock unit distributions		_	(32)	_		_		23	(9)		_	(9)
Restricted stock unit dividends		_	1	(1)		_		_	_		_	_
Cash dividends declared (\$0.56 per share)		_		(118)		<u> </u>			(118)			(118)
Balance at December 31, 2023	S	3	\$ 6,643	\$ 205	\$	(636)	\$	(2,922)	\$ 3,293	\$	1	\$ 3,294

### DENTSPLY SIRONA INC. AND SUBSIDIARIES CONSOLIDATED STATEMENTS OF CASH FLOWS

(in millions)	Year Ended December 31,							
(iii iiiiiiioiis)		2023	2022	2021				
Cash flows from operating activities:								
Net (loss) income	\$	(132) \$	(950)	\$ 411				
Adjustments to reconcile net (loss) income to net cash provided by operating activities:	Ψ	(132)	, (,50)	Ψ				
Depreciation		132	119	124				
Amortization of intangible assets		211	209	222				
Goodwill impairment		291	1,187					
Indefinite-lived intangible asset impairment		16	100	_				
Deferred income taxes		(130)	(228)	(25)				
Stock based compensation expense		46	59	48				
Restructuring and other costs		33	(10)	(17)				
Equity in earnings from unconsolidated affiliates		4	36	10				
Other non-cash (income) expense		(5)	60	24				
Loss (gain) on sale or disposal of non-strategic businesses and product lines			3	(14)				
Changes in operating assets and liabilities, net of acquisitions:				( )				
Accounts and notes receivable-trade, net		(58)	85	(117)				
Inventories, net		6	(141)	(64)				
Prepaid expenses and other current assets		(58)	(33)	(32)				
Other noncurrent assets		4	1	(10)				
Accounts payable		14	30	(49)				
Accrued liabilities		(16)	4	117				
Income taxes		(11)	(15)	17				
Other noncurrent liabilities		30	1	12				
Net cash provided by operating activities		377	517	657				
Cash flows from investing activities:								
Cash paid for acquisitions of businesses and equity investments, net of cash acquired		_	_	(248)				
Cash received on sale of non-strategic businesses or product lines		13	_	28				
Capital expenditures		(149)	(149)	(142)				
Cash received on derivative contracts		39	13	2				
Proceeds from sale of property, plant and equipment		7	_	_				
Other investing activities, net		1	(2)	2				
Net cash used in investing activities		(89)	(138)	(358)				
Cash flows from financing activities:								
Proceeds from long-term borrowings		_	6	16				
Repayments on long-term borrowings		(7)	(2)	(297)				
Net borrowings (repayments) on short-term borrowings		126	(64)	179				
Proceeds from exercised stock options		_	6	51				
Cash paid for treasury stock		(300)	(150)	(200)				
Cash dividends paid		(116)	(104)	(92)				
Other financing activities, net		(10)	(21)	(36)				
Net cash used in financing activities		(307)	(329)	(379)				
Effect of exchange rate changes on cash and cash equivalents		(12)	(24)	(19)				
Net (decrease) increase in cash and cash equivalents		(31)	26	(99)				
Cash and cash equivalents at beginning of period		365	339	438				
Cash and cash equivalents at end of period	\$	334 \$	365	\$ 339				
·								

Supplemental disclosures of cash flow information:			
Interest paid, net of amounts capitalized	\$ 97 \$	70 \$	64
Income taxes paid, net of refunds	177	122	148
Non-cash investing activities:			
Change in accounts payable related to capital expenditures	\$ 6 \$	(6) \$	19

## DENTSPLY SIRONA INC. AND SUBSIDIARIES

#### NOTES TO CONSOLIDATED FINANCIAL STATEMENTS

### NOTE 1 - SIGNIFICANT ACCOUNTING POLICIES

### **Description of Business**

DENTSPLY SIRONA Inc. ("Dentsply Sirona" or the "Company"), is the world's largest manufacturer of dental products and technologies, with a 137-year history of innovation and service to the dental industry and patients worldwide. The Company's principal product categories include dental consumable products, dental equipment, dental technologies and continence care consumable products. The Company sells its products in over 150 countries under some of the most well-established brand names in the industry.

#### **Basis of Presentation**

The consolidated financial statements include the results of the Company and its wholly-owned subsidiaries. All significant intercompany accounts and transactions are eliminated in consolidation. Certain prior period amounts have been reclassified to conform to current year presentation.

### Use of Estimates

The preparation of financial statements in conformity with accounting principles generally accepted in the United States of America ("U.S. GAAP") requires management to make estimates and assumptions that affect the reported amounts of assets and liabilities and the disclosure of contingent assets and liabilities as of the date of the financial statements and the reported amounts of revenue and expense during the reporting period. Actual results could differ materially from those estimates.

## Cash and Cash Equivalents

Cash and cash equivalents include deposits with banks as well as highly liquid time deposits with original maturities of ninety days or less. The balance as of December 31, 2023 includes \$42 million of cash and cash equivalents located in Russia which is available for use in local operations but limited in its ability to be transferred out of the country due to control measures currently in place by the Russian government.

### **Short-term Investments**

Short-term investments are highly liquid time deposits with original maturities greater than ninety days and with remaining maturities of one year or less.

## Accounts Receivable

The Company recognizes a receivable when it has an unconditional right to payment, which represents the amount the Company expects to collect in a transaction. Payment terms are typically 30 days in the United States but may be longer in markets outside the U.S. In general, contracts containing significant financing components are not material to the Company's financial statements.

The Company establishes an allowance for doubtful accounts based on an estimate of current expected credit losses resulting from the inability of its customers to make required payments. The allowance is determined based on a combination of factors, including the length of time that the receivable is past due, history of write-offs, and the Company's knowledge of circumstances relating to specific customers' ability to meet their financial obligations. The provision for doubtful accounts is included in Selling, general and administrative expenses ("SG&A") in the Consolidated Statements of Operations. For customers on credit terms, the Company performs ongoing credit evaluation of those customers' financial condition and generally does not require collateral from them. See Note 2, Revenue, for additional information on Accounts Receivable.

### Inventories

Inventories are stated at the lower of cost and net realizable value. The cost of inventories is based upon the first-in, first-out method ("FIFO") or average cost methods.

The Company establishes reserves for inventory estimated to be excess, obsolete or unmarketable based upon assumptions about future demand, market conditions, and expiration of products.

### Valuation of Goodwill and Indefinite-Lived and Definite-Lived Intangible Assets

#### Goodwil

Goodwill is the excess of the purchase price over the fair value of identifiable net assets acquired and liabilities assumed in a business combination. Goodwill is not subject to amortization but is tested for impairment at the reporting unit level annually in accordance with U.S. GAAP as of April 1 of each year, or more frequently if events or circumstances indicate that the carrying value of goodwill may be impaired. The Company performs impairment tests by comparing the fair value of each reporting unit to its carrying amount to determine if there is a potential impairment. If the carrying value of a reporting unit with goodwill exceeds its respective fair value, an impairment charge is recognized for the excess amount. Additional information related to the testing for goodwill impairment, including results of the annual test performed as of April 1, 2023 and the interim impairment assessment performed in the third quarter of 2023, is provided in Note 11, Goodwill and Intangible Assets.

## Indefinite-Lived Intangible Assets

Indefinite-lived intangible assets consist primarily of tradenames and trademarks and in-process research and development ("R&D") acquired in business combinations, and these are not subject to amortization. Valuations of indefinite-lived intangibles assets acquired in business combinations are based on information and assumptions available at the time of their acquisition, using income and market approaches to determine fair value. The Company conducts an impairment test in accordance with U.S. GAAP as of April 1 of each year, or more frequently if events or circumstances indicate that the carrying value of indefinite-lived intangible assets may be impaired. Potential impairment is identified by comparing the fair value of an intangible asset to its carrying value. Additional information related to the testing for indefinite-lived intangible asset impairment, including results of the annual test performed as of April 1, 2023 and the interim impairment assessment performed in the third quarter of 2023, is provided in Note 11, Goodwill and Intangible Assets.

## Definite-Lived Intangible Assets

Definite-lived intangible assets primarily consist of patents, tradenames, tradenames, licensing agreements, developed technology, and customer relationships. The valuation of definite-lived intangibles assets acquired in business combinations is based on information and assumptions available at the time of acquisition, using income and market model approaches to determine fair value.

Identifiable definite-lived intangible assets are amortized on a basis that best reflects how their economic benefits are utilized over the life of the asset or on a straight-line basis if not materially different from actual utilization. The useful life is the period over which the asset is expected to contribute to the future cash flows of the Company uses the following useful lives for its definite-lived intangible assets:

Definite-Lived Intangible Asset Type	Useful Life							
Patents	Up to the date the patent expires							
Tradenames and trademarks	Up to 20 years							
Licensing agreements	Up to 20 years							
Customer relationships	Up to 15 years							
Developed technology	Up to 15 years							

When the expected useful life of an intangible is not known, the Company will estimate its useful life based on similar asset or asset groups, any legal, regulatory, or contractual provision that limits the useful life, the effect of economic factors, including obsolescence, demand, competition, and the level of maintenance expenditures required to obtain the expected future economic benefit from the asset

These assets are reviewed for impairment whenever events or circumstances suggest that the carrying amount of the asset may not be recoverable. The Company closely monitors all intangible assets, including those related to new and existing technologies, for indicators of impairment as these assets have more risk of becoming impaired. Impairment is based upon an initial evaluation of the identifiable undiscounted cash flows. If the initial evaluation identifies a potential impairment, a fair value of the asset is determined by using a discounted cash flows valuation. If impaired, the resulting charge reflects the excess of the asset's carrying cost over its fair value.

### Property, Plant and Equipment

Property, plant and equipment are stated at cost, net of accumulated depreciation. Assets acquired through acquisitions are recorded at fair value. The Company capitalizes costs incurred in the development or acquisition of software, whether for internal or external use, and expenses costs incurred in the preliminary project planning stage. Except for leasehold improvements, depreciation and amortization is computed by the straight-line method over the assets estimated useful lives:

Property, Plant and Equipment Assets Type	Useful Life
Buildings	40 years
Machinery and Equipment	4 to 15 years
Capitalized Software	2 to 10 years
Leasehold Improvements	Shorter of the estimated useful life or the term of the lease

Maintenance and repairs are expensed as incurred; replacements and major improvements are capitalized. If events or circumstances exist which suggest that the carrying amount of the asset group may not be recoverable, the identifiable undiscounted cash flows of the asset group are compared to the carrying value of the asset. If the carrying value is in excess of the identifiable undiscounted cash flows, the excess of the asset group's carrying cost over its fair value is recorded as an impairment charge.

#### Leases

The Company leases real estate, automobiles and equipment under various operating and finance leases. The Company determines if an arrangement is a lease or contains a lease at inception. Operating lease right-of-use assets and liabilities are recognized at commencement date based on the present value of lease payments over the lease term. As the implicit rate is not readily determinable in most of the Company's lease agreements, the Company uses its estimated secured incremental borrowing rate, based on the information available, at commencement of the lease to determine the present value of lease payments. Lease expense is recognized on a straight-line basis over the lease term. Leases with an initial term of 12 months or less are not recorded on the balance sheet. Any new real estate and equipment operating lease agreements with lease and non-lease components, are accounted for as a single lease component; auto leases are accounted for as separate lease components.

The Company's leases have remaining lease terms of approximately 1 year to 9 years. Many of the Company's real estate and equipment leases have one or more options to renew, with terms that can extend primarily from 1 year to 3 years, which are not included in the initial lease term until considered reasonably certain of renewal. The Company does not have lease agreements with residual value guarantees, sale-and-leaseback terms, or material restrictive covenants. The Company does not have any material sublease arrangements. See Note 10, Leases for additional information

## **Derivative Financial Instruments**

The Company employs derivative financial instruments to hedge certain anticipated transactions, firm commitments, and assets and liabilities denominated in foreign currencies. Additionally, the Company manages exposures to changes in interest rates by utilizing interest rate swaps that have the effect of converting floating rate debt to fixed rate, or vice versa. The benefit or loss from interest rate swaps is recorded in Interest expense, net in the Company's Consolidated Statements of Operations consistent with the classification of interest expense attributable to the underlying debt.

The Company records all derivative instruments at fair value and changes in fair value are recorded each period in the consolidated statements of operations or accumulated other comprehensive income ("AOCI"). The Company classifies derivative assets and liabilities as current when the remaining term of the derivative contract is one year or less. The Company has elected to classify the cash flows from derivative instruments in the same category as the cash flows from the items being hedged. Should the Company enter into a derivative instrument that includes an other-than-insignificant financing element then all cash flows will be classified as financing activities in the Consolidated Statements of Cash Flows as required by U.S. GAAP. See Note 19, Financial Instruments for additional information on derivative instruments.

## Pension and Other Postemployment Benefits

Some of the employees of the Company and its subsidiaries are covered by government or Company-sponsored defined benefit plans and defined contribution plans. Additionally, certain salaried employee groups in the United States are covered by postemployment healthcare plans. Projected benefit obligations and net periodic costs for Company-sponsored defined benefit and postemployment benefit plans are based on an annual actuarial valuation that includes assessment of key assumptions relating to expected return on plan assets, discount rates, employee compensation increase rates and health care cost trends. Expected return on plan assets, discount rates and health care cost trend assumptions are particularly important when determining the Company's benefit obligations and net periodic benefit costs associated with postemployment benefits. Changes in these assumptions can impact the Company's earnings. In determining the cost of postemployment benefits, certain assumptions are established annually to reflect market conditions and plan experience to appropriately reflect the expected costs as determined by actuaries. These assumptions include medical inflation trend rates, discount rates, employee turnover and mortality rates. The Company predominantly uses liability durations in establishing its discount rates, which are observed from indices of high-grade corporate bond yields in the respective economic regions of the plans. The expected return on plan assets is the weighted average long-term expected return beased upon asset allocations and historic average returns for the markets where the assets are invested, principally in foreign locations. The Company reports the funded status of its defined benefit pension and other postemployment benefit plans on its consolidated balance sheets as a net liability or asset. Additional information related to the impact of changes in these assumptions is provided in Note 17, Benefit Plans.

### Accruals for Self-Insured Losses

The Company maintains insurance for certain risks, including workers' compensation, and is self-insured for employee related healthcare benefits. The Company accrues for the expected costs associated with these risks by considering historical claims experience, demographic factors, severity factors and other relevant information. Costs are recognized in the period the claim is incurred, and the financial statement accruals include an estimate of claims incurred but not yet reported. The Company has stop-loss coverage to limit its exposure to any significant exposure on a per claim basis.

### Litigation

The Company and its subsidiaries, from time to time, are parties to lawsuits arising from operations. The Company records liabilities when a loss is probable and can be reasonably estimated. If these estimates are in the form of ranges, the Company records the liabilities at the most likely outcome within the range. If no point within the range represents a better estimate of the probable loss, then the low point in the range is accrued. The ranges established by management are based on analysis made by internal and external legal counsel who considers the best information known at the time. If the Company determines that a contingency is reasonably possible, it considers the same information to estimate the possible exposure and discloses any material potential liability. These loss contingencies are monitored regularly for a change in fact or circumstance that would require an accrual adjustment. Legal costs related to these lawsuits are expensed as incurred.

### Foreign Currency Translation

The local currency of foreign operations is generally considered to be their functional currency. In the case of operations within highly inflationary economies, which for the Company include Argentina and Turkey, the Company remeasures the financial statements of entities in those countries with the U.S. dollar as the functional currency.

Adjustments resulting from the process of translating the financial statements of entities with foreign functional currencies into U.S. dollars are included in AOCI in the Consolidated Balance Sheets. During the year ended December 31, 2023, the Company had a translation gain of \$78 million and a loss on its loans designated as hedges of net investments of \$29 million. During the year ended December 31, 2022, the Company had a translation loss of \$188 million and a gain on its loans designated as hedges of net investments of \$32 million. During the year ended December 31, 2021, the Company had a translation loss of \$225 million and a gain on its loans designated as hedges of net investments of \$46 million.

Foreign currency gains and losses arising from transactions denominated in a currency other than the functional currency of the entity involved are included within Other expense (income), net in the Consolidated Statements of Operations. During the years ended December 31, 2023, 2022, and 2021, the Company had a net foreign currency gain of \$3 million, loss of \$6 million and gain of \$12 million, respectively.

#### Revenue Recognition

Revenues are derived primarily from the sale of dental equipment and dental and healthcare consumable products. Revenue is measured as the amount of consideration the Company expects to receive in exchange for transferring goods or providing services in accordance with ASC 606-10, Revenues from Contracts with Customers. Revenue is recognized when performance obligations under the terms of a contract with a customer are satisfied; this occurs with the transfer of control of products and services to its customers, which for products generally occurs when title and risk of loss transfers to the customer, and for services generally occurs as the customer receives and consumes the benefit. Sales, value-added, and other taxes collected concurrent with revenue-producing activities are excluded from revenue.

Certain contracts with our customers include promises to transfer multiple products and services to a customer. Determining whether products and services are considered distinct performance obligations that should be accounted for separately may require significant judgment. The Company generally uses an observable price, typically average selling price, to determine the stand-alone selling price for separate performance obligations. The Company determines the stand-alone selling price, based on Company geographic sales locations' database of pricing and discounting practices for the specific product or service when sold separately, and utilizes this data to arrive at average selling prices by product. In cases where an average selling price is not observable, the Company determines the stand-alone selling price using relevant information and applies suitable estimation methods including, but not limited to, the cost plus a margin approach. Revenue is then allocated proportionately, based on the determined stand-alone selling price, to each distinct performance obligation.

The Company exercises judgment in estimating variable consideration, which primarily includes volume discounts, sales rebates, and product returns. The Company adjusts the estimate of revenue at the earlier of when the most likely amount of consideration can be estimated, the amount expected to be received changes, or when the consideration becomes fixed. The Company estimates volume discounts by evaluating specific inputs and assumptions, including the individual customer's historical and estimated future product purchases. Discounts are deducted from revenue at the time of sale or when the discount is offered, whichever is later. In estimating sales rebates, the Company evaluates inputs such as customer-specific trends, terms of the customers' contracted rebate program, historical experience, and the forecasted performance of a customer and their expected level of achievement within the rebate programs. The accruals for these rebate programs are updated as actual results and updated forecasts impact the estimated achievement for customers within the rebate programs. When the Company gives customers the right to return eligible products and receive credit, returns are estimated based on an analysis of historical experience. However, returns of products, excluding warranty-related returns, are not material.

To the extent the transaction price includes variable consideration, the Company applies judgment in constraining the estimated variable consideration due to factors that may cause reversal of cumulative revenue recognized. The Company evaluates constraints based on its historical and projected experience with similar customer contracts.

For most of its products, the Company transfers control and recognizes revenue when products are shipped from the Company's manufacturing facility or warehouse to the customer. For contracts with customers that contain destination shipping terms, revenue is not recognized until the goods are delivered to the agreed upon destination. As such, the Company's performance obligations related to product sales are satisfied at a point in time as this is when the customer obtains the use of and substantially all of the benefit of the product.

The Company recognizes revenue from support and maintenance contracts, extended warranties, and other certain contract performance obligations over time based on the period of the contracts or as the services are performed, as the customer simultaneously receives and consumes the benefits provided by the Company's performance of the services. In general, the total amount of revenue recognized over time is not material to the Company's financial statements.

Depending on the terms of its contracts, the Company may defer the recognition of a portion of revenue on a relative stand-alone selling price basis when certain performance obligations are not yet satisfied. Consideration received from customers in advance of revenue recognition is classified as deferred revenue.

The Company has elected to account for shipping and handling activities as a fulfillment cost within the cost of products sold, and records shipping and handling costs collected from customers in net sales. The Company has adopted one practical expedient: relief from considering the existence of a significant financing component when the payment for the good or service is expected to be one year or less.

Additional information and disclosure regarding revenue recognition is provided in Note 2, Revenue

### **Cost of Products Sold**

Cost of products sold represents costs directly related to the manufacture and distribution of the Company's products, and include costs of raw materials, packaging, direct labor, overhead, shipping and handling, warehousing and the depreciation of manufacturing, warehousing and distribution facilities and amortization of intangible assets. Overhead and related expenses include salaries, wages, employee benefits, utilities, lease costs, maintenance and property taxes.

#### Warranties

The Company provides manufacturer's warranties on certain equipment products. Estimated warranty costs are accrued when sales are made to customers. Estimates for warranty costs are based primarily on historical warranty claim experience. Warranty costs are included in Cost of products sold in the Consolidated Statements of Operations. The Company's warranty expense and warranty accrual were as follows:

	 December 31,					
(in millions)	 2023	2022	2021			
Warranty Expense	\$ 48	\$ 27	\$	44		
Warranty Accrual	24	22		28		

## Selling, General and Administrative Expenses

SG&A represents indirect costs associated with generating revenues and in managing the business of the Company. Such costs include advertising and marketing expenses, salaries, employee benefits, incentive compensation, travel, office expenses, lease costs, amortization of capitalized software developed for internal use, and depreciation of administrative facilities. Advertising costs are expensed as incurred.

### Research and Development Costs

R&D costs, including internal labor costs, material costs, consulting expenses, and certain overheads, such as facilities and information technology costs directly attributable to R&D activities, are expensed in the period in which they are incurred. Software development costs related to software to be sold, leased, or otherwise marketed incurred prior to the attainment of technological feasibility are considered R&D and are expensed as incurred. Once technological feasibility is established, the cost of software developed for external use is capitalized until the product is available for general release to customers. Amortization of these costs are included in Cost of products sold over the estimated life of the products.

#### **Stock Compensation**

Stock-based compensation is measured at the grant date at fair value, and is recognized as an expense over the employee's requisite service period (generally the vesting period of the equity awards). The compensation cost is only recognized for the portion of the awards that are expected to vest.

Stock options granted become exercisable as determined by the grant agreement and expire ten years after the date of grant under these plans. Restricted Stock Units ("RSU") vest as determined by the grant agreement and are subject to a service condition, which requires grantees to remain employed by the Company during the period following the date of grant. Under the terms of the RSUs, the vesting period is referred to as the restricted period. In addition to the service condition, certain granted RSUs are subject to performance requirements that can vary between the first year and up to the final year of the RSU award. If targeted performance is not met the RSU granted is adjusted to reflect the achievement level. Upon the expiration of the applicable restricted period and the satisfaction of all conditions imposed, the restrictions on RSUs will lapse, and shares of common stock will be issued as payment for each vested RSU. Upon death, disability or qualified retirement all awards become immediately exercisable for up to one year. Awards are expensed as compensation over their respective vesting periods or to the eligible retirement date if shorter. The Company records forfeitures on stock-based compensation as the participant terminates rather than estimating forfeitures.

#### Income Taxes

The Company's tax expense includes U.S. and international income taxes plus the provision for U.S. taxes on undistributed earnings of international subsidiaries not considered to be permanently invested. Tax credits and other incentives reduce tax expense in the year the credits are claimed. Certain items of income and expense are not reported in tax returns and financial statements in the same year. The tax effect of such temporary differences is reported as deferred income taxes. Deferred tax assets are recognized if it is more likely than not that the assets will be realized in future years. The Company establishes a valuation allowance for deferred tax assets for which realization is not likely.

The Company applies a recognition threshold and measurement attribute for the financial statement recognition and measurement of a tax position taken or expected to be taken in a tax return. The Company recognizes in the consolidated financial statements the impact of a tax position if that position is more likely than not of being sustained upon examination by the taxing authorities based on the technical merits of the position.

The Company's tax positions are subject to ongoing examinations by the tax authorities. The Company operates within multiple taxing jurisdictions throughout the world and in the normal course of business is examined by taxing authorities in those jurisdictions. Adjustments to the uncertain tax positions are recorded when taxing authority examinations are completed, statutes of limitation are closed, changes in tax laws occur or as new information comes to light regarding to the technical merits of the tax position.

### **Earnings Per Share**

Basic earnings per share are calculated by dividing net earnings attributable to the Company's shareholders by the weighted average number of shares outstanding for the period. Diluted earnings per share is calculated by dividing net earnings attributable to the Company's shareholders by the weighted average number of shares outstanding for the period, adjusted for the effect of an assumed exercise of all dilutive options outstanding at the end of the period, unless the impact of including these options is anti-dilutive.

### **Business Acquisitions**

The Company acquires businesses as well as partial interests in businesses. Acquired businesses are accounted for using the acquisition method of accounting which requires the Company to record assets acquired and liabilities assumed at their respective fair values with the excess of the purchase price over estimated fair values recorded as goodwill.

The Company obtains information during due diligence and through other sources to establish respective fair values. Examples of factors and information that the Company uses to determine the fair values include: tangible and intangible asset valuations and appraisals, and evaluations of existing contingencies, liabilities, and product line information. If the initial valuation for an acquisition is incomplete by the end of the reporting period in which the acquisition occurred, the Company will record provisional estimates in the financial statements. The provisional estimates will be finalized as soon as information becomes available, but not later than one year from the acquisition date.

As part of purchase accounting for acquisitions, the Company values identified intangible assets using an income approach. Technology know-how is valued using an excess earnings method. Tradename and trademark assets are valued using a relief-from-royalty method. Non-compete agreements are valued using a with-and-without method. The Company applies judgment in estimating the fair value of intangible assets acquired, which involves the use of estimates and assumptions with respect to revenue growth rates, EBITDA margin percentages, royalty rate, technology obsolescence factors, useful lives of the assets and discount rates used in computing present values. In addition, the estimates of useful lives of these acquired intangibles are used to calculate depreciation and amortization expense.

For the year ended December 31, 2021, the Company incurred acquisition-related costs of \$8 million, consisting primarily of legal and professional fees, which were recorded in SG&A expenses in the Consolidated Statements of Operations. These costs were not material for the years ended December 31, 2023 and 2022.

### **Investments in Unconsolidated Affiliates**

Investments in non-consolidated affiliates, joint ventures and partnerships where the Company maintains significant influence over an entity but does not have control are accounted for using the equity method. The Company records the carrying value of these investments within other noncurrent assets in the Consolidated Balance Sheets and records the Company's proportional share of the investees' net earnings or losses within other expense (income). Investments in which the Company does not exercise significant influence are recorded at cost, and assessed for any other-than-temporary impairment when events or changes in circumstances indicate the carrying amount of the investment might not be recoverable.

On December 7, 2023, the Company sold its minority interest in a UK-based, privately-held provider of healthcare consumables for \$13 million. Prior to the sale, the Company recorded a loss of \$4 million in Other expense (income), net due to a forfeiture of accumulated earnings on the investment for declining its option to purchase the remaining ownership interest.

The Company's equity-method net losses were \$4 million, \$36 million, and \$10 million for the years ended December 31, 2023, 2022, and 2021 respectively. Loss from equity method investments for the year ended December 31, 2022 includes \$36 million recorded in Other expense (income), net in the Consolidated Statements of Operations for a write-off of the Company's ownership position in a privately-held dental investment company following impairment of underlying investments held by the investment company and the Company's determination that the remaining investment is not recoverable.

### **Noncontrolling Interests**

The Company reports noncontrolling interest ("NCI") in a subsidiary as a separate component of Equity in the Consolidated Balance Sheets. Additionally, the Company reports the portion of net income (loss) and comprehensive income (loss) attributed to the Company and NCI separately in the Consolidated Statements of Operations, and in the Consolidated Statements of Comprehensive Income.

### Segment Reporting

The Company has numerous operating businesses covering a wide range of products and geographic regions, primarily serving the professional dental market and to a lesser extent the consumable medical device market. The Company has four reportable segments and a description of the activities within these segments is included in Note 6, Segment and Geographic Information.

### Fair Value Measurement

## Recurring Basis

The Company records certain financial assets and liabilities at fair value in accordance with the accounting guidance, which defines fair value as the exchange price that would be received for an asset or paid to transfer a liability (an exit price) in the principal or most advantageous market for the asset or liability in an orderly transaction between market participants on the measurement date in current markets. The accounting guidance establishes a hierarchical disclosure framework associated with the level of pricing observability utilized in measuring financial instruments at fair value. The three broad levels defined by the fair value hierarchy are as follows:

- Level 1 Quoted prices are available in active markets for identical assets or liabilities as of the reported date.
- Level 2 Pricing inputs are other than quoted prices in active markets, which are either directly or indirectly observable as of the reported date. These financial instruments include derivative instruments whose fair value have been derived using a model where inputs to the model are directly observable in the market or can be derived principally from, or corroborated by observable market data.
- Level 3 Instruments that have little to no pricing observability as of the reported date. These financial instruments do not have two-way markets and are measured using management's best estimate of fair value, where the inputs into the determination of fair value require significant management judgment or estimation.

The degree of judgment utilized in measuring the fair value of certain financial assets and liabilities generally correlates to the level of pricing observability. Pricing observability is impacted by a number of factors, including the type of financial instrument. Financial assets and liabilities with readily available active quoted prices or for which fair value can be measured from actively quoted prices generally will have a higher degree of pricing observability and a lesser degree of judgment utilized in measuring fair value. Conversely, financial assets and liabilities rarely traded or not quoted will generally have less, or no pricing observability and a higher degree of judgment utilized in measuring fair value.

The Company primarily applies the market approach for recurring fair value measurements and endeavors to utilize the best available information. Accordingly, the Company utilizes valuation techniques that maximize the use of observable inputs and minimize the use of unobservable inputs. Additionally, the Company considers its credit risks and its counterparties' credit risks when determining the fair values of its financial assets and liabilities. The Company records its derivatives and contingent considerations on a recurring fair value basis.

The Company believes the carrying amounts of cash and cash equivalents, accounts receivable (net of allowance for doubtful accounts), prepaid expenses and other current assets, accounts payable, accrued liabilities, income taxes payable and notes payable approximate fair value due to the short-term nature of these instruments. The Company has presented the required disclosures in Note 20, Fair Value Measurement.

### Non-Recurring Basis

When events or circumstances require an asset or liability to be measured at fair value that otherwise is generally recorded based on another valuation method, such as, net realizable value, the Company will utilize the valuation techniques described above. The Company records its business combinations and impairments on a non-recurring basis.

### Recently Adopted Accounting Pronouncements

In October 2021, the Financial Accounting Standards Board ("FASB") issued ASU No. 2021-08, "Business Combinations (Topic 805): Accounting for Contract Assets and Contract Liabilities from Contracts with Customers," which requires contract assets and contract liabilities acquired in a business combination to be recognized and measured by the acquirer on the acquisition date in accordance with ASC 606, Revenue from Contracts with Customers, as if it had originated the contracts. The new standard requirement to measure contract assets and contract liabilities acquired in a business combination at fair value differs from the current approach. The amendments in this update were effective for the fiscal years and interim periods ending after December 31, 2022. The Company adopted this accounting standard on January 1, 2023. The adoption of this standard did not materially impact the Company's consolidated financial statements or related disclosures.

### **Accounting Pronouncements Not Yet Adopted**

In November 2023, the FASB issued ASU No. 2023-07, "Segment Reporting (Topic 280): Improvements to Reportable Segment Disclosures", which requires public entities to disclose information about significant expenses in their reportable segment results on both an interim and annual basis. Public entities are required to disclose significant expense categories and amounts for each reportable segment. Significant expense categories are derived from expenses that are regularly reported to an entity's chief operating decision-maker ("CODM") and included in a segment's reported measures of profit or loss. Public entities are also required to disclose the title and position of the CODM and explain how the CODM uses the reported measures of profit or loss to assess segment performance. This standard is effective for fiscal years beginning after December 15, 2023, and interim periods within fiscal years beginning after December 15, 2024, early adoption is permitted and should be applied retrospectively for all prior periods presented in the consolidated financial statements. The Company is currently evaluating the impact on its consolidated financial statements and related disclosures.

In December 2023, the FASB issued ASU No. 2023-09, "Income Taxes (Topic 740): Improvements to Income Tax Disclosures", which requires public entities to disclose additional income tax information, primarily related to the rate reconciliation and income taxes paid on an annual basis. The amendment in the ASU is intended to enhance the transparency and decision usefulness of income tax disclosures. The amendments in this update are effective for annual periods beginning after December 15, 2024, early adoption is permitted and should be applied prospectively. The Company is currently evaluating the impact on its consolidated financial statements and related disclosures.

# NOTE 2 - REVENUE

Revenues are derived primarily from the sale of dental equipment and dental and healthcare consumables products. Revenues are measured as the amount of consideration the Company expects to receive in exchange for transferring goods or providing services. For a description of the products and services provided within each of the Company's four reportable segments see Note 6, Segment and Geographic Information.

Net sales disaggregated by product category were as follows:

(in millions)	 2023		2022		2021
Equipment & Instruments	\$ 628	\$	678	\$	728
CAD/CAM	541		541		620
Connected Technology Solutions	\$ 1,169	\$	1,219	\$	1,348
Essential Dental Solutions	\$ 1,468	\$	1,427	\$	1,516
Orthodontics	\$ 339	\$	297	\$	273
Implants & Prosthetics	701		709		791
Orthodontic and Implant Solutions	\$ 1,040	\$	1,006	\$	1,064
Wellspect Healthcare	\$ 288	\$	270	\$	303
Total net sales	\$ 3,965	\$	3,922	\$	4,231
	 	_			

Net sales disaggregated by geographic region were as follows:

	Year Ended December 31,									
(in millions)		2023		2022		2021				
United States	\$	1,437	\$	1,392	\$	1,480				
Europe		1,550		1,559		1,675				
Rest of World		978		971		1,076				
Total net sales	\$	3,965	\$	3,922	\$	4,231				

## **Contract Assets and Liabilities**

The Company generally does not have contract assets in the course of its business. Contract liabilities, which represent billings in excess of revenue recognized, are primarily related to advanced billings for customer aligner treatment where the performance obligation has not yet been fulfilled. The Company had deferred revenue of \$91 million and \$57 million recorded in Accrued liabilities and Other noncurrent liabilities, respectively, in the Consolidated Balance Sheets at December 31, 2023. The Company had deferred revenue of \$91 million and \$27 million recorded in Accrued liabilities and Other noncurrent liabilities, respectively, in the Consolidated Balance Sheets at December 31, 2022. The Company recognized \$68 million of revenue during the twelve months ended December 31, 2022 which was previously deferred as of December 31, 2022. The Company recognized \$59 million of revenue during the twelve months ended December 31, 2022 which was previously deferred as of December 31, 2021. The Company expects to recognize a significant majority of the deferred revenue within the next twelve months.

## Allowance for Doubtful Accounts

Accounts and notes receivable-trade, net are stated net of allowances for doubtful accounts and trade discounts, which were \$17 million and \$14 million at December 31, 2023 and 2022, respectively. For the years ended December 31, 2023 and 2022, changes to the provision for doubtful accounts including write-offs of accounts receivable that were previously reserved were insignificant. Changes to this provision are included in Selling, general, and administrative expenses in the Consolidated Statements of Operations.

## NOTE 3 - STOCK COMPENSATION

The Company maintains the 2016 Omnibus Incentive Plan (the "Plan") under which it may grant non-qualified stock options ("NQSOs"), incentive stock options, restricted stock, RSUs and stock appreciation rights, collectively referred to as "Awards." Awards are granted at exercise prices that are equal to the closing stock price on the date of grant. The Company authorized grants under the Plan of 25 million shares of common stock, plus any unexercised portion of canceled or terminated stock options granted under the legacy DENTSPLY International Inc. 2010 and 2002 Equity Incentive Plans, as amended, and under the legacy Sirona Dental Systems, Inc. 2015 and 2006 Equity Incentive Plans, as amended. Each restricted stock and RSU issued is counted as a reduction of 3.09 shares of common stock available to be issued under the Plan. No key employee may be granted awards in excess of 1 million shares of common stock in any calendar year. The number of shares available for grant under the 2016 Plan at December 31, 2023 is 12 million.

The amounts of stock compensation expense recorded in the Company's Consolidated Statements of Operations for the years ended December 31, 2023, 2022 and 2021 were as follows:

	Year Ended December 31,									
(in millions)	2023			2022		2021				
Cost of products sold	\$	4	\$	3	\$	3				
Selling, general, and administrative expense		36		53		44				
Research and development expense		4		3		2				
Restructuring and other costs		2		_		_				
Total stock based compensation expense	\$	46	\$	59	\$	49				
Related deferred income tax benefit	\$	8	\$	7	\$	6				

The Company uses the Black-Scholes option-pricing model to estimate the fair value of each option awarded. The average assumptions used to determine compensation cost for the Company's NQSOs issued were as follows:

	Year Ended December 31,						
		2023		2022	2021		
Weighted average fair value per share	\$	12.64	\$	14.06	\$ 15.90		
Expected dividend yield		1.45 %		1.09 %	0.68 %		
Risk-free interest rate		4.27 %		2.23 %	0.79 %		
Expected volatility		35.8 %		32.7 %	31.5 %		
Expected life (years)		4.76		5.20	5.08		

The total intrinsic value of options exercised for the year ended December 31, 2023 was insignificant. The total intrinsic value of options exercised for the years ended December 31, 2022 and 2021 was \$1 million and \$16 million, respectively.

The NQSO transactions for the year ended December 31, 2023 were as follows:

		Outstanding			Exercisable					t		
(in millions, except per share amounts)	Shares	Weighted Average Exercise Price	Aggregate Intrinsic Value	Shares	Weighted Average Exercise Price	Aggregate Intrinsic Value	Share	S	_	Weighted Average Exercise Price		Aggregate Intrinsic Value
December 31, 2022	3.0	\$ 51.64	\$ _	1.9	\$ 52.43	\$ _		1.1	\$	50.21	\$	_
Granted	0.7	38.67										
Exercised	_	39.77										
Cancelled	(0.7)	51.08										
Forfeited	(0.4)	52.10										
December 31, 2023	2.6	\$ 48.11	\$ 1	1.6	\$ 52.55	\$ _		1.0	\$	41.41	\$	1

There were 1 million NQSOs unvested at December 31, 2023. The remaining unamortized compensation cost related to NQSOs is \$9 million, which will be expensed over the weighted average remaining vesting period of the options, which is 2.0 years.

The weighted average remaining contractual term of all outstanding options, exercisable options and options expected to vest are 5.7 years, 3.6 years and 8.8 years, respectively.

Information about NQSOs outstanding for the year ended December 31, 2023 were as follows:

		Outstanding		Exerc	isable
Range of Exercise Prices (in millions, except per share amounts and life)	Number Outstanding at December 31, 2023	Weighted Average Remaining Contractual Life (in years)	Weighted Average Exercise Price	Number Exercisable at December 31, 2023	Weighted Average Exercise Price
30.01 - 40.00	0.8	9.1	\$ 37.13	_	\$ 30.97
40.01 - 50.00	0.6	3.7	47.32	0.6	47.50
50.01 - 60.00	0.9	4.7	55.29	0.7	55.44
60.01 - 70.00	0.3	2.5	62.33	0.3	62.29
	2.6			1.6	

The unvested RSU transactions for the year ended December 31, 2023 were as follows:

	Unvested Restri	cted Stock Units
(in millions, except per share amounts)	Shares	Weighted Average Grant Date Fair Value
Unvested at December 31, 2022	4.4	\$ 45.63
Granted	1.7	40.91
Vested	(0.8)	40.04
Forfeited	(1.7)	49.19
Unvested at December 31, 2023	3.6	\$ 42.95

The weighted average grant date fair value of RSUs granted for the years ended December 31, 2022 and 2021 were \$39.73 and \$63.61, respectively. The unamortized compensation cost related to RSUs is \$57 million, which will be expensed over the remaining weighted average restricted period of the RSUs, which is 1.9 years.

The total fair value of shares vested for the years ended December 31, 2023, 2022 and 2021 was \$42 million, \$49 million and \$76 million, respectively.

# NOTE 4 - EARNINGS PER COMMON SHARE

The computation of basic and diluted earnings (loss) per common share for the years ended December 31 were as follows:

Basic Earnings (Loss) Per Common Share	2023	2022	2021
(in millions, except per share amounts)	 2023	2022	 2021
Net (loss) income attributable to Dentsply Sirona	\$ (132)	\$ (950	\$ 411
Weighted average common shares outstanding	 212.0	215.5	 218.4
Earnings (loss) per common share - basic	\$ (0.62)	\$ (4.41)	\$ 1.88
Diluted Earnings (Loss) Per Common Share			
(in millions, except per share amounts)	 2023	2022	 2021
Net (loss) income attributable to Dentsply Sirona	\$ (132)	\$ (950	\$ 411
Weighted average common shares outstanding	212.0	215.5	218.4
Incremental weighted average shares from assumed exercise of dilutive options from stock-based compensation awards	_	_	1.8
Total weighted average diluted shares outstanding	212.0	215.5	 220.2
Earnings (loss) per common share - diluted	\$ (0.62)	\$ (4.41	\$ 1.87
Weighted average shares excluded from diluted common shares outstanding due to reported net loss	1.1	0.5	_
Weighted average shares excluded from diluted common shares outstanding due to antidilutive nature	3.0	3.6	1.0

## NOTE 5 - COMPREHENSIVE (LOSS) INCOME

AOCI includes cumulative foreign currency translation adjustments related to consolidation of the Company's foreign subsidiaries, fair value adjustments related to the Company's derivative financial instruments, and actuarial gains and losses related to the Company's pension plans. These changes are recorded in AOCI net of tax. For the years ended December 31, 2023, 2022 and 2021, these tax adjustments were \$166 million, \$100 million and \$168 million, respectively, primarily related to foreign currency translation adjustments.

The cumulative foreign currency translation adjustments included translation losses of \$360 million and \$438 million at December 31, 2023 and 2022, respectively, and included losses of \$113 million and \$84 million, at December 31, 2023 and 2022, respectively, on loans designated as hedges of net investments.

Changes in AOCI, net of tax, by component for the years ended December 31, 2023 and 2022 were as follows:

(in millions)		Foreign Currency Translation Gain (Loss)	(	Gain (Loss) on Cash Flow Hedges		Gain (Loss) on Net Investment and Fair Value Hedges	Pe	nsion Liability Gain (Loss)		Total
Balance, net of tax, at December 31, 2022	\$	(522)	\$	(17)	\$	(73)	\$	(16)	\$	(628)
Other comprehensive income (loss) before reclassifications and tax impact		2		_		(45)		(34)		(77)
Tax benefit		47		_		11		8		66
Other comprehensive income (loss), net of tax, before reclassifications	\$	49	\$		\$	(34)	\$	(26)	\$	(11)
Amounts reclassified from accumulated other comprehensive income, net of tax		_		4		_		(1)		3
Net increase (decrease) in other comprehensive income		49		4		(34)		(27)		(8)
Balance, net of tax, at December 31, 2023	\$	(473)	\$	(13)	\$	(107)	\$	(43)	\$	(636)
(in millions)	_	Foreign Currency Translation Gain (Loss)	C	Gain (Loss) on Cash Flow Hedges		Gain (Loss) on Net Investment and Fair Value Hedges	Pei	nsion Liability Gain (Loss)		Total
Balance, net of tax, at December 31, 2021	\$	(366)	\$	(16)	\$	(103)	¢	(107)	\$	(592)
04 1 1 4 1 1 1 1 1 1 1 1 1 1 1 1 1 1 1 1					Ψ		Ψ	(107)		
Other comprehensive (loss) income before reclassifications and tax impact		(127)		(1)	Ψ	39	Φ	116		27
		(127) (29)		(1)	Ψ	` '	Ψ	, ,	_	27 (68)
impact	\$			(1) — (1)		39 (9)	\$	116 (30)	\$	=-
impact Tax expense	\$	(29)				39 (9)		116 (30)		(68)
impact Tax expense Other comprehensive (loss) income, net of tax, before reclassifications Amounts reclassified from accumulated other comprehensive income,	\$	(29)				39 (9)		116 (30)		(68)

Reclassification out of AOCI to the Consolidated Statements of Operations for the years ended December 31, 2023, 2022 and 2021 were as follows:

	Amounts Reclassified from AOCI						
		Year Ended December 31,				Affected Line Item in the	
(in millions)		2023		2022		2021	Consolidated Statements of Operations
Gain (Loss) on derivative financial instruments:							
Interest rate swaps	\$	(3)	\$	(3)	\$	(4) 1	interest expense, net
Foreign exchange forward contracts		(1)		3		(3)	Cost of products sold
Net loss before tax	\$	(4)	\$		\$	(7)	
Tax impact		_		_		— (	Benefit) provision for income taxes
Net loss after tax	\$	(4)	\$	_	\$	(7)	
		,	,	,			
Amortization of defined benefit pension and other postem	ployment l	benefit items:					
Amortization of prior service benefits	\$	1	\$	1	\$	1 (	a)
Amortization of net actuarial losses		_		(8)		(12) (	a)
Net income (loss) before tax	\$	1	\$	(7)	\$	(11)	
Tax impact		_		2		3 (	Benefit) provision for income taxes
Net income (loss) after tax	\$	1	\$	(5)	\$	(8)	
Total reclassifications for the period	\$	(3)	\$	(5)	\$	(15)	

<sup>(</sup>a) These AOCI components are included in the computation of net periodic benefit cost for the years ended December 31, 2023, 2022 and 2021, respectively.

### NOTE 6 - SEGMENT AND GEOGRAPHIC INFORMATION

Effective April 1, 2023 the Company realigned its reporting structure due to certain organizational changes. The Company realigned its reportable segments to reflect changes in how the Company manages its operations, specifically the level at which its chief operating decision maker ("CODM") regularly reviews operating results and allocates resources. As a result, the reportable segments changed from Technology & Equipment and Consumables to (i) Connected Technology Solutions, (ii) Essential Dental Solutions, (iii) Orthodontic and Implant Solutions, and (iv) Wellspect Healthcare.

The Company has four operating segments that are organized primarily by product. They generally have overlapping geographical presence, customer bases, distribution channels, and regulatory oversight with the exception of Wellspect Healthcare, which has a more discrete market and regulatory environment specific to the industry for medical devices. These operating segments which also form the Company's reportable segments, are identified in accordance with how the Company's CODM regularly reviews financial results and uses this information to evaluate the Company's performance and allocate resources.

The Company evaluates performance of the segments based on the net sales and adjusted operating income. Segment adjusted operating income is defined as operating income before income taxes and before certain corporate headquarters unallocated costs, goodwill and intangible asset impairments, restructuring and other costs, interest expense, net, other expense (income), net, amortization of intangible assets and depreciation resulting from the fair value step-up of property, plant, and equipment from business combinations. Asset and other balance sheet information are not reported to the CODM.

A description of the products and services provided within each of the Company's four reportable segments is provided below.

#### Connected Technology Solutions

This segment includes the design, manufacture and sales of the Company's dental technology and equipment products. These products include the Equipment & Instruments and CAD/CAM product categories.

### Equipment & Instruments

The Equipment & Instruments product category consists of basic and high-tech dental equipment such as imaging equipment, motorized dental handpieces, treatment centers, and other instruments for dental practitioners and specialists. Imaging equipment serves as a key point of entry to the Company's digital workflow offerings and consists of a broad range of diagnostic imaging systems for 2D or 3D, panoramic, and intraoral applications, as well as cone-beam computed tomography systems ("CBCT"). Treatment centers comprise a broad range of products from basic dental chair-based units with integrated diagnostic, hygienic and ergonomic functionalities, as well as specialist centers used in preventive treatment and for training purposes. This product group also includes other lab equipment, such as amalgamators, mixing machines and porcelain furnaces.

### CAD/CAM

Dental CAD/CAM technologies are products designed for dental offices to support numerous digital workflows for procedures such as dental restorations through integrations with DS Core, our cloud-based platform. This product category includes intraoral scanners, 3-D printers, mills, and certain software and services, as well as a full-chairside economical restoration of esthetic ceramic dentistry offering called CEREC. A full-chairside offering enables dentists to practice same day or single visit dentistry.

### **Essential Dental Solutions**

This segment includes the development, manufacture and sales of the Company's value-added endodontic, restorative, and preventive consumable products and small equipment used in dental offices for the treatment of patients. Offerings in this segment also include specialized treatment products including products used in the creation of dental appliances.

Essential Dental Solutions products are designed to operate in an integrated system to provide solutions for high-tech dental procedures. The endodontic products include motorized endodontic handpieces, files, sealers, irrigation needles and other tools or single-use solutions which support root canal procedures. The restorative products include dental ceramics and other materials used in prosthetic restorations including crowns and veneers.

The preventive products include small equipment products such as curing light systems, dental diagnostic systems and ultrasonic scalers and polishers, as well as other dental supplies including dental anesthetics, prophylaxis paste, dental sealants and impression materials.

#### Orthodontic and Implant Solutions

This segment includes the design, manufacture, and sales of the Company's various digital implant systems and innovative dental implant products, digital dentures and dental professional directed aligner solutions. Offerings in this segment also include application of our digital services and technology, including those provided by DS Core, our cloud-based platform.

### Orthodontics

The Orthodontics product category includes SureSmile, an aligner solution provided through clinician offices, and Byte, a direct-to-consumer aligner solution. The Orthodontics product category also includes a High Frequency Vibration technology device known as VPro or as HyperByte within Byte's product offering, as well as the new SureSmile Simulator which uses intraoral scanners and our DS Core platform to create a 3D visualization of patient outcomes. SureSmile aligner solutions include whitening kits and retainers. Byte aligner solutions include Byte Plus with in-office intraoral scanning for treatment planning. The aligner offerings also include software technology that enables aligner treatment planning and seamless connectivity of a digital workflow from diagnostics through treatment delivery.

## Implants & Prosthetics

The Implants & Prosthetics product category includes technology to support the Company's digital workflows for implant systems, a portfolio of innovative dental implant products, digital dentures, crown and bridge porcelain products, bone regenerative and restorative solutions, treatment planning software and educational programs. The Implants & Prosthetics product category is supported by key technologies including custom abutments, advanced tapered immediate load screws and regenerative bone growth factor. Offerings in this category also include dental prosthetics such as artificial teeth and precious metal dental alloys.

## Wellspect Healthcare

This segment includes the design, manufacture, and sales of the Company's innovative continence care solutions for both urinary and bowel management. This category consists mainly of urology catheters and other healthcare-related consumable products.

The Company's segment information for the years ended December 31 was as follows:

Net Sales	Year Ended December 31,						
(in millions)		2023		2022		2021	
Connected Technology Solutions	\$	1,169	\$	1,219	\$	1,348	
Essential Dental Solutions		1,468		1,427		1,516	
Orthodontic and Implant Solutions		1,040		1,006		1,064	
Wellspect Healthcare		288		270		303	
Total net sales	\$	3,965	\$	3,922	\$	4,231	

Depreciation and Amortization	Year Ended December 31,					
(in millions)		2023		2022		2021
Connected Technology Solutions	\$	176	\$	172	\$	185
Essential Dental Solutions		33		31		41
Orthodontic and Implant Solutions		97		90		83
Wellspect Healthcare		18		21		24
All Other (a)		19		14		14
Total	\$	343	\$	328	\$	347

(a) Includes amounts recorded at corporate headquarters.

Segment Adjusted Operating Income	Year Ended December 31,						
(in millions)	 2023	2022	2021				
Connected Technology Solutions	\$ 101	\$ 161	\$ 267				
Essential Dental Solutions	478	467	511				
Orthodontic and Implant Solutions	156	193	217				
Wellspect Healthcare	87	73	87				
Segment adjusted operating income	\$ 822	\$ 894	\$ 1,082				
Reconciling items (income) expense:							
All other (a)	319	318	229				
Goodwill and intangible asset impairments	307	1,287	_				
Restructuring and other costs	67	14	17				
Interest expense, net	81	65	49				
Other expense (income), net	9	53	14				
Amortization of intangible assets	211	209	222				
Depreciation resulting from the fair value step-up of property, plant, and equipment from business combinations	3	3	6				
(Loss) income before income taxes	\$ (175)	\$ (1,055)	\$ 545				

(a) Includes the results of unassigned corporate headquarters costs.

## Geographic Information

The following tables set forth information about the Company's significant operations by geographic areas, for the years ended December 31, 2023, 2022, and 2021. Net sales reported below represent revenues from external customers in those respective countries based on the destination of shipments.

Year Ended December 31

	feat Ended December 31,					
(in millions)		2023		2022		2021
Net sales						
United States	\$	1,437	\$	1,393	\$	1,484
Germany		431		447		482
Other Foreign		2,097		2,082		2,265
Total net sales	\$	3,965	\$	3,922	\$	4,231

Property, plant and equipment, net, represents those long-lived assets held by the operating businesses located in the respective geographic areas.

	Year Ended December 31,					
(in millions)		2023		2021		
Property, plant, and equipment, net						
United States	\$	194	\$ 174	\$ 166		
Germany		260	275	309		
Sweden		105	98	107		
Other Foreign		241	214	191		
Total property, plant, and equipment, net	\$	800	\$ 761	\$ 773		

# **Product and Customer Information**

For information on the Company's net sales by product category comprising each of the reportable segments, see Note 2, Revenue.

## Concentration Risk

 $Customers\ that\ accounted\ for\ 10\%\ or\ more\ of\ net\ sales\ or\ accounts\ receivable\ for\ the\ years\ ended\ December\ 31,\ 2023\ and\ 2022\ were\ as\ follows:$ 

		Year Ended December 31,							
	20	023	2022						
	% of net sales	% of accounts receivable	% of net sales	% of accounts receivable					
Henry Schein, Inc.	14 %	11 %	11 %	15 %					
Patterson Companies, Inc.	N/A	10 %	N/A	12 %					

For the year ended December 31, 2021, no customer accounted for 10% or more of consolidated net sales or consolidated accounts receivable.

# NOTE 7 - OTHER EXPENSE (INCOME), NET

Other expense (income), net, were as follows:

	Year Ended December 31,						
(in millions)		2023	202	2		2021	
Foreign exchange transaction (gain) loss	\$	(3)	\$	6	\$	(	(12)
Other expense (income), net		12		47			14
Total other expense (income), net	\$	9	\$	53	\$		2

The Company's equity-method net losses were \$4 million, \$36 million, and \$10 million for the years ended December 31, 2023, 2022, and 2021, respectively. Loss from equity method investments for the year ended December 31, 2022 includes \$36 million recorded in Other expense (income), net in the Consolidated Statements of Operations for a write-off of the Company's ownership position in a privately-held dental investment company following impairment of underlying investments held by the investment company and the Company's determination that the remaining investment is not recoverable.

On February 1, 2021, the Company disposed of an investment casting business previously included as part of the former Consumables segment in exchange for a cash receipt of \$19 million. The divestiture resulted in a pre-tax gain of \$13 million recorded in Other expense (income), net in the Consolidated Statements of Operations for the year ended December 31, 2021.

# NOTE 8 - INVENTORIES, NET

Inventories, net were as follows:

		Year Ended December 31,				
(in millions)	20	23	202	2		
Raw materials and supplies	\$	185	\$	169		
Work-in-process		77		77		
Finished goods		362		381		
Inventories, net	\$	624	\$	627		

The Company's inventory reserve was \$107 million and \$83 million at December 31, 2023 and 2022, respectively. Inventories are stated at the lower of cost and net realizable value.

# NOTE 9 - PROPERTY, PLANT AND EQUIPMENT, NET

Property, plant and equipment, net, were as follows:

	Year Ended December 31,		
(in millions)	 2023	2022	
Land	\$ 49 \$	48	
Buildings and improvements	568	546	
Machinery and equipment	964	963	
Capitalized software	446	400	
Construction in progress	138	116	
	\$ 2,165 \$	2,073	
Less: Accumulated depreciation and amortization	1,365	1,312	
Property, plant and equipment, net	\$ 800 \$	761	

# NOTE 10 - LEASES

The net present value of finance and operating lease right-of-use assets and liabilities were as follows:

		Year Ended December 31,				
Location in the Consolidated Balance Sheets		2023	2022			
Droporty plant and againment not	•	1 ¢	1			
	3		200			
Operating lease right-or-use assets, het	•					
	2	1/9 \$	201			
Notes payable and current portion of long-term debt	\$	\$	1			
Accrued liabilities		56	54			
Long-term debt		1	1			
Operating lease liabilities		125	149			
	\$	182 \$	205			
		4.2 %	3.5 %			
		3.9 %	3.5 %			
in years						
		5.2	4.			
		4.5	5.			
	Property, plant, and equipment, net Operating lease right-of-use assets, net  Notes payable and current portion of long-term debt Accrued liabilities  Long-term debt Operating lease liabilities	Property, plant, and equipment, net Operating lease right-of-use assets, net  Notes payable and current portion of long-term debt Accrued liabilities  Long-term debt Operating lease liabilities  \$	Location in the Consolidated Balance Sheets   2023			

The lease cost recognized in the Consolidated Statements of Operations were as follows:

	Year Ended December 31,					
(in millions)	 2023 2	022				
Operating lease cost	\$ 67 \$	68				
Short-term lease cost	_	1				
Variable lease cost	15	12				
Total lease cost	\$ 82 \$	81				

The contractual maturity dates of the remaining lease liabilities as of December 31, 2023 were as follows:

(in millions)	Finance I	Leases	Operating Leases	Total
2024	\$	— \$	62	\$ 62
2025		1	45	46
2026		_	32	32
2027		_	21	21
2028		_	16	16
2029 and beyond		_	23	23
Total lease payments	\$	1 \$	199	\$ 200
Less imputed interest		_	18	18
Present value of lease liabilities	\$	1 \$	181	\$ 182

The supplemental cash flow information for leases were as follows:

		Year Ended	December 31,	
(in millions)	2	023 2	022	2021
Cash paid for amounts included in the measurement of lease liabilities:				
Operating cash flows paid for operating leases	\$	68 \$	66 \$	65
Right-of-use assets obtained in exchange for new lease liabilities:				
Finance leases	\$	— \$	— \$	1
Operating leases		36	57	79

### NOTE 11 - GOODWILL AND INTANGIBLE ASSETS

The Company assesses both goodwill and indefinite-lived intangible assets for impairment annually as of April 1 or more frequently if events or changes in circumstances indicate the asset might be impaired.

On April 1, 2023, the Company realigned its reporting units due to a change in organizational structure. Reporting units under the former structure were tested for impairment prior to the realignment, and no impairment was identified.

As a result of the realignment, the Company reallocated its goodwill to align its new reporting units which resulted from the change in its operating segments. Goodwill was reassigned to each of the new reporting units using a relative fair value approach. The Company assessed the goodwill of the new reporting units and its indefinite-lived intangible assets for impairment as of April 1, 2023. Based on this test, it was determined that the fair values of its reporting units and indefinite-lived intangible assets more likely than not exceeded their carrying values, resulting in no impairment.

For both the former and new structure goodwill impairment tests as of April 1, 2023, the fair values of reporting units were computed using a discounted cash flow model with inputs developed using both internal and market-based data.

### Third Quarter 2023 Impairment

In the quarter ended September 30, 2023, the Company identified indicators of a more likely than not impairment related to its Connected Technology Solutions reporting unit, which comprises all the Connected Technology Solutions segment. The decline in fair value for this reporting unit was driven by adverse macroeconomic factors because of weakened demand, particularly in European markets, and increased discount rates. Core underlying market interest rates, which serve as the basis for the discount rate assumptions in our impairment models, rose by approximately 110 bps between the annual impairment test and the interim test during the third quarter of 2023. These factors contributed to reduced forecasted revenues, lower operating margins, and reduced expectations for future cash flows in the near term, particularly in relation to demand for products which are commonly financed by end customers and are therefore adversely impacted by an environment of higher interest rates. The higher inflationary environment has also impacted the discretionary spending behavior of our customers more generally, further reducing global demand for certain products in favor of lower cost options. As such, an impairment test was performed in the third quarter of 2023 (the "third quarter test").

During the third quarter test, the fair value of the Connected Technology Solutions reporting unit was computed using a discounted cash flow model with inputs developed using both internal and market-based data. The discounted cash flow model uses ten-year forecasted cash flows plus a terminal value based on capitalizing the last period's cash flows using a perpetual growth rate. Significant assumptions used in the discounted cash flow model included, but were not limited to, a discount rate of 11.5%, revenue growth rates (including perpetual growth rates), and operating margin percentages of the reporting unit's business. As a result, the Company recorded a pre-tax goodwill impairment charge for the three months ended September 30, 2023 related to the Connected Technology Solutions reporting unit of \$291 million, resulting in a full write-off of the remaining goodwill balance for the Connected Technology Solutions segment. This charge was recorded in Goodwill and intangible asset impairment in the Consolidated Statement of Operations.

Additionally, in conjunction with the third quarter test, the Company tested the long-lived intangible assets related to the businesses within the Connected Technology Solutions reporting unit within the Connected Technology Solutions segment for impairment. The Company also identified an indicator of impairment for the indefinite-lived intangible assets within the Implants & Prosthetics reporting unit within the Orthodontic and Implant Solutions segment, and determined certain tradenames and trademarks were impaired. These indefinite-lived intangible assets were evaluated for impairment using an income approach, specifically a relief from royalty method. Significant assumptions used in the relief from royalty method included, but were not limited to, discount rates (ranging from 11.5% to 16.5%) revenue growth rates (including perpetual growth rates), and royalty rates. As a result, the Company recorded indefinite-lived intangible asset impairment charges of \$14 million and \$2 million for the Connected Technology Solutions and Orthodontic and Implant Solutions segments, respectively, for the three months ended September 30, 2023. The impairment charge was primarily driven by macroeconomic factors such as weakened demand, higher cost of capital, and cost inflation, which are contributing to reduced forecasted revenues. These charges were recorded in Goodwill and intangible asset impairment in the Consolidated Statements of Operations.

The carrying values of indefinite-lived intangible assets impaired in the third quarter of 2023 were \$215 million and \$23 million for the Connected Technology Solutions and Orthodontic and Implant Solutions segments, respectively, as of December 31, 2023. As the fair value of these indefinite-lived intangible assets continues to approximate carrying value as of December 31, 2023, any further decline in key assumptions could result in additional impairments in future periods.

As of December 31, 2023, the Company considered qualitative and quantitative factors to determine whether any events or changes in circumstances had resulted in the likelihood that the goodwill or indefinite-lived intangible assets may have become more likely than not impaired during the fourth quarter of 2023 and concluded there were no such indicators.

Any deviation in actual financial results compared to the forecasted financial results or valuation assumptions used in the annual or interim tests, a decline in equity valuations, increases in interest rates, or changes in the use of intangible assets, among other factors, could have a material adverse effect to the fair value of either the reporting units or indefinite-lived intangibles assets and could results in a future impairment charge. There can be no assurance that the Company's future asset impairment testing will not result in a material charge to earnings.

### 2022 Annual Goodwill and Indefinite-Lived Intangibles Impairment and Testing

In the third and fourth quarters of 2022, the Company experienced adverse macroeconomic factors because of weakened global demand, higher cost of capital, unfavorable foreign currency impacts, and increased raw material, supply chain, and service costs, which contributed to reduced forecasted revenues, lower operating margins, and reduced expectations for future cash flows. As a result, the Company identified indicators of a more likely than not impairment related to its former Digital Dental Group and former Equipment & Instruments reporting units within the former Technologies & Equipment segment and certain indefinite-lived intangible assets, within these former reporting units as well as the former Consumables reporting unit within the former Consumables segment.

The fair values of the two former reporting units above were computed using a discounted cash flow model with inputs developed using both internal and market-based data. The discounted cash flow model uses five- to ten- year forecasted cash flows plus a terminal value based on capitalizing the last period's cash flows using a perpetual growth rate. The Company's significant assumptions in the discounted cash flow models include, but are not limited to, the discount rate of 11.0%, revenue growth rates (including perpetual growth rates), operating margin percentages, and net working capital changes of the reporting unit's business. These assumptions were developed in consideration of current market conditions and future expectations which include, but were not limited to, distribution channel changes, impact from competition, and new product developments. The Company also considered current and projected market and economic conditions. As a result, the Company recorded a pre-tax goodwill impairment charge related to the former Digital Dental Group and former Equipment & Instruments reporting units within the former Technologies & Equipment segment of \$1,100 million and \$87 million, respectively, for the three months ended September 30, 2022. This charge was recorded in Goodwill and intangible asset impairment in the Consolidated Statements of Operations.

The fair values of intangible assets were computed using either an income approach, specifically a relief from royalty method, or a qualitative assessment. The Company's significant assumptions in the relief from royalty method include, but were not limited to, discount rates ranging from 11.0% to 12.5%, revenue growth rates (including perpetual growth rates) and royalty rates. As a result, the Company recorded impairment charges for its indefinite-lived intangible assets of \$66 million and \$28 million for the former Digital Dental Group and former Equipment & Instruments reporting units, respectively, within the former Technologies & Equipment segment, and a \$6 million charge for the former Consumables reporting unit within the former Consumables segment, for the year ended December 31, 2022. This charge was recorded in Goodwill and intangible asset impairment in the Consolidated Statements of Operations.

## 2021 Annual Goodwill and Indefinite-Lived Intangibles Impairment and Testing

The Company performed the required annual impairment tests of goodwill and indefinite-lived intangibles as of April 1, 2021 consistent with the valuation approaches described above, which did not result in any impairment for the year ended December 31, 2021.

A reconciliation of changes in the Company's goodwill by reportable segment were as follows:

(in millions)	Techno Equ	ologies & ipment	Consumables	Connected Techi Solutions	nology Essential	Dental Solutions	Ortho	dontic and Implant Solutions	Wellspect Healthcare		Total
Balance at December 31, 2022											
Goodwill		5,902	866	\$	<b>—</b> \$	_	\$	_	\$	\$	6,768
Accumulated impairment losses		(4,080)	_		_	_		_	_		(4,080)
Goodwill, net December 31, 2022	\$	1,822 \$	866	\$	_ s		\$		s —	S	2,688
Translation		9	4		_	_		_	_		13
Balance at March 31, 2023											
Goodwill	\$	5,911 \$	870	\$	— <b>\$</b>	_	\$	_	\$	\$	6,781
Accumulated impairment losses		(4,080)	_		_	_		_	_		(4,080)
Goodwill, net March 31, 2023	\$	1,831 \$	870	\$	<u> </u>	_	\$		s —	\$	2,701
Realignment of goodwill		(1,831)	(870)		293	835		1,303	270	\$	_
Translation		_	_		_	1		(5)	6		2
Goodwill, net June 30, 2023	\$	— \$	_	\$	293 \$	836	\$	1,298	\$ 276	\$	2,703
Impairment		_	_		(291)	_		_	_		(291)
Translation		_	_		(2)	4		25	(1)		26
Balance at December 31, 2023											
Goodwill	\$	<b>—</b> \$	_	\$	291 \$	840	\$	1,323	\$ 275	\$	2,729
Accumulated Impairment Losses		_	_		(291)	_		_	_		(291)
Balance at December 31, 2023	\$	<b>—</b> \$	_	\$	— <b>\$</b>	840	\$	1,323	\$ 275	\$	2,438

Identifiable definite-lived and indefinite-lived intangible assets at were as follows:

Vear Ended	D 1 2 1

		2023		2022						
(in millions)	 Gross Carrying Amount	Accumulated Amortization	Net Carrying Amount	Gross Carrying Amount		Accumulated Amortization		Net Carrying Amount		
Developed technology and patents	\$ 1,697	\$ (1,006)	\$ 691	\$ 1,658	\$	(848)	\$	810		
Tradenames and trademarks	271	(102)	169	273		(96)		177		
Licensing agreements	30	(27)	3	30		(26)		4		
Customer relationships	1,070	(680)	390	1,057		(600)		457		
Total definite-lived	\$ 3,068	\$ (1,815)	\$ 1,253	\$ 3,018	\$	(1,570)	\$	1,448		
Indefinite-lived tradenames and trademarks	447	_	447	450		_		450		
In-process R&D (a)	5	_	5	5		_		5		
Total indefinite-lived	452	_	452	455				455		
Total identifiable intangible assets	\$ 3,520	\$ (1,815)	\$ 1,705	\$ 3,473	\$	(1,570)	\$	1,903		

(a) Intangible assets acquired in a business combination that are in-process and used in R&D activities are considered indefinite-lived until the completion or abandonment of the R&D efforts. The useful life and amortization of those assets will be determined once the R&D efforts are completed.

Amortization expense for definite-lived intangible assets for the years ended December 31, 2023, 2022 and 2021 was \$211 million, \$209 million and \$222 million, respectively. The estimated annual amortization expense related to these intangible assets for each of the five succeeding calendar years is \$212 million, \$129 million, \$143 million, \$124 million and \$128 million for 2024, 2025, 2026, 2027 and 2028, respectively.

During the second quarter of 2021, the Company purchased certain developed technology rights for an initial payment of \$3 million. The purchase consideration also includes contingent payments of \$17 million to be made upon reaching certain regulatory and commercial milestones, which were not yet considered probable at December 31, 2023.

# NOTE 12 - PREPAID EXPENSES AND OTHER CURRENT ASSETS

Prepaid expenses and other current assets were as follows:

		Year Ended Decemb					
(in millions)	20.	23	2022				
Prepaid expenses	\$	113 \$	104				
Value-added tax receivable		61	53				
Deposits		33	24				
Other current assets		113	88				
Prepaid expenses and other current assets	\$	320 \$	269				

# NOTE 13 - ACCRUED LIABILITIES

Accrued liabilities were as follows:

Actived habilities were as follows.			
		Year Ended Decembe	r 31,
(in millions)	20	023	2022
Payroll, commissions, bonuses, other cash compensation and employee benefits	\$	161 \$	156
Sales and marketing programs		68	65
Reserve for distributor rebates		151	163
Restructuring costs		37	7
Accrued vacation and holidays		32	32
Professional and legal costs		25	27
Current portion of derivatives		18	19
General insurance		11	12
Warranty liabilities		24	22
Third party royalties		5	7
Deferred income		91	84
Accrued interest		9	9
Accrued property taxes		6	6
Current operating lease liabilities		56	54
Other		55	64
Accrued liabilities	\$	749 \$	727

### NOTE 14 - FINANCING ARRANGEMENTS

## Short-Term Debt

Short-term debt was as follows:

	Year Ended December 31,						
			2022				
	Pt	rincipal	Interest	Principal		Interest	
(in millions except percentages)	B	alance	Rate		Balance	Rate	
Corporate commercial paper facility	\$	225	5.8 %	\$	95	5.1 %	
Other short-term borrowings		20	4.9 %		22	4.6 %	
Add: Current portion of long-term debt		77			1		
Total short-term debt	\$	322		\$	118		
Maximum month-end short-term debt outstanding during the year	\$	399		\$	395		
Average amount of short-term debt outstanding during the year		284			289		
Weighted-average interest rate on short-term debt at year-end			5.7 %			5.0 %	

## Short-Term Borrowings

On May 12, 2023, the Company entered into a five-year senior unsecured multi-currency revolving facility, for an aggregate principal amount of \$700 million that expires on May 12, 2028. This new facility replaced the prior \$700 million five-year senior unsecured multi-currency revolving facility that was scheduled to expire on July 26, 2024. The Company also has a \$500 million commercial paper program. The \$700 million multi-currency revolving credit facility serves as a back-up to the commercial paper facility, thus the total available credit under the commercial paper facility and the multi-currency revolving credit facility in the aggregate is \$700 million. The Company had outstanding borrowings of \$225 million and \$95 million under the commercial paper facility at December 31, 2023 and December 31, 2022, respectively, and no outstanding borrowings under the multi-currency revolving credit facility. The Company also has access to \$44 million in uncommitted short-term financing under lines of credit from various financial institutions, the availability of which is reduced by other short-term borrowings of \$20 million.

At December 31, 2023, the Company had \$499 million borrowings available under unused lines of credit, including lines available under its short-term arrangements and revolving credit agreement.

## Long-Term Debt

Long-term debt was as follows:

	Year Ended December 31,					
	2023			2022	_	
		Principal	Interest	Principal	Interest	
(in millions except percentages)		Balance	Rate	Balance	Rate	
Private placement notes 70 million euros due October 2024	\$	77	1.0 % \$	75	1.0 %	
Private placement notes 25 million Swiss franc due December 2025		30	0.9 %	27	0.9 %	
Private placement notes 97 million euros due December 2025		107	2.1 %	104	2.1 %	
Private placement notes 26 million euros due February 2026		29	2.1 %	28	2.1 %	
Private placement notes 58 million Swiss franc due August 2026		69	1.0 %	63	1.0 %	
Private placement notes 106 million euros due August 2026		117	2.3 %	114	2.3 %	
Private placement notes 70 million euros due October 2027		77	1.3 %	75	1.3 %	
Private placement notes 8 million Swiss franc due December 2027		9	1.0 %	8	1.0 %	
Private placement notes 15 million euros due December 2027		17	2.2 %	16	2.2 %	
Private placement notes 140 million Swiss franc due August 2028		166	1.2 %	151	1.2 %	
Private placement notes 70 million euros due October 2029		77	1.5 %	75	1.5 %	
Fixed rate senior notes 750 million due June 2030		750	3.3 %	750	3.3 %	
Private placement notes 70 million euros due October 2030		77	1.6 %	75	1.6 %	
Private placement notes 45 million euros due February 2031		50	2.5 %	48	2.5 %	
Private placement notes 65 million Swiss franc due August 2031		77	1.3 %	70	1.3 %	
Private placement notes 12.6 billion Japanese yen due September 2031		89	1.0 %	96	1.0 %	
Private placement notes 70 million euros due October 2031		77	1.7 %	75	1.7 %	
Other borrowings, various currencies and rates		14		21		
Hedge accounting fair value adjustment <sup>(a)</sup>		(28)		(35)		
	\$	1,881	\$	1,836		
Less: Current portion						
(included in "Notes payable and current portion of long-term debt" in the Consolidated Balance Sheets)		77		1		
Less: Long-term portion of deferred financing costs		8		9		
Long-term portion	\$	1,796	\$	1,826		

<sup>(</sup>a) Represents the fair value of interest rate swap agreements entered into on a portion of the outstanding senior notes.

The Company's multi-currency revolving credit facility, term loans and senior notes contain certain affirmative and negative covenants relating to the Company's operations and financial condition. At December 31, 2023, the Company was in compliance with all debt covenants.

The contractual maturity dates of the Company's long-term borrowings as of December 31, 2023 were as follows:

(in millions)	
2024	\$ 77
2025	148
2026	218
2027	103
2028	166
2029 and beyond	1,197
	\$ 1,909

Interest expense, net includes interest income of \$16 million, \$11 million and \$3 million for the years ended December 31, 2023, 2022 and 2021, respectively, primarily relating to interest-bearing cash equivalents and customer financing for our direct-to-consumer aligner solutions.

## NOTE 15 - EQUITY

On November 7, 2023, the Board of Directors approved an increase to the authorized share repurchase program of \$1.0 billion. Share repurchases may be made through open market purchases, Rule 10b5-1 plans, accelerated share repurchases, privately negotiated transactions or other transactions in such amounts and at such times as the Company considers appropriate based upon prevailing market and business conditions and other factors. At December 31, 2023, the Company had authorization to repurchase \$1.44 billion in shares of common stock remaining under the share repurchase program.

On March 3, 2023, the Company entered into an Accelerated Share Repurchase Agreement ("ASR Agreement") with a financial institution to repurchase the Company's common stock. The Company repurchased shares under the ASR Agreement as part of the share repurchase program described above. In 2023, the Company repurchased approximately 3.1 million shares delivered during March 2023 at a volume-weighted average price of \$38.74 representing \$120 million of the total anticipated repurchase. In April 2023, an additional 0.8 million shares were delivered upon the final settlement of the ASR Agreement resulting in a total of 3.9 million shares repurchased under the agreement.

(in millions, except pe	er share amount	s)		Initial Delivery		Final Settlement		
		<u> </u>			Value of Shares as a %	• •		
Agreement Date	Am	ount Paid	Shares Received	Price per share	of Contract Value	Settlement Date	Total Shares Received Average	Price per Share
March 3, 2023	\$	150	3.1 \$	38.74	80 %	April 28, 2023	3.9\$	38.55

The ASR Agreement was accounted for as an initial delivery of common shares in a treasury stock transaction on March 6, 2023 of \$121 million and a forward contract indexed to the Company's common stock for an amount of common shares that was determined on the final settlement date. The forward contract met all applicable criteria for equity classification and was not accounted for as a derivative instrument for the quarter ended March 31, 2023. Therefore, the value of the forward contract of \$30 million was recorded in Capital in excess of par value at March 31, 2023. Upon final settlement in April 2023, this amount was subsequently recorded as Treasury Stock in the Consolidated Balance Sheets. The initial delivery and final settlement of common stock reduced the weighted average common shares outstanding for both basic and diluted earnings per share. The forward contract did not impact the weighted average common shares outstanding for diluted earnings per share.

For the years ended December 31, 2023, 2022 and 2021, the Company repurchased outstanding shares of common stock at a cost of \$300 million, \$150 million and \$200 million, respectively. For the year ended December 31, 2023, the treasury stock transactions resulted in an excise tax accrual of \$3 million for public company stock repurchases established by the Inflation Reduction Act of 2022

For the year ended December 31, 2023, stock options exercised and the proceeds received at exercise were not significant. For the years ended December, 31, 2022 and 2021, the Company received proceeds of \$6 million and \$51 million, respectively, primarily as a result of stock options exercised in the amount of 0.1 million and 1.1 million in each of the years, respectively. It is the Company's practice to issue shares from treasury stock when stock options are exercised and RSUs vest.

Total outstanding shares of common stock and treasury stock were as follows:

Total outstanding shares of common stock and deastly stock were as follows.			
(in millions)	Shares of Common Stock	Shares of Treasury Stock	Outstanding Shares
Balance at December 31, 2020	264.5	(45.8)	218.7
Shares of treasury stock issued		2.2	2.2
Repurchase of common stock at an average cost of \$57.47	<u> </u>	(3.5)	(3.5)
Balance at December 31, 2021	264.5	(47.1)	217.4
Shares of treasury stock issued	_	0.9	0.9
Repurchase of common stock at an average cost of \$48.22	<u> </u>	(3.1)	(3.1)
Balance at December 31, 2022	264.5	(49.3)	215.2
Shares of treasury stock issued	_	0.8	0.8
Repurchase of common stock at an average cost of \$34.20	<u> </u>	(8.8)	(8.8)
Balance at December 31, 2023	264.5	(57.3)	207.2

## NOTE 16 - INCOME TAXES

The components of (loss) income before income taxes were as follows:

		Year Ended December 31,				
(in millions)	2023 2022		2021			
United States	\$	(6)	\$ (531)	\$ 51		
Foreign		(169)	(524)	494		
Total (loss) income before income taxes	\$	(175)	\$ (1,055)	\$ 545		

The components of the (benefit) provision for income taxes from operations were as follows:

	Year Ended December 31,							
(in millions)		2023		2022		2021		
Current:								
U.S. federal	\$	1	\$	1	\$	1		
U.S. state		_		4		4		
Foreign		86		118		154		
Total	\$	87	\$	123	\$	159		
Deferred:								
U.S. federal	\$	4	\$	(145)	\$	10		
U.S. state		(3)		(17)		2		
Foreign		(131)		(66)		(37)		
Total	\$	(130)	\$	(228)	\$	(25)		
Total (benefit) provision for income taxes	\$	(43)	\$	(105)	\$	134		

The reconciliation of the U.S. federal statutory tax rate to the effective rate were as follows:

				Year Ended Dece	mber 31,		
(in millions, except percentages)		2023		2022		2021	
Statutory U.S. federal income tax rate	\$	(37)	21.0 % \$	(222)	21.0 % \$	114	21.0 %
Effect of:							
State income taxes, net of federal benefit		(2)	1.4	(11)	1.0	4	0.8
Federal benefit of R&D and foreign tax credits		(17)	10.0	(8)	0.8	(5)	(0.9)
US other permanent differences		5	(2.7)	9	(0.9)	2	0.4
Tax effect of international operations		(65)	37.2	(5)	0.5	2	0.3
Global Intangible Low Taxed Income (GILTI)		12	(7.0)	20	(1.9)	13	2.4
Foreign Derived Intangible Income (FDII)		(9)	5.2	(8)	0.8	(7)	(1.3)
Net effect of tax audit activity		(6)	3.2	15	(1.4)	9	1.6
Tax effect of enacted statutory rate changes on Non-U.S. jurisdictions		1	(0.4)	(3)	0.3	10	1.9
Federal tax on unremitted earnings of certain foreign subsidiaries		2	(0.9)	1	(0.1)	(1)	(0.2)
Valuation allowance adjustments		5	(3.2)	(9)	0.8	(9)	(1.7)
Tax effect of impairment of goodwill and intangibles		60	(34.6)	114	(10.8)	_	_
Other		8	(4.4)	2	(0.2)	2	0.3
Effective income tax rate on operations	\$	(43)	24.8 % \$	(105)	9.9 % \$	134	24.6 %

The tax effect of significant temporary differences giving rise to deferred tax assets and liabilities were as follows:

The tan effect of significant temporary affections giving rise to deterred tan assess and mass	ities were us follows.							
		Year Ended December 31,						
(in millions)		2023	2022					
Deferred tax assets								
Employee benefit accruals	\$	55 \$	55					
Inventory		15	9					
Miscellaneous accruals		51	37					
Other		44	48					
Lease right-of-use liability		46	48					
Net unrealized gains/losses included in AOCI		36	_					
Foreign tax credit and R&D carryforward		43	40					
Tax loss carryforwards and other tax attributes		948	654					
Total deferred tax assets	\$	1,238 \$	891					
Less: Valuation allowances		(863)	(645)					
Total deferred tax assets, net	\$	375 \$	246					
Deferred tax liabilities								
Identifiable intangible assets	\$	(298) \$	(325)					
Property, plant and equipment		(38)	(41)					
Lease right-of-use asset		(46)	(47)					
Net unrealized gains/losses included in AOCI		_	(13)					
Taxes on unremitted earnings of foreign subsidiaries		(8)	(6)					
Total deferred tax liabilities		(390)	(432)					
Net deferred tax liabilities	\$	(15) \$	(186)					

Deferred tax assets and liabilities are included in the following Consolidated Balance Sheets line items at December 31 were as follows:

		Year Ended December 31,						
(in millions)		2023	2022					
<u>Assets</u>								
Other noncurrent assets	\$	213 \$	101					
<u>Liabilities</u>								
Deferred income taxes	\$	228 \$	287					

The Company has \$40 million of foreign tax credit carryforwards at December 31, 2023, of which \$33 million will expire in 2025 and \$7 million will expire at various times from 2028 through 2031.

The Company has tax loss carryforwards related to certain foreign and domestic subsidiaries of approximately \$3,889 million at December 31, 2023, of which \$3,671 million expires at various times through 2043 and \$218 million may be carried forward indefinitely. These are reflected as deferred income tax assets at December 31, 2023, comprising of tax benefits of \$873 million and \$74 million, before valuation allowances, related to tax loss carryforwards and disallowed interest carryforwards, respectively. As of December 31, 2022 the Company's deferred tax assets included \$601 million of tax loss carryforwards and \$53 million of disallowed interest carryforwards. The increase in tax loss carryforwards in 2023 is primarily a result of impairment losses.

At December 31, 2023, the Company has recorded \$791 million of valuation allowance to offset the tax benefit of net operating losses, \$40 million to offset the tax benefit of foreign tax credits, and \$32 million of valuation allowance for other deferred tax assets. The Company has recorded these valuation allowances due to the uncertainty that these assets can be realized in the future. The increase in the valuation allowance is attributable to the increase in the tax loss carryforwards generated in 2023 as there is uncertainty that these assets can be realized in the future.

The Company has provided \$8 million of withholding taxes on certain undistributed earnings of its foreign subsidiaries that the Company anticipates will be repatriated. Undistributed earnings of foreign subsidiaries and related companies that are considered to be permanently invested amounted to \$2,303 million at December 31, 2023 and \$2,492 million at December 31, 2022.

### Tax Contingencies

The total amount of gross unrecognized tax benefits at December 31, 2023 is approximately \$136 million, including interest of which, approximately \$40 million represents the amount of unrecognized tax benefits that, if recognized, would affect the effective income tax rate. It is reasonably possible that certain amounts of unrecognized tax benefits will significantly increase or decrease within twelve months of the reporting date of the Company's consolidated financial statements. Expiration of statutes of limitations in various jurisdictions during the next twelve months could include unrecognized tax benefits of approximately \$1 million, which, if recognized, would affect the effective income tax rate.

The total amount of accrued interest and penalties were \$4 million and \$6 million at December 31, 2023 and 2022, respectively. The Company has consistently classified interest and penalties recognized in its consolidated financial statements as income taxes based on the accounting policy election of the Company. The Company recognized a tax benefit of \$2 million for the years ended December 31, 2023 and 2022 related to interest and penalties.

The increase in unrecognized tax benefits in 2023 is primarily related to a gain generated from an internal debt structuring in 2023. If this benefit was recognized, it would result in a reduction to deferred tax assets related to tax loss carryforwards, with an equal and offsetting reduction to the valuation allowance. Thus, the release of this reserve would not impact the effective tax rate.

The Company is subject to U.S. federal income tax as well as income tax of multiple state and foreign jurisdictions. The significant jurisdictions include the United States, Germany, Sweden and Switzerland. The Company has concluded all U.S. federal income tax matters for years through 2014 with the Internal Revenue Service ("IRS"). The Company is currently under audit for the tax years 2015 and 2016. For additional information on the IRS audit, see Note 21, Commitments and Contingencies. The Company concluded audits in Germany through the tax year 2014 and is currently under audit for the years 2015 through 2017. The tax years 2018 through 2021 are subject to future potential audit adjustments in Germany.

The activity recorded for unrecognized tax benefits were as follows:

	Year Ended December 31,							
(in millions)	20	23 2	2022	2021				
Unrecognized tax benefits at beginning of period	\$	49 \$	34 \$	27				
Gross change for prior-period positions		1	12	6				
Gross change for current year positions		95	4	2				
Decrease due to settlements and payments		(9)	_	_				
Decrease due to statute expirations		(4)	_	_				
Decrease due to effect from foreign currency translation		_	(1)	(1)				
Unrecognized tax benefits at end of period	\$	132 \$	49 \$	34				

### NOTE 17 - BENEFIT PLANS

### **Defined Contribution Plans**

The Company maintains both U.S. and non-U.S. employee defined contribution plans. The primary U.S. plan, the Dentsply Sirona Inc. 401(k) Savings Plan (the "Plan"), allows eligible employees to contribute a portion of their cash compensation to the plan on a tax-deferred basis, and in most cases, the Company provides a matching contribution. The Plan includes various investment funds. The Company may make a non-elective discretionary cash contribution of 3% of compensation to participant accounts. Additionally, each eligible participant who elects to contribute to the Plan will receive a matching contribution of 100% on the first 1% contributed and 50% on the next 5% contributed for a total maximum matching contribution of 3.5%. In addition to the primary U.S. plan, the Company also maintains various other U.S. and non-U.S. defined contribution and non-qualified deferred compensation plans. The annual expenses, net of forfeitures, were \$43 million, \$41 million and \$39 million for the years ended December 31, 2023, 2022, and 2021, respectively.

### **Defined Benefit Plans**

The Company maintains defined benefit pension plans for certain employees in Austria, France, Germany, Indonesia, Italy, Japan, the Netherlands, Norway, Sweden, Switzerland, Taiwan, and the United States. These plans provide benefits based upon age, years of service and remuneration. Substantially all the German and Swedish plans are unfunded book reserve plans. Most employees and retirees outside the United States are covered by government health plans.

The Company predominantly derives its discount rates by applying the specific spot rates along the yield curve to the relevant projected cash flows; or, in markets where there is an absence of a sufficiently deep corporate bond market, it uses liability durations in establishing its discount rates, which are observed from indices of high-grade corporate or government bond yield in the respective economic regions of the plan. For the large defined benefits pension plans, the Company uses a spot rate approach for the estimation of the Service cost and Interest cost components of benefit cost by applying the specific spot rates along the yield curve to the relevant projected cash flows.

Significant changes in the retirement plan benefit obligations for the year ended December 31, 2023 include a \$35 million actuarial loss primarily attributable to the decrease in discount rates, the effect of which is slightly offset by the change in inflation and salary increase assumptions in some plans. The changes also include a \$3 million actuarial loss due to plan experience different than anticipated.

Significant changes in the retirement plan benefit obligations for the year ended December 31, 2022 include a \$162 million actuarial gain primarily attributable to the increase in discount rates, the effect of which is slightly offset by the change in inflation and salary increase assumptions in some plans. The changes also include a \$1 million actuarial gain due to demographic assumption changes and a \$14 million actuarial loss due to plan experience different than anticipated.

### Defined Benefit Pension Plan Assets

The primary investment strategy is to ensure that the assets of the plans, along with anticipated future contributions, will be invested in order that the benefit entitlements of employees, pensioners and beneficiaries covered under the plan can be met when due with high probability. Pension plan assets consist mainly of common stock and fixed income investments. The target allocations for defined benefit plan assets are 30% to 65% equity securities, 30% to 65% fixed income securities, 0% to 15% real estate, and 0% to 25% in all other types of investments. Equity securities include investments in companies located both in and outside the United States. Equity securities in the defined benefit pension plans do not include Company common stock contributed directly by the Company. Fixed income securities include corporate bonds of companies from diversified industries, government bonds, mortgage notes and pledge letters. Other types of investments include investments in mutual funds, insurance contracts, hedge funds and real estate. These plan assets are not recorded in the Company's Consolidated Balance Sheet as they are held in trust or other off-balance sheet investment vehicles.

The defined benefit pension plan assets maintained in Austria, Germany, Norway, the Netherlands, Switzerland and Taiwan all have separate investment policies but generally have an objective to achieve a long-term rate of return in excess of 2% while at the same time mitigating the impact of investment risk associated with investment categories that are expected to yield greater than average returns. In accordance with the investment policies, the plans' assets were invested in the following investment categories: interest-bearing cash, U.S. and foreign equities, foreign fixed income securities (primarily corporate and government bonds), insurance company contracts, real estate and hedge funds.

Accumulated other comprehensive income

Net amount recognized

			Year Ended	Decemb	er 31,
(in millions)			2023		2022
Change in Benefit Obligation					
Benefit obligation at beginning of year		\$	440	\$	619
Service cost			10		12
Interest cost			14		5
Participant contributions			4		4
Actuarial losses (gains)			38		(149)
Effect of exchange rate changes			26		(35)
Plan curtailments and settlements			_		(1)
Benefits paid			(21)		(15)
Benefit obligation at end of year		\$	511	\$	440
Change in Plan Assets					
Fair value of plan assets at beginning of year		\$	182	\$	212
Actual return on assets			10		(28)
Plan settlements			_		(1)
Effect of exchange rate changes			17		(5)
Employer contributions			15		15
Participant contributions			4		4
Benefits paid			(21)		(15)
Fair value of plan assets at end of year		\$	207	\$	182
Funded status at end of year		\$	(304)	\$	(258)
The amounts recognized in the accompanying Conso	olidated Balance Sheets, net of tax effects, were as follows:				
	Location In The	-	Year Ended	Decemb	
(in millions)	Consolidated Balance Sheets		2023		2022
Other noncurrent assets, net	Other noncurrent assets	\$	5	\$	9
Deferred tax asset	Other noncurrent assets		11		6
Total assets		\$	16	\$	15
Current liabilities	Accrued liabilities	\$	(11)	\$	(10)
Other noncurrent liabilities	Other noncurrent liabilities		(298)		(257)
Deferred tax liability	Deferred income taxes		(2)		(5)
Total liabilities		\$	(311)	\$	(272)
			(- )		( ' )

Accumulated other comprehensive loss

36 (259) \$ Amounts recognized in AOCI were as follows:

		Year Ended December 31,					
(in millions)	202	3 2022					
Net actuarial loss	\$	48 \$ 12					
Net prior service cost		(3)					
Before tax AOCI	\$	45 \$ 8					
Less: Deferred taxes		9 1					
Net of tax AOCI	\$	36 \$ 7					

Information for pension plans with a projected or accumulated benefit obligation in excess of plan assets were as follows:

	Year Ended December 31,								
(in millions)		2023	2022						
Projected benefit obligation	\$	323 \$	283						
Accumulated benefit obligation		310	272						
Fair value of plan assets		15	15						

Components of net periodic benefit cost were as follows:

		Yea	ır Ende	ed December	31,		
(in millions)	2023	3		2022		2021	Location in the Consolidated Statements of Operations
Service cost	\$	4	\$	5	\$	7	Cost of products sold
Service cost		6		7		10	Selling, general and administrative expenses
Interest cost		14		5		3	Other expense (income), net
Expected return on plan assets		(6)		(4)		(4)	Other expense (income), net
Amortization of prior service credit		(1)		(1)		(1)	Other expense (income), net
Amortization of net actuarial loss		_		8		12	Other expense (income), net
Acquisitions/Divestitures		_		_		1	Other expense (income), net
Curtailment and settlement gains		_		(1)		(1)	Other expense (income), net
Net periodic benefit cost	\$	17	\$	19	\$	27	

Other changes in plan assets and benefit obligations recognized in AOCI were as follows:

	Y	1,		
(in millions)	 2023	2022		2021
Net actuarial losses (gains)	\$ 37	\$ (125)	\$	(36)
Amortization	1	(7)		(11)
Total recognized in AOCI	\$ 38	\$ (132)	\$	(47)
Total recognized in net periodic benefit cost and AOCI	\$ 55	\$ (113)	\$	(20)

### Assumptions

The weighted average assumptions used to determine benefit obligations for the Company's plans, principally in foreign locations were as follows:

		Year Ended December 31,				
	2023	2022		2021		
Interest crediting rate		2.3 %	2.5 %	1.3 %		
Discount rate		2.6 %	3.2 %	1.1 %		
Rate of compensation increase		2.5 %	2.6 %	2.6 %		

The weighted average assumptions used to determine net periodic benefit cost for the Company's plans, principally in foreign locations were as follows:

	Year	Year Ended December 31,			
	2023	2022	2021		
Interest crediting rate	2.5 %	1.3 %	1.3 %		
Discount rate	3.2 %	1.1 %	0.6 %		
Expected return on plan assets	3.2 %	2.2 %	2.2 %		
Rate of compensation increase	2.6 %	2.6 %	2.4 %		
Measurement date	12/31/2023	12/31/2022	12/31/2021		

To develop the assumptions for the expected long-term rate of return on assets, the Company considered the current level of expected returns on risk free investments (primarily U.S. government bonds), the historical level of the risk premium associated with the other asset classes in which the assets are invested and the expectations for future returns of each asset class. The expected return for each asset class was then weighted based on the target asset allocations to develop the assumptions for the expected long-term rate of return on assets.

### Fair Value Measurements of Plan Assets

The fair value of the Company's pension plan assets at December 31, 2023 and 2022 are presented in the table below by asset category. Approximately 84% of the total plan assets are categorized as Level 1, as the values assigned to these pension assets are based on quoted prices available in active markets. For the other category levels, a description of the valuation is provided in Note 1, Significant Accounting Policies, under the "Fair Value Measurement" heading.

		r 31, 2023			
(in millions)		otal	Level 1	Level 2	Level 3
Assets Category					
Cash and cash equivalents	\$	7	\$ 7	\$ —	\$ —
Equity securities:					
International		63	63	_	_
Fixed income securities:					
Fixed rate bonds (a)		84	84	_	_
Other types of investments:					
Mutual funds (b)		19	19	_	_
Insurance contracts		26	_	_	26
Hedge funds		7	_	_	7
Real estate		1	_	_	1
Total	\$	207	\$ 173	\$ —	\$ 34

			Decemb	per 31, 2022		
(in millions)		Total	Level 1	Level 2	Level 3	
Assets Category						
Cash and cash equivalents	\$	15	\$ 15	\$ —	\$ —	
Equity securities:						
International		49	49	_	_	
Fixed income securities:						
Fixed rate bonds (a)		67	67	_	_	
Other types of investments:						
Mutual funds (b)		17	17	_	_	
Insurance contracts		24	_	_	24	
Hedge funds		9	_	_	9	
Real estate		1	_		1	
Total	S	182	\$ 148	<u>s</u>	\$ 34	

A reconciliation from December 31, 2021 to December 31, 2023 for the plan assets categorized as Level 3 were as follows:

(in millions)	Insurance Contracts	 Hedge Funds	 Real Estate	Total	_
Balance at December 31, 2021	\$ 34	\$ 11	\$ 1	\$ 46	5
Actual return on plan assets:					
Relating to assets still held at the reporting date	(5)	(1)	_	(6	5)
Purchases, sales and settlements, net	(2)	(1)	_	(3	(i)
Effect of exchange rate changes	(3)	_	_	(3	()
Balance at December 31, 2022	\$ 24	\$ 9	\$ 1	\$ 34	Į.
Actual return on plan assets:					
Relating to assets still held at the reporting date	\$ 2	\$ _	\$ _	\$ 2	2
Purchases, sales and settlements, net	(1)	(3)	_	(4	1)
Effect of exchange rate changes	1	1_		2	2
Balance at December 31, 2023	\$ 26	\$ 7	\$ 1	\$ 34	ļ

Fair values for Level 3 assets are determined as follows:

Insurance Contracts: The value of the asset represents the mathematical reserve of the insurance policies and is calculated by the insurance firms using their own assumptions.

Hedge Funds: The investments are valued using the net asset value provided by the administrator of the fund, which is based on the fair value of the underlying securities.

Real Estate: Investment is stated by its appraised value.

## Cash Flows

In 2024, the Company expects to make employer contributions of \$18 million to its defined benefit pension plans.

<sup>(</sup>a) This category includes fixed income securities invested primarily in Swiss bonds, foreign bonds denominated in Swiss francs, foreign currency bonds, mortgage notes and pledged letters.
(b) This category includes mutual funds balanced between moderate-income generation and moderate capital appreciation with investment allocations of approximately 50% equities and 50% fixed income investments.

## **Estimated Future Benefit Payments**

Total benefits expected to be paid from the plans in the future are as follows:

(in millions)	Pension Benefits
2024	\$ 26
2025	27
2026	26
2027	27
2028	24
2029-2033	124

### NOTE 18 - RESTRUCTURING AND OTHER COSTS

Restructuring and other costs for the years ended December 31, 2023, 2022 and 2021 were as follows:

Affected Line Item in the Consolidated Statements of Operations		Year Ended December 31,				
(in millions)	20	)23	2022	2021		
Cost of products sold	\$	4 \$	— \$	(3)		
Selling, general, and administrative expenses		3	_	6		
Restructuring and other costs		67	14	17		
Total Restructuring and other costs	\$	74 \$	14 \$	20		

Restructuring and other costs of \$67 million recorded in the year ended December 31, 2023 consisted primarily of employee severance benefits and other restructuring costs related to the plan approved by the Board of Directors of the Company on February 14, 2023. This plan seeks to restructure the Company's business to improve operational performance and drive shareholder value creation through a new operating model with four operating segments, optimization of central functions and overall management infrastructure, and other efforts aimed at cost savings. The restructuring plan anticipates a reduction in the Company's global workforce of approximately 8% to 10%, subject to co-determination processes with employee representative groups in countries where required which are now substantially complete. The Company expects to incur between \$115 and \$135 million in non-recurring charges, comprising \$80 to \$100 million in restructuring expenditures and charges, primarily related to employee transition, severance payments, employee benefits and facility closure costs, and \$35 million in other non-recurring costs which mostly consist of consulting, legal and other professional service fees. The plan is expected to be substantially completed by mid-2024. The estimates of these charges and their timing are subject to several assumptions, including local law requirements in various jurisdictions and co-determination aspects in countries where required. Actual amounts may differ materially from estimates. In addition, the Company may incur other charges or cash expenditures in connection with this plan which are not currently contemplated.

Company's accruals December 31, 2023 was

The liabilities associated with the Company's restructuring plans are recorded in Accrued liabilities and Other noncurrent liabilities in the Consolidated Balance Sheets. Activity in the

	Severance									
(in millions)	2021 and	Prior Plans	2022 Plans	2023 Plans	Total					
Balance at December 31, 2022	\$	4 \$	3 \$	-	\$ 7					
Provisions and adjustments		_	2	62	64					
Amounts applied		(2)	(3)	(24)	(29)					
Change in estimates		_	(2)	(1)	(3)					
Balance at December 31, 2023	\$	2 \$		37	\$ 39					

	Other Restructuring Costs									
(in millions)		2021 and Prior Plans	202	2 Plans	2023 Plans		Total			
Balance at December 31, 2022	\$	_	\$	1	\$	— \$	1			
Provisions and adjustments		1		_		9	10			
Amounts applied		(1)		_		(8)	(9)			
Change in estimates		_		_		(1)	(1)			
Balance at December 31, 2023	\$		\$	1	\$	<del>-</del> \$	1			

The cumulative amounts for the provisions and adjustments and amounts applied for all the plans by segment were as follows:

(in millions)	Decembe	r 31, 2022	Adjust		Amoun		Change in Estimates	December 31, 2023
Connected Technology Solutions	\$	3	\$	18	\$	(8)	\$	\$ 13
Essential Dental Solutions		4		25		(10)	(2)	17
Orthodontic and Implant Solutions		1		16		(7)	(1)	9
Wellspect Healthcare		_		5		(3)	(1)	1
All Other		<u> </u>		10		(10)	<u></u>	
Total	\$	8	\$	74	\$	(38)	\$ (4)	\$ 40

The Company's restructuring accruals at December 31, 2022 were as follows:

	Severances					
(in millions)	2020 and Prior Plan	ıs	2021 Plans		2022 Plans	Total
Balance at December 31, 2021	\$	5	\$	9	\$ - \$	14
Provisions and adjustments		1		1	9	11
Amounts applied	(	(3)		(6)	(5)	(14)
Change in estimates	(	(2)		(1)	(1)	(4)
Balance at December 31, 2022	\$	1	\$	3	\$ 3	7

	Other Restructuring Costs						
(in millions)	2020 and Prior Plans	2021 Plans	2022 Plans	Total			
Balance at December 31, 2021	\$ 4	\$	\$	\$ 4			
Provisions and adjustments	1	2	2	5			
Amounts applied	(4)	(2)	(1)	(7)			
Change in estimates	(1)	_	_	(1)			
Balance at December 31, 2022	\$	\$	\$ 1	\$ 1			

The cumulative amounts for the provisions and adjustments and amounts applied for all the plans by segment were as follows:

(in millions)	Decem	per 31, 2021	 Provisions and Adjustments	 Amounts Applied	Change in Estimates	December 31, 2022
Connected Technology Solutions	\$	7	\$ 5	\$ (5)	\$ (4)	\$ 3
Essential Dental Solutions		5	4	(5)	_	4
Orthodontic and Implant Solutions		5	2	(5)	(1)	1
Wellspect Healthcare		1	1	(2)	_	_
All Other		_	4	(4)	_	_
Total	\$	18	\$ 16	\$ (21)	\$ (5)	\$ 8

## NOTE 19 - FINANCIAL INSTRUMENTS AND DERIVATIVES

### **Derivative Instruments and Hedging Activities**

The Company's operations expose it to a variety of market risks, which primarily include the risks related to the effects of changes in foreign currency exchange rates and interest rates. These financial exposures are monitored and managed by the Company as part of its overall risk management program. The objective of this risk management program is to reduce the volatility that these market risks may have on the Company's operating results and cash flows. The Company employs derivative financial instruments to hedge certain anticipated transactions, firm commitments, or assets and liabilities denominated in foreign currencies. Additionally, the Company utilizes interest rate swaps to convert fixed rate debt into variable rate debt or vice versa. The Company does not hold derivative instruments for trading or speculative purposes.

The following summarizes the notional amounts of cash flow hedges, hedges of net investments, fair value hedges, and derivative instruments not designated as hedges for accounting purposes, by derivative instrument type at December 31, 2023 and the notional amounts expected to mature during the next 12 months:

(in millions)	 Aggregate Notional Amount	Aggre	egate Notional Amount ring within 12 Months
Cash Flow Hedges			
Foreign exchange forward contracts	\$ 23	\$	23
Total derivative instruments designated as cash flow hedges	\$ 23	\$	23
Hedges of Net Investments			
Foreign exchange forward contracts	\$ 890	\$	88
Cross currency basis swaps	295		_
Total derivative instruments designated as hedges of net investments	\$ 1,185	\$	88
Fair Value Hedges			
Foreign exchange forward contracts	\$ 24	\$	24
Interest rate swaps	 250		
Total derivative instruments designated as fair value hedges	\$ 274	\$	24
Derivative Instruments not Designated as Hedges			
Foreign exchange forward contracts	\$ 658	\$	658
Total derivative instruments not designated as hedges	\$ 658	\$	658

### Cash Flow Hedges

### Foreign Exchange Risk Management

The Company hedges select anticipated foreign currency cash flows to reduce volatility in both cash flows and reported earnings. The Company designates certain foreign exchange forward contracts as cash flow hedges. As a result, the Company records the fair value of the contracts through AOCI based on the assessed effectiveness of the foreign exchange forward contracts. The Company measures the effectiveness of cash flow hedges of anticipated transactions on a spot-to-spot basis rather than on a forward-to-forward basis. Accordingly, the spot-to-spot change in the derivative fair value will be deferred in AOCI and released and recorded in the Consolidated Statements of Operations in the same period that the hedged transaction is recorded. The time-value component of the fair value of the derivative is reported on a straight-line basis in Cost of products sold in the Consolidated Statements of Operations in the period which it is applicable. Any cash flows associated with these instruments are included in operating activities in the Consolidated Statements of Cash Flows.

These foreign exchange forward contracts generally have maturities up to 18 months, which is the period over which the Company is hedging exposures to variability of cash flows and the counterparties to the transactions are typically large international financial institutions.

### Interest Rate Risk Management

The Company enters into interest rate swap contracts to manage interest rate risk on long-term debt instruments and not for speculative purposes. Any cash flows associated with these instruments are included in operating activities in the Consolidated Statements of Cash Flows.

On May 26, 2020, the Company paid \$31 million to settle the \$150 million notional Treasury rate lock contract, which partially hedged the interest rate risk of the \$750 million senior unsecured notes. This loss is amortized over the ten-year life of the notes. As of December 31, 2023 and December 31, 2022, \$19 million and \$23 million, respectively, of this loss is remaining to be amortized from AOCI in future periods.

### **AOCI Release**

Overall, the derivatives designated as cash flow hedges are highly effective for accounting purposes. At December 31, 2023, the Company expects to reclassify \$3 million of deferred net losses on cash flow hedges recorded in AOCI in the Consolidated Statements of Operations during the next 12 months. For the rollforward of derivative instruments designated as cash flow hedges in AOCI see Note 5, Comprehensive (Loss) Income.

### **Hedges of Net Investments in Foreign Operations**

The Company has significant investments in foreign subsidiaries. The net assets of these subsidiaries are exposed to volatility in currency exchange rates. The Company employs both derivative and non-derivative financial instruments to hedge a portion of this exposure. The derivative instruments consist of foreign exchange forward contracts and cross-currency basis swaps. The non-derivative instruments consist of foreign currency denominated debt held at the parent company level. Translation gains and losses related to the net assets of the foreign subsidiaries are offset by gains and losses in the aforementioned instruments, which are designated as hedges of net investments and the intrinsic value changes in these instruments are recorded on AOCI, net of tax effects. The time-value component of the fair value of the derivative instruments is reported on a straight-line basis in Other expense (income), net in the Consolidated Statements of Operations in the applicable period. Any cash flows associated with these instruments are included in investing activities in the Consolidated Statements of Cash Flows except for derivative instruments that include an other-than-insignificant financing element, for which all cash flows are classified as financing activities in the Consolidated Statements of Cash Flows.

The fair value of the foreign exchange forward contracts and cross-currency basis swaps is the estimated amount the Company would receive or pay at the reporting date, considering the effective interest rates, and foreign exchange rates. The effective portion of the change in the value of these derivatives is recorded in AOCI, net of tax effects.

On July 2, 2021, the Company entered into a cross-currency basis swap of a notional amount of \$300 million, which matures on June 3, 2030. The cross-currency basis swap is designated as a hedge of net investments. This contract effectively converts a portion of the \$750 million bond coupon from 3.3% to 1.7%, which will result in a net reduction of Other expense (income), net.

On May 25, 2021, the Company re-established its euro net investment hedge portfolio by entering into eight foreign exchange forward contracts, each with a notional amount of 10 million euro. The original contracts have quarterly maturity dates through March 2023 and the Company entered into additional foreign exchange contracts as individual contracts within the portfolio matured. As of December 31, 2023, the euro net investment hedge portfolio has an aggregate notional value of 160 million euro with maturity dates through December 2025.

On July 20, 2023, the Company entered into a Swiss franc foreign exchange forward contract designated as a net investment hedge. The foreign exchange forward contract had a notional amount of 600 million Swiss francs. This net investment hedge was settled in September 2023 which resulted in cash receipts totaling \$32 million. The Company subsequently entered into Swiss franc foreign exchange contracts designated as a net investment hedge with a total notional amount of 600 million Swiss francs. This portfolio of contracts has semi-annual maturity dates through July 2028

### Fair Value Hedges

### Foreign Exchange Risk Management

The Company has intercompany loans denominated in Swedish kronor that are exposed to volatility in currency exchange rates. The Company employs derivative financial instruments to hedge these exposures. The Company accounts for these designated foreign exchange forward contracts as fair value hedges. The Company measures the effectiveness of fair value hedges of anticipated transactions on a spot-to-spot basis rather than on a forward-to-forward basis. Accordingly, the spot-to-spot change in the derivative fair value will be recorded in Other expense (income), net in the Consolidated Statements of Operations. The time-value component of the fair value of the derivative is reported on a straight-line basis in Other expense (income), net in the Consolidated Statements of Operations in the applicable period. Any cash flows associated with these instruments are included in operating activities in the Consolidated Statements of Cash Flows.

### Interest Rate Risk Management

On July 1, 2021, the Company entered into variable interest rate swaps with a notional amount of \$250 million, which effectively converted a portion of the underlying fixed rate of 3.3% on the \$750 million Senior Notes due June 2030 to a variable interest rate. Of the \$250 million notional amount, \$100 million has a term of five-years maturing on June 1, 2026 and \$150 million has a term of nine years maturing on March 1, 2030.

On February 13, 2024, the Company paid \$9 million to settle the variable interest rate swap with a notional amount of \$100 million which was originally set to mature on June 1, 2026. This closure of the interest rate swap will result in a loss of \$8 million being amortized over the remaining life of the Senior Notes due June 2030.

### Derivative Instruments Not Designated as Hedges

The Company enters into derivative instruments with the intent to partially mitigate the foreign exchange revaluation risk associated with recorded assets and liabilities that are denominated in a non-functional currency. The Company primarily uses foreign exchange forward contracts to hedge these risks. The gains and losses on these derivative transactions offset the gains and losses generated by the revaluation of the underlying non-functional currency balances and are recorded in Other expense (income), net in the Consolidated Statements of Operations. Any cash flows associated with these instruments are included in operating activities in the Consolidated Statements of Cash Flows.

### **Derivative Instrument Activity**

The effect of derivative hedging instruments on the Consolidated Statements of Operations and Consolidated Statements of Comprehensive Income:

	Year Ended December 31, 2023							Year	Year Ended December 31, 2022 Year Ended December							ed December 31,	1, 2021		
(in millions)		Cost of products sold		Interest expense, net		Other (income) expense, net		ost of products sold	Interest expense, net		Other (income) expense, net		Cost of product sold		Interest expense, net		Other (income expense, net		
Total amounts of line items presented in the Consolidated Statements of Operations in which the effects of cash flow, net investment or fair value hedges are recorded		1,879	\$	81	\$	9	\$	1,795	\$	65	\$	53	\$	1,884	\$	61	s	2	
(Gain) loss on Cash Flow Hedges																			
Foreign exchange forward contracts	\$	1	\$	_	\$	_	\$	(3)	\$	_	\$	_	\$	1	\$	_	\$	_	
Interest rate swaps		_		3		_		_		3		-		_		4		_	
(Gain) loss on Hedges of Net Investment																			
Cross currency basis swaps	\$	_	\$	_	\$	(5)	\$	_	\$	_	\$	(5)	\$	_	\$	_	\$	(6)	
Foreign exchange forward contracts		_		_		(12)		_		_		(2)		_		_		(1)	
(Gain) loss on Fair Value Hedges:																			
Interest rate swaps	\$	_	\$	11	\$	_	\$	_	\$	1	\$	_	\$	_	\$	(1)	\$	_	
Foreign exchange forward contracts		_		_		_		_		_		(27)		_		_		(24)	
(Gain) loss on Derivative Instruments not Designated as Hedges																			
Foreign exchange forward contracts	\$	_	\$	_	\$	8	\$	_	\$	_	\$	(4)	\$	_	\$	_	\$	9	

	 Amount of Gain or (	Loss) Recognized i	n AOCI		Amount o	f Gain or (Lo	oss) Reclassified from Income	AOCI into
	 Year End	ed December 31,		Consolidated Statements of		Year En	ded December 31,	
(in millions)	 2023	2022	2021	Operations Location	2023		2022	2021
Cash Flow Hedges								
Foreign exchange forward contracts	\$ - \$	(1) \$	3	Cost of products sold	\$	(1) \$	3 \$	(3)
Interest rate swaps	_	_	_	Interest expense, net		(3)	(3)	(4)
Hedges of Net Investments								
Cross currency basis swaps	\$ (18) \$	30 \$	13	Other expense (income), net	\$	- \$	- \$	_
Foreign exchange forward contracts	(29)	11	10	Other expense (income), net		_	_	_
Fair Value Hedges								
Interest rate swaps	\$ — \$	- \$	_	Other expense (income), net	\$	- \$	— \$	_
Foreign exchange forward contracts	2	(2)	(1)	Interest expense, net		_	_	_

## **Consolidated Balance Sheets Location of Derivative Fair Values**

The fair value and the location of the Company's derivatives in the Consolidated Balance Sheets were as follows:

			Year Ended De	cembe	er 31, 2023		
(in millions)	Prepaid Expenses and Other Current Assets		Other Noncurrent Assets		Accrued Liabilities	Other Noncurrent Liabilities	
Designated as Hedges:							
Foreign exchange forward contracts	\$	3	\$ _	\$	4	\$	47
Interest rate swaps		_	_		9		19
Cross currency basis swaps		4	4		_		_
Total	\$	7	\$ 4	\$	13	\$	66
Not Designated as Hedges:							
Foreign exchange forward contracts	\$	5	\$ _	\$	5	\$	
Total	\$	5	\$ 	\$	5	\$	

		Year Ended De	cemb	per 31, 2022	
(in millions)	 Prepaid Expenses and Other Current Assets	 Other Noncurrent Assets		Accrued Liabilities	Other Noncurrent Liabilities
Designated as Hedges:					
Foreign exchange forward contracts	\$ 32	\$ 3	\$	5	\$ 2
Interest rate swaps	_	_		9	25
Cross currency basis swaps	4	22		_	_
Total	\$ 36	\$ 25	\$	14	\$ 27
Not Designated as Hedges:					
Foreign exchange forward contracts	\$ 3	\$ <u> </u>	\$	5	\$ <u> </u>
Total	\$ 3	\$ 	\$	5	\$ 

## **Balance Sheet Offsetting**

Substantially all the Company's derivative contracts are subject to netting arrangements; whereby the right to offset occurs in the event of default or termination in accordance with the terms of the arrangements with the counterparty. While these contracts contain the enforceable right to offset through netting arrangements with the same counterparty, the Company elects to present them on a gross basis in the Consolidated Balance Sheets.

Offsetting of financial assets and liabilities under netting arrangements at December 31, 2023 were as follows:

						Not Offset in the Balance Sheets		
(in millions)	Amounts gnized	Gross Amounts Offset in the Consolidated Balance Sheets	Pres Consoli	t Amounts ented in the idated Balance Sheets	Financial Instruments	Cash Collateral Received/Pledged	· - <u>-</u>	Net Amount
Assets								
Foreign exchange forward contracts	\$ 8	\$ —	\$	8	\$ (5)	\$ —	\$	3
Cross currency basis swaps	8	_		8	(4)	_		4
Total assets	\$ 16	<u>\$</u>	\$	16	\$ (9)	<u> </u>	\$	7
Liabilities								
Foreign exchange forward contracts	\$ 56	\$ —	\$	56	\$ (7)	\$ —	\$	49
Interest rate swaps	 28			28	(2)			26
Total liabilities	\$ 84	\$ —	\$	84	\$ (9)	\$ —	\$	75

Offsetting of financial assets and liabilities under netting arrangements at December 31, 2022 were as follows:

							Not Offset in the Balance Sheets		
(in millions)	Gross A Recog		Gross Amounts Off in the Consolidate Balance Sheets		Net Amounts Presented in the onsolidated Balance Sheets	Financial Instruments	Cash Collateral Received/Pledged	· 	Net Amount
Assets									
Foreign exchange forward contracts	\$	38	\$ -	- \$	38	\$ (7)	\$ —	\$	31
Cross currency basis swaps		26	-	_	26	(12)	_		14
Total assets	\$	64	\$	_ \$	64	\$ (19)	\$ —	\$	45
Liabilities									
Foreign exchange forward contracts	\$	12	\$ -	- \$	12	\$ (10)	s —	\$	2
Interest rate swaps		34	-	_	34	(9)	_		25
Total liabilities	\$	46	\$	<u> </u>	46	\$ (19)	\$ —	\$	27

### NOTE 20 - FAIR VALUE MEASUREMENT

The estimated fair value and carrying value of the Company's total debt was \$2,018 million and \$2,118 million, respectively, at December 31, 2023. At December 31, 2022, the estimated the fair value and carrying value was \$1,769 million and \$1,944 million, respectively. The fair value of long-term debt is based on recent trade information in the financial markets of the Company's public debt or is determined by discounting future cash flows using interest rates available at December 31, 2023 to companies with similar credit ratings for issues with similar terms and maturities. It is considered a Level 2 fair value measurement for disclosure purposes.

### Assets and liabilities measured at fair value on a recurring basis

The Company's financial assets and liabilities set forth by level within the fair value hierarchy that were accounted for at fair value on a recurring basis were as follows:

			Tour Linux	a December	,		
(in millions)		Total	Level 1		Level 2	L	evel 3
Assets							
Cross currency interest rate swaps	\$	8	\$	— \$	8	\$	_
Foreign exchange forward contracts		8		_	8		_
Total assets	\$	16	\$	<u> </u>	16	\$	
Liabilities							
Interest rate swaps	\$	28	\$	— <b>\$</b>	28	\$	_
Foreign exchange forward contracts	Ψ	56	Ψ	_	56	Ψ	_
Contingent considerations on acquisitions		4		_	_		4
Total liabilities	\$	88	\$	<u> </u>	84	\$	4
		<del></del>			<del></del>	·	
			Year Ende	ed December	31, 2022		
(in millions)		Total	Year Ende	ed December	31, 2022 Level 2	L	Level 3
(in millions) Assets	<del>_</del>	Total		ed December		I	Level 3
	\$	Total 26		ed December  — \$			Level 3
Assets	\$		Level 1		Level 2		Level 3
Assets Cross currency interest rate swaps	\$ \$	26	Level 1		Level 2		Level 3
Assets Cross currency interest rate swaps Foreign exchange forward contracts	\$	26 38	Level 1		Level 2  26 38		
Assets Cross currency interest rate swaps Foreign exchange forward contracts	\$ \$	26 38 64	Level 1		Level 2  26 38		Level 3
Assets Cross currency interest rate swaps Foreign exchange forward contracts Total assets  Liabilities Interest rate swaps	\$ \$	26 38	Level 1		Level 2  26 38	\$	
Assets Cross currency interest rate swaps Foreign exchange forward contracts Total assets  Liabilities Interest rate swaps Foreign exchange forward contracts	\$	26 38 64	Level 1  \$ \$	- \$ 	26 38 64	\$	
Assets Cross currency interest rate swaps Foreign exchange forward contracts Total assets  Liabilities Interest rate swaps	\$	26 38 64	Level 1  \$ \$	- \$ 	26 38 64	\$	

Derivative valuations are based on observable inputs to the valuation model including interest rates, foreign currency exchange rates, and credit risks. The Company utilizes interest rates swaps and foreign exchange forward contracts that are considered cash flow hedges. In addition, the Company at times employs certain cross currency interest rate swaps and foreign exchange forward contracts that are considered hedges of net investment in foreign operations. Both types of designated derivative instruments are further discussed in Note 19, Financial Instruments and Derivatives.

## Assets and liabilities measured at fair value on a recurring basis using significant unobservable inputs (level 3)

The Company's Level 3 liabilities at December 31, 2023 are related to earn-out obligations from acquisitions and licensing arrangements. The following table presents a reconciliation of the Company's Level 3 holdings measured at fair value on a recurring basis using unobservable inputs:

(in millions)	 Level 3
Balance, December 31, 2021	\$ 10
Payments	(6)
Balance, December 31, 2022	\$ 4
Payments	_
Balance, December 31, 2023	\$ 4

There were no additional purchases or transfers of Level 3 financial instruments in 2023 and 2022.

### NOTE 21 - COMMITMENTS AND CONTINGENCIES

### Contingencies

On June 7, 2018, and August 9, 2018, two putative class action suits were filed, and later consolidated, in the Supreme Court of the State of New York, County of New York claiming that the Company and certain individual defendants, violated U.S. securities laws (the "State Court Action") by making material misrepresentations and omitting required information in the December 4, 2015 registration statement filed with the SEC in connection with the 2016 merger of Sirona Dental Systems Inc. ("Sirona") with DENTSPLY International Inc. (the "Merger"). The amended complaint alleges that the defendants failed to disclose, among other things, that a distributor had purchased excessive inventory of legacy Sirona products and that three distributors of the Company's products had been engaging in anticompetitive conduct. The plaintiffs seek to recover damages on behalf of a class of former Sirona shareholders who exchanged their shares for shares of the Company's stock in the Merger. On September 26, 2019, the Court granted the Company's motion to dismiss all claims and a judgment dismissing the case was subsequently entered. On February 4, 2020, the Court denied plaintiffs' post-judgment motion to vacate or modify the judgment and to grant them leave to amend their complaint. The plaintiffs appealed the dismissal and the denial of the post-judgment motion to the Supreme Court of the State of New York, Appellate Division, First Department, and the Company cross-appealed select rulings in the Court's decision dismissing the action. The plaintiffs' appeals and the Company's cross-appealed and argued on January 12, 2021. On February 2, 2021, the Appellate Division issued its decision upholding the dismissal of the State Court Action with prejudice on statute of limitations grounds. The Plaintiffs did not appeal the Appellate Division decision.

On December 19, 2018, a related putative class action was filed in the U.S. District Court for the Eastern District of New York against the Company and certain individual defendants. The plaintiff makes similar allegations and asserts the same claims as those asserted in the State Court Action. In addition, the plaintiff alleges that the defendants violated U.S. securities laws by making false and misleading statements in quarterly and annual reports and other public statements between February 20, 2014, and August 7, 2018. The plaintiff asserts claims on behalf of a putative class consisting of (a) all purchasers of the Company's stock during the period February 20, 2014 through August 7, 2018 and (b) former shareholders of Sirona who exchanged their shares of Sirona stock for shares of the Company's stock in the Merger. The Company moved to dismiss the amended complaint on August 15, 2019. The plaintiff filed its second amended complaint on January 22, 2021, and the Company filed a motion to dismiss the second amended complaint on March 8, 2021, with briefing on the motion fully submitted on May 21, 2021. The Company's motion to dismiss was denied in a ruling by the Court on March 29, 2023 and the Company's answer to the second amended complaint was filed on May 12, 2023. On September 29, 2023, the plaintiff filed a motion for class certification. The Company's opposition to the plaintiff's motion for class certification was filed on February 8, 2024, with briefing on the plaintiff's motion to be fully completed by April 10, 2024

On June 2, 2022, the Company was named as a defendant in a putative class action filed in the U.S. District Court for the Southern District of Ohio captioned City of Miami General Employees' & Sanitation Employees' Retirement Trust v. Casey, Jr. et al., No. 2:22-cv-02371 (S.D. Ohio), and on July 28, 2022, the Company was named as a defendant in a putative class action filed in the U.S. District Court for the Southern District of New York captioned San Antonio Fire and Police Pension Fund v. Dentsply Sirona Inc. et al., No. 1:22-cv-06339 (together, the "Securities Litigation"). The complaints in the Securities Litigation are substantially similar and both allege that, during the period from June 9, 2021 through May 9, 2022, the Company, Mr. Donald M. Casey Jr., the Company's former Chief Executive Officer, violated U.S. securities laws by, among other things, making materially false and misleading statements or omissions, including regarding the manner in which the Company recognized revenue tied to distributor rebate and incentive programs. On March 27, 2023, the Court in the Southern District of Ohio ordered the transfer of the putative class action to the Southern District of New York (the "Court"). On June 1, 2023, the Court consolidated the two separate actions under case No. 1:22-cv-06339 and appointed the City of Birmingham Retirement and Relief System, the El Paso Firemen & Policemen's Pension Fund, and the Wayne County Employees' Retirement System as Lead Plaintiffs for the putative class. Lead Plaintiffs filed an amended class action complaint on July 28, 2023 (the "Amended Complaint"). In addition to asserting the same claims against the Company, Mr. Casey, and Mr. Gomez, the Amended Complaint added the Company's former Chief Accounting Officer, Mr. Ranjit S. Chadha, as a defendant (collectively, "Defendants"). On October 10, 2023, Defendants filed a motion to dismiss the Amended Complaint. Lead Plaintiffs' opposition to Defendants' motion to dismiss was filed on December 8, 2023, and Defendants' repl

In addition to the Securities Litigation, as previously disclosed, the Company voluntarily contacted the SEC following the Company's announcement on May 10, 2022, of the Audit and Finance Committee's internal investigation. The Company continues to cooperate with the SEC regarding this matter.

Separately, on July 13, 2023, Dentsply Sirona stockholder George Presura filed a shareholder derivative suit in the Delaware Court of Chancery captioned George Presura, Derivatively on Behalf of Nominal Defendant Dentsply Sirona Inc. v. Donald M. Casey Jr. et al. and Dentsply Sirona, Inc., No. 2023-0708-NAC (the "Derivative Litigation"). The complaint, filed derivatively on behalf of the Company, asserts claims against current and former members of the Company's Board of Directors and current and former executive officers, including Messrs. Casey and Gomez. The derivative complaint in this case contains allegations similar to those in the Securities Litigation, and it alleges that during the period from June 9, 2021 through July 13, 2023, various of the defendants breached fiduciary duties, committed corporate waste, and misappropriated information to conduct insider trading by making materially false and misleading statements or omissions regarding the Company's recognition of revenue tied to distributor rebate and incentive programs and distributor inventory levels. On August 4, 2023, the Delaware Court of Chancery stayed the Derivative Litigation until the earlier of a public announcement of a settlement of the Securities Litigation or a resolution of the pending motion to dismiss in the Securities Litigation.

On March 21, 2023, Mr. Carlo Gobbetti filed a claim in the Milan Chamber of Arbitration against Dentsply Sirona Italia S.r.l. ("DSI"), Italy, a wholly owned subsidiary of the Company, seeking a total of €28 million for the alleged failure to pay a portion of the purchase price pursuant to a Share Purchase Agreement, dated October 8, 2012 (the "SPA"), in which Sirona Dental Systems, S.r.l., which at the time of the SPA's execution was a wholly-owned subsidiary of Sirona Dental Systems, Inc., acquired all of the shares of MHT S.p.A., an Italian corporation, from Mr. Gobbetti, and various other sellers. Sirona Dental Systems S.r.l. merged into Dentsply Italia S.r.l. in 2018 (the surviving entity is now Dentsply Sirona Italia S.r.l.). In connection with the closing of that transaction, SIRONA Dental Systems GmbH paid an amount equal to €7 million into an escrow account (the "Escrow Account"). The proceeds of the Escrow Account were to be released to Mr. Gobbetti claims that he is entitled to receive the €7 million outstanding balance of the purchase price under the SPA, plus €21 million for damages incurred as a consequence of the failure to make the payment. Mr. Gobbetti claims that he has a right to receive the full purchase price under the SPA even if the conditions set out in the SPA to deliver a prototype of the MHT S.p.A. camera by July 2013 were not met. On May 15, 2023, DSI filed its initial statement of defense denying that Mr. Gobbetti and the other sellers were entitled to receive the funds deposited in the Escrow Account and further disputing the allegations. Following the constitution of the arbitral tribunal, hearings were held on September 13, 2023 and January 19, 2024, to illustrate and discuss their respective positions. The Parties were also permitted to further develop their arguments in one additional round of defensive briefs. On January 29, 2024, the Parties filed a statement setting out their final pleadings. The Arbitral Court eventually decided that the procedural issues raised by DSI (jur

Except as noted above, no specific amounts of damages have been alleged in these lawsuits. The Company will continue to incur legal fees in connection with these pending cases, including expenses for the reimbursement of legal fees of present and former officers and directors under indemnification obligations. The expense of continuing to defend such litigation may be significant. The Company intends to defend these lawsuits vigorously, but there can be no assurance that the Company will be successful in any defense. If any of the lawsuits are decided adversely, the Company may be liable for significant damages directly or under our indemnification obligations, which could adversely affect our business, results of operations and cash flows. At this stage, the Company is unable to assess whether any material loss or adverse effect is reasonably possible as a result of these lawsuits or estimate the range of any potential loss.

The Internal Revenue Service ("IRS") conducted an examination of the U.S. federal income tax returns for tax years 2012 through 2014. In February 2019, the IRS issued to the Company a "30-day letter" and a Revenue Agent's Report ("RAR"), relating to the Company's worthless stock deduction in 2013 in the amount of \$546 million. The RAR disallows the deduction and, after adjusting the Company's net operating loss carryforward, asserts that the Company is entitled to a refund of \$5 million for 2012, has no tax liability for 2013, and owes a deficiency of \$17 million in tax for 2014, excluding interest. In accordance with ASC 740, the Company recorded the tax benefit associated with the worthless stock deduction in the Company's 2012 financial statements. In March 2019, the Company submitted a formal protest disputing on multiple grounds the proposed taxes. The Company and its advisors discussed its position with the IRS Independent Office of Appeals (the "Appeals Office") in October 2020, and in November 2020 submitted a supplemental response to questions raised by the Appeals Office. During the first quarter of 2023, after an extended review by the Appeals Office, the Company received a notice from the IRS, allowing the Company's worthless stock deduction for tax year 2013. As a result, the Company received a refund of \$5 million for tax year 2012 with no further adjustments to the 2013 or 2014 tax return.

The IRS is conducting an examination of our U.S. federal income tax returns for the tax years 2015 through 2016. The Company received a Notice of Proposed Adjustment in April 2023 and a Revenue Agent Report in January 2024 from the IRS examination team proposing an adjustment related to an internal reorganization completed in 2016 with respect to the integration of certain operations of Sirona Dental Systems, Inc. following its acquisition in 2016. Although the proposed adjustment does not result in any additional federal income tax liability for the internal reorganization, if sustained, the proposed adjustment would result in the Company owing additional federal income taxes on a distribution of \$451 million related to a stock redemption that occurred after the internal reorganization was completed in 2016. The amount of additional federal income taxes due for 2016 is approximately \$2 million, excluding interest. The proposed adjustment, if sustained, would also result in a loss of foreign tax credits carried forward to later tax years. We believe that we accurately reported the federal income tax consequences of the internal restructuring and stock redemption in our tax returns and will submit an administrative protest with the IRS Independent Office of Appeals contesting the examination team's proposed adjustments. We intend to vigorously defend our reported positions and believe that it is more likely than not that our position will be sustained. The Company has not accrued a liability relating to the proposed tax adjustments. However, the outcome of this dispute involves a number of uncertainties, including those relating to the application of the Internal Revenue Code and other federal income tax authorities and judicial precedent. Accordingly, there can be no assurance that the dispute with the IRS will be resolved favorably.

The Company intends to vigorously defend its positions and pursue related appeals, where appropriate, in the above-described pending matters.

In addition to the matters disclosed above, the Company is, from time to time, subject to a variety of litigation and similar proceedings incidental to its business. These legal matters primarily involve claims for damages arising out of the use of the Company's products and services and claims relating to intellectual property matters including patent infringement, employment matters, tax matters, commercial disputes, competition and sales and trading practices, personal injury, and insurance coverage. The Company may also become subject to lawsuits because of past or future acquisitions or as a result of liabilities retained from, or representations, warranties or indemnities provided in connection with, divested businesses. Some of these lawsuits may include claims for punitive, consequential, and compensatory damages. Except as otherwise noted, the Company generally cannot predict the eventual outcomes, the timing of the ultimate resolutions, or the eventual oss, fines or penalties related to these pending matters. Based upon the Company's experience, current information, and applicable law, it does not believe that these proceedings and claims will have a material adverse effect on its consolidated results of operations, financial position, or liquidity. However, in the event of unexpected further developments, it is possible that the ultimate resolution of these matters, or other similar matters, if unfavorable, may be materially adverse to the Company's business, financial condition, results of operations, or liquidity.

While the Company maintains general, product, property, workers' compensation, automobile, cargo, aviation, crime, fiduciary and directors' and officers' liability insurance up to certain limits that cover certain of these claims, this insurance may be insufficient or unavailable to cover such losses. In addition, while the Company believes it is entitled to indemnification from third parties for some of these claims, these rights may also be insufficient or unavailable to cover such losses.

### Commitments

## Purchase Commitments

The Company has certain non-cancelable future commitments primarily related to long-term supply contracts for key components and raw materials. At December 31, 2023, non-cancelable purchase commitments are as follows:

(in millions)	 
2024	\$ 193
2025	77
2026	59
2027	6
2028	_
Thereafter	_
Total	\$ 335

### Off-Balance Sheet Arrangements

As of December 31, 2023, we had no material off-balance sheet arrangements that have, or are reasonably likely to have, a current or future material effect on our consolidated financial condition, results of operations, liquidity, capital expenditures or capital resources other than certain items disclosed in the sections above.

### Indemnification

In the normal course of business to facilitate sales of our products and services, we indemnify certain parties: customers, vendors, lessors, and other parties with respect to certain matters, including, but not limited to, services to be provided by us and intellectual property infringement claims made by third parties. In addition, we have indemnification agreements with our directors and our executive officers that will require us, among other things, to indemnify them against certain liabilities that may arise by reason of their status or service as directors or officers. Several of these agreements limit the time within which an indemnification claim can be made and the amount of the claim.

It is not possible to make a reasonable estimate of the maximum potential amount under these indemnification agreements due to the unique facts and circumstances involved in each agreement. Additionally, we have a limited history of prior indemnification claims and the payments made under such agreements have not had a material effect on our results of operations, cash flows or financial position. Except as noted in the "Contingencies" section herein, as of December 31, 2023, we did not have any material indemnification claims that were probable or reasonably possible. However, to the extent that valid indemnification claims arise in the future, future payments by us could be significant and could have a material adverse effect on our results of operations or cash flows in a particular period.

## SCHEDULE II

# DENTSPLY SIRONA INC. AND SUBSIDIARIES VALUATION AND QUALIFYING ACCOUNTS FOR THE YEARS ENDED DECEMBER 31, 2023, 2022, and 2021

			 Addit	ions	5			
Description	Balance Beginn		Charged (Credited) To Costs		Charged to Other	Write-offs Net of	Translation	Balance at End
(in millions)	of Peri		 And Expenses		Accounts	Recoveries	 Adjustment	of Period
Allowance for doubtful accounts:								
For the Year Ended December 31,								
2021	\$	18	\$ 2	\$	(3)	\$ (2)	\$ (2) 5	3 13
2022		13	7		(2)	(3)	(1)	14
2023		14	6		(1)	(3)	1	17
Inventory valuation reserve:								
For the Year Ended December 31,								
2021	\$	117	\$ 17	\$	_	\$ (41)	\$ (7)	86
2022		86	20		_	(17)	(7)	82
2023		82	39		_	(18)	4	107
Deferred tax asset valuation allowance:								
For the Year Ended December 31,								
2021	\$	287	\$ (10)	\$	_	\$ (3)	\$ (7)	267
2022 (a)		267	3		382	(1)	(6)	645
2023		645	279		4	(70)	5	863

<sup>(</sup>a) The increase charged to other accounts represents an increase in deferred tax assets related to the re-establishment of Luxembourg net operating loss carryforwards for which a corresponding increase to the valuation allowance was also recorded, with no net impact to tax expense.

### Item 9. Changes in and Disagreements with Accountants on Accounting and Financial Disclosure

None

#### Item 9A. Controls and Procedures

### Conclusion Regarding the Effectiveness of Disclosure Controls and Procedures

The Company's management, with the participation of the Company's Chief Executive Officer and Chief Financial Officer, evaluated the effectiveness of the Company's disclosure controls and procedures (as defined in Rules 13a-15(e) and 15d-15(e) under the Securities Exchange Act of 1934, as amended) as of the end of the period covered by this report. Based on that evaluation, the Chief Executive Officer and Chief Financial Officer concluded that the Company's disclosure controls and procedures as of December 31, 2023, the end of the period covered by this report, were effective to provide reasonable assurance that the information required to be disclosed by the Company in reports filed or submitted under the Securities Exchange Act of 1934, as amended, is recorded, processed, summarized and reported, within the time periods specified in the SEC's rules and forms and that it is accumulated and communicated to management, including the Chief Executive Officer and Chief Financial Officer, as appropriate to allow timely decisions regarding required disclosure.

### Management's Report on Internal Control Over Financial Reporting and Report of Independent Registered Public Accounting Firm

Management's report on the Company's internal control over financial reporting and the report of our independent registered public accounting firm on the effectiveness of our internal control over financial reporting are included under Item 8 of this Form 10-K.

### Changes in Internal Control Over Financial Reporting

There have been no changes in the Company's internal control over financial reporting that occurred during the quarter ended December 31, 2023 that have materially affected, or are reasonably likely to materially affect, its internal control over financial reporting.

### Remediation of Previously Reported Material Weaknesses in Internal Control over Financial Reporting

As previously described in the Explanatory Note to the Company's Annual Report on Form 10-K for the year ended December 31, 2021, as amended and filed on November 7, 2022, and the Company's Current Report on Form 8-K filed August 2, 2023, the Company identified four material weaknesses in internal control over financial reporting and has devoted substantial resources to the implementation of remediation efforts, as described most recently in the Company's Quarterly Report on Form 10-Q for the quarter ended September 30, 2023. During the fourth quarter of 2023, the Company has successfully completed the testing and evaluation necessary to conclude that, as of December 31, 2023, the previously identified material weaknesses have been remediated.

### Item 9B. Other Information

Rule 10b5-1 Trading Plans

During the year ended December 31, 2023, none of the Company's directors or executive officers (as defined in Rule 16a-1(f) under the Exchange Act) adopted or terminated any contract, instruction or written plan for the purchase or sale of Company securities that was intended to satisfy the affirmative defense conditions of Rule 10b5-1(c) or any "non-Rule 10b5-1 trading arrangement" as defined in Item 408(c) of Regulation S-K.

### Item 9C. Disclosure Regarding Foreign Jurisdiction that Prevent Inspections

Not Applicable

### PART III

## Item 10. Directors, Executive Officers and Corporate Governance

The information required under this item will be included under the captions "Election of Directors" and "Corporate Governance" in our Proxy Statement for the 2024 Annual Meeting of Stockholders (the "2024 Proxy Statement") and is incorporated herein by reference.

### Code of Ethics

The Company has a Code of Ethics and Business Conduct that applies to the Chief Executive Officer, Chief Financial Officer, Chief Accounting Officer and the Board of Directors and substantially all of the Company's management level employees. A copy of the Code of Ethics and Business Conduct is available in the Investors section of the Company's website at www.dentsplysirona.com. The Company intends to disclose any amendment to its Code of Ethics and Business Conduct that relates to any element enumerated in Item 406(b) of Regulation S-K, and any waiver from a provision of the Code of Ethics and Business Conduct granted to any director, principal executive officer, principal accounting officer, or any of the Company's other executive officers, in the Investors section of the Company's website at www.dentsplysirona.com, within four business days following the date of such amendment or waiver.

### **Item 11. Executive Compensation**

The information required under this item will be included under the captions "Directors' Compensation," "Executive Compensation" and "Human Resources Committee Interlocks and Insider Participation" in our 2024 Proxy Statement and is incorporated herein by reference except as to information required pursuant to Item 402(v) of Regulation S-K relating to pay versus performance.

### Item 12. Security Ownership of Certain Beneficial Owners and Management and Related Stockholder Matters

The information required under this item will be included under the caption "Principal Beneficial Owners of Shares" in our 2024 Proxy Statement and is incorporated herein by reference.

### Item 13. Certain Relationships and Related Transactions and Director Independence

The information required under this item will be included under the captions "Certain Relationships and Related Party Transactions" and "Corporate Governance" in our 2024 Proxy Statement and is incorporated herein by reference.

### Item 14. Principal Accounting Fees and Services

The information required under this item will be included under the caption "Ratification of Appointment of Independent Registered Public Accountants" in our 2024 Proxy Statement and is incorporated herein by reference.

### PART IV

## Item 15. Exhibits and Financial Statement Schedule

### Documents filed as part of this Report

### Financial Statements:

Management's Report on Internal Control Over Financial Reporting

Report of Independent Registered Public Accounting Firm (PCAOB ID 238)

Consolidated Statements of Operations for the years ended December 31, 2023, 2022, and 2021

Consolidated Statements of Comprehensive Income or Loss for the years ended December 31, 2023, 2022, and 2021

Consolidated Balance Sheets as of December 31, 2023 and 2022

Consolidated Statements of Equity for the years ended December 31, 2023, 2022, and 2021

Consolidated Statements of Cash Flows for the years ended December 31, 2023, 2022, and 2021

Notes to Consolidated Financial Statements

### Financial Statement Schedules:

The following financial statement schedule is included in this report: Schedule II - Valuation and Qualifying Accounts for the Years Ended December 31, 2023, 2022, and 2021.

All other schedules for which provision is made in the applicable accounting regulations of the Securities and Exchange Commission are not required to be included herein under the related instructions or are inapplicable and, therefore, have been omitted.

### Exhibits

The Exhibits listed below are filed or incorporated by reference as part of the Company's Form 10-K.

Exhibit		
Number		Description
	<u>2.1</u>	Agreement and Plan of Merger, dated as of September 15, 2015, by and among DENTSPLY International Inc., Sirona Dental Systems, Inc. and Dawkins Merger Sub Inc. (8)
	<u>2.2</u>	Equity Purchase Agreement, dated as of December 31, 2020, by and among Dentsply Sirona Inc., Straight Smile, LLC, the members of Straight Smile, LLC and Member Representative SSB, LLC (25)
	3.1 ( <u>a</u> )	Second Amended and Restated Certificate of Incorporation (10)
	<u>(b)</u>	Certificate of Amendment to Second Amended and Restated Certificate of Incorporation of Dentsply Sirona Inc., dated as of May 23, 2018 (14)
	<u>3.2</u>	Seventh Amended and Restated By-laws of DENTSPLY SIRONA Inc. (35)
	4.1 ( <u>a</u> )	United States Commercial Paper Dealer Agreement dated as of March 28, 2002 between the Company and Citigroup Global Markets Inc. (formerly known as Salomon Smith Barney Inc.) (formerly Exhibit 4.1(b)) (2)
	<u>(b)</u>	First Amendment to the United States Commercial Paper Dealer Agreement dated as of March 28, 2002 between the Company and Citigroup Global Markets Inc. (formerly known as Salomon Smith Barney Inc.) (7)
	4.2 <u>(a)</u>	United States Commercial Paper Dealer Agreement dated as of August 18, 2011 between the Company and J.P. Morgan Securities LLC (7)
	<u>(b)</u>	First Amendment to the United States Commercial Paper Dealer Agreement dated as of August 18, 2011 between the Company and J.P. Morgan Securities LLC (7)
	4.3	\$700 Million Credit Agreement, dated as of July 27, 2018 final maturity in July 26, 2024, by and among the Company, the subsidiary borrowers party thereto, the lenders party thereto, JPMorgan Chase Bank, N.A. as administrative agent, Citibank N.A. as Syndication Agent, and Wells Fargo Bank, N.A., Commerzbank AG, New York Branch, MUFG Bank, Ltd., Unicredit Bank AG New York Branch, and TD Bank, N.A. as co-documentation agents, and J.P. Morgan Chase Bank, N.A. and Citibank, N.A., as Joint Bookrumners and Joint Lead Arrangers (15)
	<u>4.4</u>	Description of the Registrant's Securities (22)

Exhibit Number	Description
4.5	Form of Indenture (5)
<u>4.6</u>	Supplemental Indenture, dated August 23, 2011 between DENTSPLY International Inc., as Issuer and Wells Fargo, National Association, as Trustee (6)
4.7 <u>(a</u>	12.55 Billion Japanese Yen Term Loan Agreement between the Company and Bank of Tokyo dated September 22, 2014 due September 28, 2019, between the Company, The Bank of Tokyo-Mitsubishi UFJ, LTD as Sole Lead Arranger, Development Bank of Japan, Inc. as Co-Arranger, The Bank of Tokyo-Mitsubishi UFJ, LTD, as Administrative Agent (7)
<u>(b</u>	First Amendment to 12.55 Billion Japanese Yen Term Loan Agreement dated December 18, 2015 between the Company and Bank of Tokyo-Mitsubishi UFJ, LTD (9)
<u>4.8</u>	United States Commercial Paper issuing and paying Agency Agreement dated as of November 4, 2014, between the Company and U.S. Bank N.A. (7)
<u>4.9</u>	Note Purchase Agreement, dated December 11, 2015, by and among the Company, Metropolitan Life Insurance Company, Prudential Retirement Insurance and Annuity Company, C.M. Life Insurance Company, The Northwestern Mutual Life Insurance Company, The Lincoln National Life Insurance Company, Manufacturers Life Reinsurance Limited, Nationwide Life Insurance Company, United of Omaha Life Insurance Company and the other purchasers listed in Schedule A thereto (9)
4.10	Note Purchase Agreement, dated October 27, 2016, by and among the Company, Metropolitan Life Insurance Company, New York Life Insurance Company, Nationwide Life Insurance Company, The Northwestern Mutual Life Insurance Company, Massachusetts Mutual Life Insurance Company, Allianz Life Insurance Company of North America, Hartford Life and Accident Insurance Company, The Lincoln National Life Insurance Company, The Guardian Life Insurance Company of America, Great-West Life & Annuity Insurance Company, The Prudential Insurance Company of America, and the other purchasers listed in Schedule A thereto (10)
<u>4.11</u>	Note Purchase Agreement, dated June 24, 2019, by and among the Company and Brighthouse Life Insurance Company, Metlife Insurance K.K., The Northwestern Mutual Life Insurance Company, Hartford Fire Insurance Company, and Hartford Life and Accident Insurance Company. (19)
<u>4.12</u>	Indenture, dated as of May 26, 2020, between DENTSPLY SIRONA Inc. and Wells Fargo Bank, National Association. (23)
<u>4.13</u>	First Supplemental Indenture, dated as of May 26, 2020, between DENTSPLY SIRONA Inc. and Wells Fargo Bank, National Association. (23)
<u>4.14</u>	Form of 3.250% Notes due 2030 (included in Exhibit 4.13). (23)
<u>4.15</u>	Consent Memorandum, dated August 11, 2022, by and among DENTSPLY SIRONA Inc., the Subsidiary Borrowers from time to time party thereto, the lender parties thereto and JPMorgan Chase Bank, N.A., as administrative agent. (32)
<u>4.16</u>	Note Purchase Agreement Amendment and Consent, dated August 26, 2022, by and among DENTSPLY SIRONA Inc. and each of the holders of Notes parties thereto, with respect to that certain Note Purchase Agreement, dated December 11, 2015, by and among the Issuers and the holders of Notes set forth therein. (32)
<u>4.17</u>	Note Purchase and Guarantee Agreement Amendment and Consent, dated August 26, 2022, by and among DENTSPLY SIRONA Inc., Sirona Dental Services GmbH and each of the holders of Notes parties thereto, with respect to that certain Note Purchase Agreement and Guarantee Agreement, dated October 27, 2016, by and among the Issuers and the holders of Notes set forth therein. (32)
<u>4.18</u>	Note Purchase Agreement Amendment and Consent, dated August 26, 2022, by and among DENTSPLY SIRONA Inc. and each of the holders of Notes parties thereto, with respect to that certain Note Purchase Agreement, dated June 24, 2019, by and among the Issuers and the holders of Notes set forth therein. (32)
<u>4.19</u>	Consent Memorandum, dated September 14, 2022, by and among DENTSPLY SIRONA Inc., the Subsidiary Borrowers from time to time party thereto, the lender parties thereto and JPMorgan Chase Bank, N.A., as administrative agent. (32)
<u>4.20</u>	Consent Memorandum, dated November 4, 2022, by and among DENTSPLY SIRONA Inc., the Subsidiary Borrowers from time to time party thereto, the lender parties thereto and JPMorgan Chase Bank, N.A., as administrative agent. (32)
<u>4.21</u>	Note Purchase Agreement Amendment No. 2 and Consent, dated November 5, 2022, by and among DENTSPLY SIRONA Inc and each of the holders of Notes parties thereto, with respect to that certain Note Purchase Agreement, dated December 11, 2015, by and among the Issuers and the holders of Notes set forth therein. (32)

- · · · ·			
Exhibit Number			Description
	4.22		Note Purchase and Guarantee Agreement Amendment No. 2 and Consent, dated November 5, 2022, by and among DENTSPLY SIRONA Inc, Sirona Dental Services GmbH and each of the holders of Notes parties thereto, with respect to that certain Note Purchase Agreement and Guarantee Agreement, dated October 27, 2016, by and among the Issuers and the holders of Notes set forth therein. (32)
	<u>4.23</u>		Note Purchase Agreement Amendment No. 2 and Consent, dated November 5, 2022, by and among DENTSPLY SIRONA Inc and each of the holders of Notes parties thereto, with respect to that certain Note Purchase Agreement, dated June 24, 2019, by and among the Issuers and the holders of Notes set forth therein. (32)
	10.1		Restricted Stock Unit Deferral Plan* (9)
	10.2	<u>(a)</u>	Trust Agreement for the Company's Employee Stock Ownership Plan between the Company and T. Rowe Price Trust Company dated as of November 1, 2000 (1)
	(b) Plan Recordkeeping Agreement for the Company's Employee Stock Ownership Plan between the Company and T. Rowe Price Trust Company dated as of November 1, (1)		
	10.3		DENTSPLY Supplemental Saving Plan Agreement dated as of December 10, 2007* (3)
10.4 DENTSPLY SIRONA Inc. Directors' Deferred Compensation Plan, as amended and restated January 1, 2019* (17)  10.5 DENTSPLY SIRONA Inc. Supplemental Executive Retirement Plan, as amended and restated January 1, 2019* (17)		DENTSPLY SIRONA Inc. Directors' Deferred Compensation Plan, as amended and restated January 1, 2019* (17)	
		DENTSPLY SIRONA Inc. Supplemental Executive Retirement Plan, as amended and restated January 1, 2019* (17)	
	<u>10.6</u>		AZ Trade Marks License Agreement, dated January 18, 2001 between AstraZeneca AB and Maillefer Instruments Holdings, S.A. (1)
	<u>10.7</u>		2010 Equity Incentive Plan, amended and restated* (9)
	<u>10.8</u>		DENTSPLY SIRONA Inc. 2016 Omnibus Incentive Plan, as amended and restated effective February 14, 2018* (13)
	<u>10.9</u>		Sirona Dental Systems, Inc. Equity Incentive Plan, as Amended* (10)
10.10 (a) Employment Agreement, dated February 12, 2018, between DENTSPLY SIRONA Inc. and Donald M. Casey Jr.* (11)			
	(b) First Amendment to Employment Agreement, dated August 3, 2018, by and between DENTSPLY SIRONA Inc. and Donald M. Casey Jr.* (17)		
		<u>(c)</u>	Second Amendment dated as of March 5, 2019 to Employment Agreement by and between DENTSPLY SIRONA Inc. and Donald M. Casey, Jr.* (18)
	10.11	<u>(a)</u>	Form of DENTSPLY SIRONA Inc. Indemnification Agreement* (12)
		<u>(b)</u>	Form of Amended and Restated DENTSPLY SIRONA Inc. Indemnification Agreement dated as of December 15, 2021* (27)
		<u>(c)</u>	Form of Amended and Restated DENTSPLY SIRONA Inc. Indemnification Agreement dated as of December 14, 2022* (33)
		<u>(d)</u>	Form of Amended and Restated DENTSPLY SIRONA Inc. Indemnification Agreement dated as of February 27, 2024* (Filed herewith)
	<u>10.12</u>		Form of Option Grant Notice Under the DENTSPLY SIRONA Inc. 2016 Omnibus Incentive Plan as amended and restated* (12)
	<u>10.13</u>		Form of Restricted Share Unit Grant Notice Under the DENTSPLY SIRONA Inc. 2016 Omnibus Incentive Plan as amended and restated* (12)
	<u>10.14</u>		Form of Performance Restricted Share Unit Grant Notice Under the DENTSPLY SIRONA Inc. 2016 Omnibus Incentive Plan as amended and restated* (12)
	<u>10.15</u>		Employee Stock Purchase Plan, dated May 23, 2018* (16)
	10.16		Non-Employee Director Compensation Policy, effective February 23, 2022* (27)
		<u>(b)</u>	Non-Employee Director Compensation Policy, effective July 27, 2023* (Filed herewith)
	<u>10.17</u>		Form of Performance Restricted Stock Unit Award Agreement* (18)

Exhibit Number		Decemention	
Nullioci	Description  10.18 Form of Restricted Share Unit Grant Notice for Directors under the DENTSPLY SIRONA Inc. 2016 Omnibus Incentive Plan as amended and restated		
	10.19	Amended and Restricted Stock Unit Deferral Plan, effective July 31, 2019* (20)	
	10.20	Offer Letter, dated June 27, 2019, between DENTSPLY SIRONA Inc. and Jorge Gomez* (20)	
	10.21	Interim Chief Executive Officer Employment Agreement by and between DENTSPLY SIRONA Inc. and John P. Groetelaars, dated April 16, 2022 (29)	
	10.22	Interim Chief Financial Officer Employment Agreement by and between DENTSPLY SIRONA Inc. and Barbara W. Bodem, dated April 16, 2022 (29)	
	10.23	Dentsply Sirona Inc. Key Employee Severance Benefits Plan, dated May 25, 2022* (29)	
	10.24	Dentsply Sirona Inc. Amended and Restated Key Employee Severance Benefits Plan, dated September 22, 2022. (32)	
	10.25	Employment Agreement between DENTSPLY SIRONA Inc. and Simon D. Campion, entered into as of August 22, 2022. (30)	
10.26 First Amendment to the Interim Chief Financial Officer Employment Agreement between DENTSPLY SIRONA Inc. and Barbara W. Bodem, dated as of Se (31)			
10.27 Offer Letter between DENTSPLY SIRONA Inc. and Glenn Coleman, entered into as of September 22, 2022. (31		Offer Letter between DENTSPLY SIRONA Inc. and Glenn Coleman, entered into as of September 22, 2022. (31)	
	10.28	Credit Agreement, dated as of May 12, 2023, among DENTSPLY SIRONA Inc., JPMorgan Chase Bank, N.A., as Administrative Agent, Citibank, N.A., as Syndication Agent, Bank of America, N.A., Commerzbank AG, New York Branch, PNC Bank, National Association, TD Bank, N.A., Truist Bank and Wells Fargo Bank, National Association as Co-Documentation Agents, JPMorgan Chase Bank, N.A., and Citibank N.A., as Joint Bookrunners and Joint Leader Arrangers, and the several lenders party thereto (34)	
	10.29	Insider Trading Policy revised July 26, 2022 (Filed herewith)	
	<u>10.30</u>	Dodd-Frank Act Restatement Clawback Policy dated November 21, 2023 (Filed herewith)	
	<u>21.1</u>	Subsidiaries of the Company (Filed herewith)	
	<u>23.1</u>	Consent of Independent Registered Public Accounting Firm - PricewaterhouseCoopers LLP (Filed herewith)	
	<u>31.1</u>	Section 302 Certification Statements Chief Executive Officer (Filed herewith)	
	<u>31.2</u>	Section 302 Certification Statements Chief Financial Officer (Filed herewith)	
	<u>32</u>	Section 906 Certification Statement (Furnished herewith)	
10	01.INS	Inline XBRL Instance Document (the instance document does not appear in the Interactive Data File because its XBRL tags are embedded within the Inline XBRL document)	
10	1.SCH	XBRL Taxonomy Extension Schema Document	
10	1.CAL	XBRL Taxonomy Extension Calculation Linkbase Document	
10	1.DEF	XBRL Taxonomy Extension Definition Linkbase Document	
	1.LAB	XBRL Extension Labels Linkbase Document	
10	1.PRE	XBRL Taxonomy Extension Presentation Linkbase Document	
	104	Cover Page Interactive Data File (formatted as Inline XBRL and contained in Exhibit 101)	

<sup>\*</sup>Management contract or compensatory plan.

- (1) Incorporated by reference to exhibit included in the Company's Form 10-K for the fiscal year ended December 31, 2000, File 0-16211.
- (2) Incorporated by reference to exhibit included in the Company's Form 10-K for the fiscal year ended December 31, 2002, File 0-16211.
- (3) Incorporated by reference to exhibit included in the Company's Form 10-K for the fiscal year ended December 31, 2007, File No. 0-16211.
- (4) Incorporated by reference to exhibit included in the Company's Form 10-K for the fiscal year ended December 31, 2008, File No. 0-16211.
- (5) Incorporated by reference to exhibit included in the Company's Registration Statement on Form S-3 dated August 15, 2011 (No. 333-176307).
- (6) Incorporated by reference to exhibit included in the Company's Form 8-K dated August 29, 2011, File no. 0-16211.
- (7) Incorporated by reference to exhibit included in the Company's Form 10-K for the fiscal year ended December 31, 2014, File no. 0-16211.
- (8) Incorporated by reference to exhibit included in the Company's Form 8-K dated September 16, 2015, File no. 0-16211.
- (9) Incorporated by reference to exhibit included in the Company's Form 10-K for the fiscal year ended December 31, 2015, File no. 0-16211.
- (10) Incorporated by reference to exhibit included in the Company's Form 10-K for the fiscal year ended December 31, 2016, File no. 0-16211.
- (11) Incorporated by reference to exhibit included in the Company's Form 8-K, dated January 17, 2018, File no.0-16211.
- (12) Incorporated by reference to exhibit included in the Company's Form 8-K, dated February 15, 2018, File no.0-16211.
- (13) Incorporated by reference to exhibit included in the Company's Form 10-K for the fiscal year ended December 31, 2017, File no. 0-16211.
- (14) Incorporated by reference to exhibit included in the Company's Form 8-K, dated May 23, 2018, File no.0-16211.
- (15) Incorporated by reference to exhibit included in the Company's Form 8-K, dated July 30, 2018, File no.0-16211.
- (16) Incorporated by reference to exhibit included in the Company's Form 10-Q for the quarterly period ended June 30, 2018, File no. 0-16211.
- (17) Incorporated by reference to exhibit included in the Company's Form 10-K for the fiscal year ended December 31, 2018, File no. 0-16211.
- (18) Incorporated by reference to exhibit included in the Company's Form 8-K, dated March 8, 2019, File no. 0-16211.
- (19) Incorporated by reference to exhibit included in the Company's Form 8-K, dated June 26, 2019, File no. 0-16211.
- (20) Incorporated by reference to exhibit included in the Company's Form 10-Q for the quarterly period ended June 30, 2019, File no. 0-16211.
- (21) Incorporated by reference to exhibit included in the Company's Form 10-Q for the quarterly period ended March 31, 2019, File no. 0-16211.
- (22) Incorporated by reference to exhibit included in the Company's Form 10-K for the fiscal year ended December 31, 2019, File no. 0-16211.
- (23) Incorporated by reference to exhibit included in the Company's Form 8-K, dated May 26, 2020, File no. 0-16211.
- (24) Incorporated by reference to exhibit included in the Company's Form 10-Q for the quarterly period ended September 30, 2020, File no. 0-16211.
- (25) Incorporated by reference to exhibit included in the Company's Form 8-K, dated January 4, 2021, File no. 0-16211.
- (26) Incorporated by reference to exhibit included in the Company's Form 10-O for the quarterly period ended June 30, 2021, File no. 0-16211.
- (27) Incorporated by reference to exhibit included in the Company's Form 10-K for the fiscal year ended December 31, 2021, File no. 0-16211.
- (28) Incorporated by reference to exhibit included in the Company's Form 8-K, dated May 31, 2022, File no. 0-16211.
- (29) Incorporated by reference to exhibit included in the Company's Form 10-Q for the quarterly period ended June 30, 2022, File no. 0-16211.
- (30) Incorporated by reference to exhibit included in the Company's Form 8-K, dated August 25, 2022, File no. 0-16211.
- $(31) \qquad \text{Incorporated by reference to exhibit included in the Company's Form 8-K, dated September 22, 2022, File no. 0-16211}$
- (32) Incorporated by reference to exhibit included in the Company's Form 10-Q for the quarterly period ended September 30, 2022, File no. 0-16211.
- (33) Incorporated by reference to exhibit included in the Company's Form 10-K for the fiscal year ended December 31, 2022, File no. 0-16211.
- (34) Incorporated by reference to exhibit included in the Company's Form 8-K, dated May 12, 2023, File no. 0-16211.
- (35) Incorporated by reference to exhibit included in the Company's Form 8-K, dated August 2, 2023, File no. 0-16211.

## Item 16. Form 10-K Summary

None.

### SIGNATURES

Pursuant to the requirements of Section 13 or 15(d) of the Securities Exchange Act of 1934, the registrant has duly caused this report to be signed on its behalf by the undersigned, thereunto duly authorized.

DENTSPLY SIRONA Inc.

Ву:	/s/	Simon D. Campion
		Simon D. Campion
		President and
		Chief Executive Officer
Date:		February 29, 2024

Pursuant to the requirements of the Securities Exchange Act of 1934, this report has been signed below by the following persons on behalf of the registrant and in the capacities and on the dates indicated.

licated.	
Simon D. Campion	February 29, 2024
Simon D. Campion	Date
President and	
Chief Executive Officer	
(Principal Executive Officer)	
Glenn G. Coleman	February 29, 2024
Glenn G. Coleman	Date
Executive Vice President and	
Chief Financial Officer	
(Principal Financial Officer)	
Richard M. Wagner	February 29, 2024
Richard M. Wagner	Date
Chief Accounting Officer	
(Principal Accounting Officer)	
Gregory T. Lucier	February 29, 2024
Gregory T. Lucier	Date
Chairman of the Board of Directors	
Eric K. Brandt	February 29, 2024
Eric K. Brandt	Date
Director	
Willie A. Deese	February 29, 2024
Willie A. Deese	Date
Director	
Brian T. Gladden	February 29, 2024
Brian T. Gladden	Date
Director	

/s/	Betsy D. Holden	February 29, 2024
	Betsy D. Holden	Date
	Director	
/s/	Clyde R. Hosein	February 29, 2024
	Clyde R. Hosein	Date
	Director	
/s/	Jonathan J. Mazelsky	February 29, 2024
	Jonathan J. Mazelsky	Date
	Director	
/s/	Leslie F. Varon	February 29, 2024
	Leslie F. Varon	Date
	Director	
/s/	Janet S. Vergis	February 29, 2024
	Janet S. Vergis	Date
	Director	
/s/	Dorothea Wenzel	February 29, 2024
	Dorothea Wenzel	Date
	Director	

## **INDEMNIFICATION AGREEMENT**

This Indemnification Agreement, dated as of	, 20_	_, is made by
and between DENTSPLY SIRONA INC., a Delaware corporation (the '	'Corporat	ion") and
(the "Indemnitee").	•	

# **RECITALS**

- A. The Corporation recognizes that competent and experienced persons are increasingly reluctant to serve or to continue to serve as directors or officers of corporations unless they are protected by comprehensive liability insurance or indemnification, or both, due to increased exposure to litigation costs and risks resulting from their service to such corporations, and due to the fact that the exposure frequently bears no reasonable relationship to the compensation of such directors and officers;
- B. The statutes and judicial decisions regarding the duties of directors and officers are often difficult to apply, ambiguous, or conflicting, and therefore fail to provide such directors and officers with adequate, reliable knowledge of legal risks to which they are exposed or information regarding the proper course of action to take;
- C. The Corporation and Indemnitee recognize that plaintiffs often seek damages in such large amounts and the costs of litigation may be so enormous (whether or not the case is meritorious), that the defense and/or settlement of such litigation is often beyond the personal resources of directors and officers;
- D. The Corporation believes that it is unfair for its directors and officers to assume the risk of judgments and other expenses which may occur in cases in which the director or officer received no personal profit and in cases where the director or officer was not culpable;
- E. The Corporation, after reasonable investigation, has determined that the liability insurance coverage presently available to the Corporation may be inadequate in certain circumstances to cover all possible exposure for which Indemnitee should be protected. The Corporation believes that the interests of the Corporation and its stockholders would best be served by a combination of such insurance and the indemnification by the Corporation of the directors and officers of the Corporation;
- F. The Corporation's By-laws require the Corporation to indemnify its directors and officers under certain circumstances and expressly provide that the indemnification provisions set forth therein are not exclusive, and contemplate that contracts may be entered into between the Corporation and its directors and officers with respect to indemnification;
- G. Section 145 of the Delaware General Corporation Law ("Section 145"), under which the Corporation is organized, empowers the Corporation to indemnify its officers, directors, employees and agents by agreement and to indemnify persons who serve, at the request of the Corporation, as the directors, officers, employees or agents of other corporations or enterprises, and expressly provides that the indemnification provided by Section 145 is not exclusive;

- H. The Board of Directors has determined that contractual indemnification as set forth herein is not only reasonable and prudent but also promotes the best interests of the Corporation and its stockholders;
- I. The Corporation desires and has requested Indemnitee to serve or continue to serve as a director or officer of the Corporation and/or one or more subsidiaries or affiliates of the Corporation free from undue concern for unwarranted claims for damages arising out of or related to such services to the Corporation and/or one or more subsidiaries or affiliates of the Corporation; and
- J. Indemnitee is willing to serve, continue to serve or to provide additional service for or on behalf of the Corporation on the condition that Indemnitee is furnished the indemnity and other rights provided for herein, in addition to the protections afforded by the Corporation's Certificate of Incorporation and By-laws, and the applicable policies of insurance maintained by the Corporation.

## AGREEMENT

NOW, THEREFORE, in consideration of the mutual covenants and agreements set forth below, and other good and valuable consideration, the receipt and adequacy of which are hereby acknowledged, the parties hereto, intending to be legally bound, hereby agree as follows:

## Section 1. Indemnification Generally.

In accordance with and subject to the terms and conditions of this Agreement, to the fullest extent permitted by the laws of the State of Delaware:

(a) Proceedings Other Than Proceedings by or in the Right of the Corporation. The Corporation shall indemnify and hold harmless Indemnitee from any and all Expenses and Liabilities incurred by Indemnitee by reason of a Proceeding (other than a Proceeding by or in the right of the Corporation, which shall be addressed by Subsection 1(b) of this Agreement) to which Indemnitee was or is a party or participant (as a witness or otherwise) or is threatened to be made a party or participant (as a witness or otherwise) by reason of the fact of Indemnitee's Corporate Status if Indemnitee acted in good faith and in a manner Indemnitee reasonably believed to be in or not opposed to the best interests of the Corporation, and, with respect to any criminal action, suit or proceeding, if Indemnitee had no reasonable cause to believe Indemnitee's conduct was unlawful.

(b) Proceedings by or in the Right of the Corporation. The Corporation shall indemnify and hold harmless Indemnitee from any and all Expenses and Liabilities incurred by Indemnitee by reason of a Proceeding by or in the right of the Corporation if Indemnitee acted in good faith and in a manner Indemnitee reasonably believed to be in or not opposed to the best interests of the Corporation, unless Indemnitee shall have been adjudged in such Proceeding to be liable to the Corporation, in which case no indemnification shall be made unless and to the extent (and only to the extent) that, the Delaware Court of Chancery or the court in which such Proceeding was brought shall determine upon application that, despite the adjudication of liability but in view of all the circumstances of the case, Indemnitee is fairly and reasonably entitled to indemnity for such expenses which the Delaware Court of Chancery or such other court shall deem proper.

## Section 2. Successful Defense; Partial Indemnification.

- (a) To the extent that Indemnitee has been successful on the merits or otherwise in defense of any Proceeding, Indemnitee shall be indemnified against all Expenses incurred in connection therewith.
- (b) To the extent that Indemnitee is not wholly successful in the defense of a Proceeding but is successful, on the merits or otherwise, as to one or more but less than all constituent claims, charges, issues or matters in such Proceeding, the Corporation shall indemnify Indemnitee against all Expenses incurred by Indemnitee on Indemnitee's behalf in connection with each successfully resolved constituent claim, charge, issue or matter.
- (c) For purposes of this Agreement and without limiting the foregoing, if any Proceeding (or, for purposes of Section 2(b) above, any constituent claim, charge, issue or matter with respect to such Proceeding) is disposed of in any manner (including by a dismissal with or without prejudice), without any of (i) the imposition of Liabilities on the Indemnitee, (ii) an adjudication that Indemnitee is liable to the Corporation, (iii) a plea of guilty or nolo contendere by Indemnitee, (iv) an adjudication that Indemnitee did not act in good faith, (v) an adjudication that Indemnitee did not act in a manner Indemnitee reasonably believed to be in or not opposed to the best interests of the Corporation, or (vi) with respect to any criminal proceeding, an adjudication that Indemnitee had reasonable cause to believe Indemnitee's conduct was unlawful, Indemnitee shall be considered for the purposes of Section 2 hereof to have been wholly successful with respect thereto, and shall be entitled to indemnification hereunder.
- (d) If Indemnitee is entitled under any provision of this Agreement to indemnification by the Corporation for some or a portion of the Expenses or Liabilities incurred by Indemnitee or on Indemnitee's behalf in connection with any Proceeding but not, however, for the total amount thereof, the Corporation shall nevertheless indemnify Indemnitee for the portion of such Expenses and Liabilities to which Indemnitee is entitled.

Section 3. Determination That Indemnification Is Proper; Presumptions.

- (a) Any indemnification to which Indemnitee is entitled pursuant to Sections 1(a) or 1(b) of this Agreement shall (unless otherwise ordered by a court) be made by the Corporation unless a determination is made that indemnification of Indemnitee is not proper in the circumstances because Indemnitee failed to act in good faith and in a manner Indemnitee reasonably believed to be in or not opposed to the best interests of the Corporation, or, with respect to any criminal action, suit or proceeding, Indemnitee had reasonable cause to believe Indemnitee's conduct was unlawful. The Corporation shall have the burden of proof to overcome the presumption that the Indemnitee is entitled to indemnification pursuant to Sections 1(a) or 1(b) of this Agreement. Any such determination shall be made, (i) by a majority vote of the Disinterested Directors, even if less than a quorum, (ii) by a majority vote of a committee of Disinterested Directors designated by majority vote of Disinterested Directors, even if less than a quorum, (iii) by a majority vote of a quorum of the outstanding shares of stock of all classes entitled to vote on the matter, voting as a single class, which quorum shall consist of stockholders who are not at that time parties to the Proceeding in question, (iv) by Independent Legal Counsel, or (v) by a court of competent jurisdiction; provided, however, that if a Change in Control shall have occurred or indemnification is sought in connection with a Corporation Authorized Proceeding, an indemnification determination hereunder shall be made by Independent Legal Counsel in a written opinion to the Board of Directors, a copy of which shall be delivered to Indemnitee.
- (b) In making any determination with respect to whether Indemnitee has acted in good faith and in a manner Indemnitee reasonably believed to be in or not opposed to the best interests of the Corporation, or, with respect to any criminal action, suit or proceeding, Indemnitee had no reasonable cause to believe Indemnitee's conduct was unlawful, the person, persons or entity making such determination shall, to the fullest extent not prohibited by law, presume that Indemnitee is entitled to Indemnification under this agreement unless clear and convincing evidence to the contrary is adduced.
- (c) The termination of any action, suit or proceeding by judgment, order, settlement, conviction, or upon a plea of guilty, nolo contendere or its equivalent, shall not, of itself, adversely affect the right of Indemnitee to indemnification or create a presumption that Indemnitee did not act in good faith and in a manner which Indemnitee reasonably believed to be in or not opposed to the best interests of the Corporation, and, with respect to any criminal action or proceeding, had reasonable cause to believe that Indemnitee's conduct was unlawful.
- (d) For purposes of any determination of good faith, Indemnitee shall be deemed to have acted in good faith if Indemnitee's action is based on the records or books of account of the Corporation, including financial statements, or on information supplied to Indemnitee by the officers of the Corporation in the course of their duties, or on the advice of legal counsel for the Corporation or on information or records given or reports made to the Corporation by an independent certified public accountant or by an appraiser or other expert selected by the Corporation. The provisions of this Section 3(d) shall not be deemed to be exclusive or to limit in any way the other circumstances in which Indemnitee may be deemed or found to have acted in good faith for purposes of any determination under this Agreement.

- (e) A person who acted in good faith and in a manner such person reasonably believed to be in the interest of the participants and beneficiaries of an employee benefit plan shall be deemed to have acted in a manner "not opposed to the best interests of the Corporation" as referred to in this Agreement.
- (f) The knowledge and/or actions, or failure to act, of any other director, trustee, partner, managing member, fiduciary, officer, agent or employee of the Corporation or any other enterprise shall not be imputed to Indemnitee for purposes of any determination made under this Agreement.
- Section 4. <u>Advance Payment of Expenses; Notification and Defense of Claim; Witness Expenses.</u>
- (a) Expenses incurred by Indemnitee in defending a threatened or pending civil, criminal, administrative or investigative action, suit or proceeding, or in connection with an action by Indemnitee pursuant to Section 5(b), shall be paid by the Corporation in advance of the final disposition of such action, suit or proceeding within thirty (30) days after receipt by the Corporation of (i) a statement or statements from Indemnitee requesting such advance or advances from time to time, and (ii) an executed undertaking by or on behalf of Indemnitee to repay such amount or amounts if, and to the extent that, it shall ultimately be determined that Indemnitee is not entitled to be indemnified by the Corporation for such Expenses. Such undertaking shall be accepted without reference to the financial ability of Indemnitee to make such repayment. Advances shall be unsecured and interest-free.
- (b) Promptly after receipt by Indemnitee of notice of the commencement of any Proceeding, Indemnitee shall, if a claim for indemnity or advancement of Expenses is to be made against the Corporation hereunder, notify the Corporation of the commencement thereof; provided, however, that any failure to promptly notify the Corporation of the commencement of the action, suit or proceeding, or Indemnitee's request for indemnification, will not relieve the Corporation from any liability that it may have to Indemnitee hereunder, except to the extent the Corporation is actually and materially prejudiced in its defense of such action, suit or proceeding as a result of such failure.

(c) In the event the Corporation shall be obligated pursuant to Section 4(a) to advance amounts of Expenses incurred by Indemnitee with respect to a Proceeding, and except as otherwise set forth in this Section 4(c), the Corporation shall be entitled to assume the defense of such action, suit or proceeding, with counsel reasonably acceptable to Indemnitee, upon the delivery to Indemnitee of written notice of its election to do so. After delivery of such notice, approval of such counsel by Indemnitee and the retention of such counsel by the Corporation, the Corporation will not be liable to Indemnitee under this Agreement for any fees of counsel subsequently incurred by Indemnitee with respect to the same Proceeding, provided that (1) Indemnitee shall have the right to employ Indemnitee's own counsel in such Proceeding at Indemnitee's expense and (2) if (i) the employment of separate counsel by Indemnitee has been previously authorized in writing by the Corporation, (ii) at any time during the Proceeding, the Corporation or Indemnitee shall have reasonably determined that separate counsel should be engaged for Indemnitee, or (iii) the Corporation shall not, in fact, have employed counsel to assume the defense of such Proceeding, then the Expenses of Indemnitee's counsel shall be at the expense of the Corporation, except as otherwise expressly provided by this Agreement. The Corporation shall not be entitled, without the consent of Indemnitee, to assume the defense of any claim (X) brought by or in the right of the Corporation, (Y) as to which counsel for the Corporation or Indemnitee shall have reasonably made the conclusion provided for in clause (ii) above or (Z) that involves criminal charges being brought solely against the Indemnitee and does not otherwise implicate the Corporation. The Corporation or the Indemnitee, as the case may be, shall not settle any Proceeding (in whole or in part) as to which it has assumed the defense pursuant to this Section 4(c) in any manner which would impose any Expense, judgment, Liability or limitation on the other party without such party's prior written consent, such consent not to be unreasonably withheld.

(d) Notwithstanding any other provision of this Agreement to the contrary, to the extent that Indemnitee is, by reason of Indemnitee's Corporate Status, made a witness in or otherwise subjected to non-party discovery or other process with respect to any action, suit, claim, counterclaim, cross-claim, hearing, arbitration or other alternate dispute resolution mechanism, proceeding, or investigation (in each case, whether formal or informal, and whether civil, criminal, regulatory, administrative, arbitrative or investigatory) at a time when Indemnitee is not a party to such action, suit, claim, counterclaim, cross-claim, hearing, arbitration or other alternate dispute resolution mechanism, proceeding, or investigation (in each case, whether formal or informal, and whether civil, criminal, regulatory, administrative, arbitrative or investigatory), the Corporation shall indemnify Indemnitee against all Expenses actually and reasonably incurred by Indemnitee or on Indemnitee's behalf in connection therewith.

Section 5. Procedure for Indemnification

(a) To obtain indemnification hereunder, Indemnitee shall submit to the Corporation a written request, including therein or therewith such documentation and information as is reasonably available to Indemnitee and is reasonably necessary to determine whether and to what extent Indemnitee is entitled to indemnification. The Corporation shall, promptly upon receipt of such a request for indemnification, advise the Board of Directors in writing that Indemnitee has requested indemnification. Indemnitee shall reasonably cooperate with the person, persons or entity making such determination with respect to Indemnitee's entitlement to indemnification hereunder. Any Expenses incurred by Indemnitee in so cooperating shall be borne by the Corporation (irrespective of the determination as to Indemnitee's entitlement to indemnification with respect to the underlying Proceeding for which indemnification is being sought) and the Corporation shall indemnify and hold Indemnitee harmless therefrom.

(b) The Corporation's determination whether to grant Indemnitee's indemnification request shall be made promptly, and in any event within 60 days following receipt of a request for indemnification pursuant to Section 5(a). The right to indemnification as granted by Section 1 of this Agreement shall be enforceable by Indemnitee in any court of competent jurisdiction if the Corporation denies such request, in whole or in part, or fails to respond within such 60-day period. It shall be a defense to any such action (other than an action brought to enforce a claim for the advancement of Expenses under Section 4 hereof where the required undertaking, if any, has been received by the Corporation) that Indemnitee has failed to act in good faith and in a manner Indemnitee reasonably believed to be in or not opposed to the best interests of the Corporation, or, with respect to any criminal action, suit or proceeding, Indemnitee had reasonable cause to believe Indemnitee's conduct was unlawful, but the burden of proving such defense, by clear and convincing evidence, shall be on the Corporation. Neither (i) the failure of the Corporation (or its Board of Directors, one of its committees, its Independent Legal Counsel, or its stockholders) to have made a determination prior to the commencement of such action that indemnification of Indemnitee is proper in the circumstances because Indemnitee acted in good faith and in a manner Indemnitee reasonably believed to be in or not opposed to the best interests of the Corporation, or, with respect to any criminal action, suit or proceeding, Indemnitee had no reasonable cause to believe Indemnitee's conduct was unlawful, nor (ii) the fact that there has been an actual determination by the Corporation (or its Board of Directors, one of its committees, its Independent Legal Counsel, or its stockholders, as applicable) that Indemnitee has not met such applicable standard of conduct, shall be a defense to the action or create a presumption that Indemnitee has or has not met the applicable standard of conduct. Indemnitee shall have the right to employ Indemnitee's own counsel in connection with establishing Indemnitee's right to indemnification. In all events, the Corporation shall pay (i) all of the Expenses of the Independent Legal Counsel incurred in connection with successfully establishing Indemnitee's right to indemnification and (ii) if applicable, all Expenses of Indemnitee's own counsel incurred in connection with successfully establishing Indemnitee's right to indemnification. The Indemnitee's other Expenses incurred in connection with successfully establishing Indemnitee's right to indemnification, in whole or in part, in any such proceeding or otherwise shall also be indemnified by the Corporation.

- (c) The Indemnitee shall be presumed to be entitled to indemnification under this Agreement upon submission of a request for indemnification pursuant to this Section 5, and the Corporation shall have the burden of proof in overcoming that presumption in reaching a determination contrary to that presumption. Such presumption shall be used as a basis for a determination of entitlement to indemnification unless the Corporation overcomes such presumption by clear and convincing evidence. A determination by the Corporation (including by its directors or any Independent Legal Counsel) that Indemnitee has not satisfied any applicable standard of conduct or the failure to make such determination may not be used as a defense to any legal proceedings brought by Indemnitee to secure indemnification or reimbursement or advance payment of Expenses by the Corporation hereunder or create a presumption that Indemnitee has not met any applicable standard of conduct.
- (d) If it is determined that Indemnitee is entitled to indemnification, payment shall be timely made after that determination.
- (e) Notwithstanding anything in this Agreement to the contrary, no determination as to entitlement to indemnification under this Agreement shall be required to be made prior to the final disposition of any Proceeding.

## Section 6. Insurance; Subrogation; Other Indemnitors.

- (a) The Corporation hereby covenants and agrees to use commercially reasonable efforts to purchase and maintain Directors' and Officers' liability insurance ("D&O Insurance") from established and reputable carriers in reasonable amounts on behalf of Indemnitee who is or was a director or officer of the Corporation, and may purchase and maintain insurance on behalf of Indemnitee who is or was serving at the request of the Corporation as a director, officer, employee or agent of another corporation, partnership, joint venture, trust, employee benefit plan or other enterprise against any liability asserted against, and incurred by, Indemnitee or on Indemnitee's behalf in any such capacity, or arising out of Indemnitee's status as such, whether or not the Corporation would have the power to indemnify Indemnitee against such liability under the provisions of this Agreement or under applicable law. Indemnitee shall be covered by the Corporation's D&O Insurance in accordance with its or their terms to the maximum extent of the coverage available for any similarly-situated director or officer under such policy or policies. Upon written request by Indemnitee, the Corporation shall provide copies of all policies of D&O Insurance applicable to the Corporate Status of Indemnitee obtained and maintained in accordance with this Section 6(a).
- (b) If the Corporation has such insurance in effect at the time the Corporation receives from Indemnitee any notice of the commencement of a Proceeding, the Corporation shall give prompt notice of the commencement of such Proceeding to the insurer(s) in accordance with the procedures set forth in the applicable policy or policies of insurance. The Corporation shall thereafter take all necessary or desirable action to cause such insurers to pay, on behalf of the Indemnitee, all amounts payable as a result of such Proceeding in accordance with the terms of such policy. The failure or refusal of any such insurer to pay any such amount shall not affect or impair the obligations of the Corporation under this Agreement.

- (c) In the event of any payment by the Corporation under this Agreement, the Corporation shall be subrogated to the extent of such payment to all of the rights of recovery of Indemnitee with respect to any other party, including, without limitation, under any applicable policy of insurance and Indemnitee shall execute all papers required and take all action necessary to secure such rights, including execution of such documents as are necessary to enable the Corporation to bring suit to enforce such rights in accordance with the terms of such insurance policy. The Corporation shall pay or reimburse all Expenses actually and reasonably incurred by Indemnitee in connection with such subrogation.
- (d) The Corporation shall not be liable under this Agreement to make any payment of amounts otherwise indemnifiable hereunder (including, but not limited to, any advances, judgments, fines, ERISA excise taxes or penalties, and amounts paid in settlement) to the extent those amounts are received by or on behalf of Indemnitee from any other third party, whether pursuant to any insurance policy, contract, agreement or otherwise.
- Section 7. <u>Certain Definitions</u>. For purposes of this Agreement, the following definitions shall apply:
- (a) The term "Change in Control" means a change in control of the Corporation occurring after the date hereof of a nature that would be required to be reported in response to Item 6(e) of Schedule 14A of Regulation 14A (or in response to any similar item on any similar schedule or form) promulgated under the Securities Exchange Act of 1934, as amended (the "Exchange Act"), whether or not the Corporation is then subject to such reporting requirement; provided, however, that, without limitation, such a Change in Control shall be deemed to have occurred if after the date hereof:
- (i) any "person" (as such term is used in Sections 13(d) and 14(d) of the Exchange Act) is or becomes the "beneficial owner" (as defined in Rule 13d-3 under the Exchange Act), directly or indirectly, of securities of the Corporation representing 15% or more of the outstanding shares entitled to vote generally in the election of directors without the prior approval of at least two-thirds of the members of the Board of Directors in office immediately prior to the time such person becomes such a beneficial owner;
- (ii) there occurs a proxy contest, or the Corporation is a party to a merger, consolidation, sale of assets, plan of liquidation or other reorganization not approved by at least two-thirds of the members of the Board of Directors then in office, as a consequence of which members of the Board of Directors in office immediately prior to such transaction or event constitute less than a majority of the Board of Directors thereafter; or
- (iii) during any period of two consecutive years, individuals who at the beginning of such period constituted the Board of Directors (together with any new directors whose election or nomination for election by the Corporation's stockholders was approved by a vote of at least two-thirds of the directors then still in office who either were directors at the beginning of such period or whose election or nomination for election was previously so approved) shall cease for any reason other than death or disability to constitute a majority of the Board of Directors then in office.

- (b) The term "Corporate Status" means the status of or service by Indemnitee in the capacity of a director, officer, employee or agent of the Corporation or, at the request of the Corporation, as a director, officer, trustee, administrator, general partner, managing member, fiduciary, board of directors' committee member, employee or agent of any other corporation, limited liability company, partnership, joint venture, trust, employee benefit plan or other enterprise. The term "Corporate Status" shall be broadly construed and shall include, without limitation, any actual or alleged act or omission to act in such capacity. For purposes of this Agreement, Indemnitee's service shall be deemed to be "at the request of the Corporation" if such service is (i) with respect to any subsidiary of DENTSPLY SIRONA Inc., or (ii) as a director, officer, employee or agent of the Corporation which imposes duties on, or involves services by, such director, officer, employee or agent with respect to an employee benefit plan, its participants or beneficiaries; provided, however, that this list is intended to be illustrative and not exhaustive and nothing contained herein shall serve to limit the circumstances under which Indemnitee may be deemed to be serving "at the request of the Corporation" for purposes of this Agreement.
- (c) The term "Corporation" shall, in addition to DENTSPLY SIRONA Inc., be defined for purposes hereunder to include, in addition to the resulting corporation, any constituent corporation (including any constituent of a constituent) absorbed in a consolidation or merger which, if its separate existence had continued, would have had power and authority to indemnify its directors, officers, and employees or agents, so that any person who is or was a director, officer, employee or agent of such constituent corporation, or is or was serving at the request of such constituent corporation as a director, officer, employee or agent of another corporation, partnership, joint venture, trust, employee benefit plan or other enterprise, shall stand in the same position under the provisions of this Agreement with respect to the resulting or surviving corporation as Indemnitee would have with respect to such constituent corporation if its separate existence had continued.
- (d) The term "Disinterested Directors" means those directors who are not and were not parties to, or threatened to be made a party to, the Proceeding that is the subject of the deliberations in question.

- (e) The term "Expenses" means all direct and indirect costs (including without limitation attorneys' fees, retainers, court costs, transcripts, fees of experts, witness fees, travel expenses, duplicating costs, printing and binding costs, telephone charges, postage, delivery service fees, and all other disbursements or expenses) actually and reasonably incurred by or on behalf of Indemnitee in connection with (i) prosecuting, defending, preparing to prosecute or defend, investigating, being or preparing to be a witness in, or otherwise participating in, a Proceeding or (ii) establishing, interpreting, defending or enforcing a right to indemnification under this Agreement, the Corporation's By-laws, Section 145 of the General Corporation Law of the State of Delaware or otherwise. "Expenses" also shall include (1) amounts incurred in connection with any appeal resulting from any Proceeding, including the premium, security for, and other costs relating to any cost bond, supersedeas bond, or other appeal bond or its equivalent; (2) any federal, state, local or foreign taxes imposed on Indemnitee as a result of the actual or deemed receipt of any payments under this Agreement (on a grossed up basis); and (3) any interest, assessments or other charges in respect of the foregoing. For purposes of this Agreement, the parties agree that the term "Expenses" in any instance shall be broadly construed, and that the above list is intended to be illustrative and not exhaustive and nothing contained therein shall serve to limit the possible scope of costs considered to be "Expenses" hereunder; provided, however, for the avoidance of doubt, that "Expenses" shall not include any Liabilities.
- (f) The term "Independent Legal Counsel" means a law firm, or a member of a law firm, that is experienced in matters of corporation law and neither is, nor in the past five years has been, retained to represent: (i) the Corporation, the Indemnitee or one of the other directors of the Corporation in any matter material to any such party, or (ii) any other party to the action, suit or proceeding giving rise to a claim for indemnification hereunder. Independent Legal Counsel shall be selected by the Corporation, with the approval of Indemnitee, which approval will not be unreasonably withheld; provided, however, that Independent Legal Counsel shall be selected by Indemnitee, with the approval of the Board of Directors, which approval will not be unreasonably withheld (i) from and after the occurrence of a Change in Control, and (ii) in connection with an action, suit or proceeding by or in the right of the Corporation authorized or not disapproved by the Board of Directors alleging claims against Indemnitee that, if sustained, reasonably might give rise to a judgment for money damages of more than \$1,000,000 and/or injunctive relief ("Corporation Authorized Proceeding"). The Expenses of Independent Legal Counsel shall be paid by the Corporation.
- (g) The term "Liabilities" means any direct or indirect payments, losses or liabilities of any type or nature whatsoever, including, without limitation, any judgments, fines (including any excise taxes assessed with respect to any employee benefit plan), penalties, third party attorneys' fees, amounts paid in settlement, arbitration or mediation, or amounts forfeited or reimbursed (including all interest, assessments and other charges paid or payable in connection with or in respect of any of the foregoing), arising out of or in connection with any Proceeding; provided, however, that "Liabilities" shall not include any Expenses.

(h) The term "Proceeding" means any threatened, pending or completed action, suit, claim, counterclaim, cross-claim, hearing, arbitration or other alternate dispute resolution mechanism, proceeding, or investigation (in each case, whether formal or informal, and whether civil, criminal, regulatory, administrative, arbitrative or investigatory) commenced by or on behalf of a third party, a government agency, the Corporation, its Board of Directors, or a committee thereof, in which Indemnitee was, is or will be involved as a party, potential party, non-party witness or otherwise by reason of the Corporate Status of Indemnitee, or by reason any action (or failure to act) alleged to have been taken or omitted while serving in any Corporate Status, and, for purposes of clarity, shall include any demand or claim for contribution brought against Indemnitee by reason of Indemnitee's Corporate Status by any director, officer, employee or agent of the Corporation, other than Indemnitee, based upon or alleging the joint liability of Indemnitee. For purposes of this Agreement, "Proceeding" shall also include any inquiry, hearing, written demand, or other circumstances that Indemnitee believes in good faith may lead to the institution or initiation of any of the aforementioned. For purposes of this Agreement, the term "Proceeding" in any instance shall be broadly construed to include all preparatory and procedural aspects thereof, including, without limitation, the investigation, preparation, prosecution, defense, settlement, arbitration and appeal of, and the giving of testimony or the collection, preservation or production of documents with respect to such Proceeding.

Section 8. <u>Limitation on Indemnification</u>. Notwithstanding any other provision herein to the contrary, the Corporation shall not be obligated pursuant to this Agreement:

- (a) Claims Initiated by Indemnitee. To indemnify or advance Expenses to Indemnitee with respect to an action, suit or proceeding (or part thereof) initiated by Indemnitee, except with respect to an action, suit or proceeding brought to establish or enforce a right to indemnification (which shall be governed by the provisions of Section 8(b) of this Agreement), unless such action, suit or proceeding (or part thereof) was authorized or consented to in writing by the Board of Directors of the Corporation;
- (b) Action for Indemnification. To indemnify Indemnitee for any Expenses incurred by Indemnitee with respect to any action, suit or proceeding instituted by Indemnitee to enforce or interpret this Agreement, unless Indemnitee is successful in establishing Indemnitee's right to indemnification in such action, suit or proceeding, in whole or in part, or unless and to the extent that the court in such action, suit or proceeding shall determine that, despite Indemnitee's failure to establish their right to indemnification, Indemnitee is entitled to indemnity for such Expenses; provided, however, that nothing in this Section 8(b) is intended to limit the Corporation's obligation with respect to the advancement of Expenses to Indemnitee in connection with any such action, suit or proceeding instituted by Indemnitee to enforce or interpret this Agreement, as provided in Section 4 hereof, or to indemnify Indemnitee for Expenses incurred by Indemnitee in the course of cooperating with the Corporation in the process for determining Indemnitee's rights to indemnification, as provided in Section 5 hereof;
- (c) Section 16 Violations. To indemnify Indemnitee on account of any Proceeding with respect to which final judgment is rendered against Indemnitee for payment or an accounting of profits arising from the purchase or sale by Indemnitee of securities subject to Section 16(b) of the Exchange Act, as amended, or any similar successor statute;

12

- (d) Sarbanes-Oxley; Clawbacks. To indemnify Indemnitee for any reimbursement of the Corporation by Indemnitee of any bonus or other incentive-based or equity-based compensation or of any profits realized by Indemnitee from the sale of securities of the Corporation, as required in each case under the Exchange Act or applicable law (including without limitation (i) any such reimbursements that arise from an accounting restatement of the Corporation pursuant to Section 304 of the Sarbanes-Oxley Act of 2002 (the "Sarbanes-Oxley Act") or Section 954 of the Dodd-Frank Wall Street Reform and Consumer Protection Act, or (ii) the payment to the Corporation of profits arising from the purchase and sale by Indemnitee of securities in violation of Section 306 of the Sarbanes-Oxley Act or (iii) any such recoupments or reimbursements that arise pursuant to any compensation recoupment or clawback policy adopted by the Board or any committee of the Board, including, but not limited to, any such policy adopted to comply with stock exchange listing requirements implementing Section 10D of the Exchange Act);
- (e) ERISA. To indemnify Indemnitee for amounts for which the Indemnitee may not be indemnified pursuant to Section 410(a) of ERISA; or
- (f) Non-compete and Non-disclosure. To indemnify Indemnitee in connection with Proceedings involving the enforcement of non-compete and/or non-disclosure agreements or the non-compete and/or non-disclosure provisions of employment, consulting or similar agreements the Indemnitee may be a party to with the Corporation, or any subsidiary of the Corporation or any other applicable foreign or domestic corporation, partnership, joint venture, trust or other enterprise, if any.

Section 9. <u>Certain Settlement Provisions</u>. Notwithstanding any other provision of this Agreement, the Corporation shall have no obligation to indemnify Indemnitee under this Agreement for amounts paid in settlement of any Proceeding undertaken without the Corporation's prior written consent, which shall not be unreasonably withheld. The Corporation shall not settle any action, suit or proceeding in any manner that would impose any Expense, judgment, Liability, obligation or limitation on Indemnitee without Indemnitee's prior written consent, such consent not to be unreasonably withheld.

Section 10. <u>Savings Clause</u>. If any provision or provisions of this Agreement shall be held to be invalid, illegal or unenforceable for any reason whatsoever: (a) the validity, legality and enforceability of the remaining provisions of this Agreement (including each portion of any Section of this Agreement containing any such provision held to be invalid, illegal or unenforceable, that is not itself invalid, illegal or unenforceable) shall not in any way be affected or impaired thereby and shall remain enforceable to the fullest extent permitted by law; (b) such provision or provisions shall be deemed reformed to the extent necessary to conform to applicable law and to give the maximum effect to the intent of the parties hereto; and (c) to the fullest extent possible, the provisions of this Agreement (including each portion of any Section of this Agreement containing any such provision held to be invalid, illegal or unenforceable, that is not itself invalid, illegal or unenforceable) shall be construed so as to give effect to the intent manifested thereby.

Section 11. Contribution.

(a) In order to provide for just and equitable contribution in circumstances in which the indemnification provided for herein is held by a court of competent jurisdiction to be unavailable to Indemnitee in whole or in part, it is agreed that, in such event, the Corporation shall, to the fullest extent permitted by law and in lieu of indemnifying Indemnitee with respect thereto, contribute to the payment of Indemnitee's Expenses and Liabilities incurred with respect to any Proceeding, in an amount that is just and equitable in the circumstances, in order to reflect (a) the relative benefits received by the Corporation and Indemnitee, respectively, as a result of the event(s) and/or transaction(s) giving rise to such Proceeding; and/or (b) the relative fault of the Corporation (and its directors, officers, employees and agents other than Indemnitee) and Indemnitee, respectively, in connection with such event(s) and/or transaction(s), and taking into account, among other things, contributions by other directors and officers of the Corporation or others pursuant to indemnification agreements or otherwise; provided, that, without limiting the generality of the foregoing, such contribution shall not be required where such holding by the court is due to (i) the failure of Indemnitee to act in good faith and in a manner Indemnitee reasonably believed to be in or not opposed to the best interests of the Corporation, or, with respect to any criminal action, suit or proceeding, Indemnitee had reasonable cause to believe Indemnitee's conduct was unlawful, or (ii) any limitation on indemnification set forth in Section 6(d), 8 or 9 hereof.

Section 12. Form and Delivery of Communications. Any notice, request or other communication required or permitted to be given to the parties under this Agreement shall be in writing and either delivered in person, sent by overnight mail, courier service, or certified or registered mail, return receipt requested, postage prepaid, or transmitted by electronic mail or similar electronic communication, to the parties at the following addresses (or at such other addresses for a party as shall be specified by like notice):

If to the Corporation:

Dentsply Sirona Inc. 13320 Ballantyne Corporate Place Charlotte, NC 28277

If to Indemnitee, at the address set forth on the signature page hereto.

Section 13. <u>Subsequent Legislation</u>. If the General Corporation Law of Delaware is amended after adoption of this Agreement to expand further the indemnification permitted to directors or officers, then the Corporation shall indemnify Indemnitee to the fullest extent permitted by the General Corporation Law of Delaware, as so amended.

Section 14. Nonexclusivity. The provisions for indemnification and advancement of Expenses set forth in this Agreement shall not be deemed exclusive of any other rights which Indemnitee may have under any provision of law, the Corporation's Certificate of Incorporation or By-laws, in any court in which a proceeding is brought, the vote of the Corporation's stockholders or disinterested directors, other agreements or otherwise, and Indemnitee's rights hereunder shall continue after Indemnitee has ceased acting as an agent of the Corporation and shall inure to the benefit of the heirs, executors and administrators of Indemnitee. No amendment or alteration of the Corporation's Certificate of Incorporation or By-laws or any other agreement shall adversely affect the rights provided to Indemnitee under this Agreement.

Section 15. Enforcement. The Corporation shall be precluded from asserting in any judicial proceeding that the procedures and presumptions of this Agreement are not valid, binding and enforceable. The Corporation agrees that its execution of this Agreement shall constitute a stipulation by which it shall be irrevocably bound in any court of competent jurisdiction in which a proceeding by Indemnitee for enforcement of his rights hereunder shall have been commenced, continued or appealed, that its obligations set forth in this Agreement are unique and special, and that failure of the Corporation to comply with the provisions of this Agreement will cause irreparable and irremediable injury to Indemnitee, for which a remedy at law will be inadequate. As a result, in addition to any other right or remedy Indemnitee may have at law or in equity with respect to breach of this Agreement, Indemnitee shall be entitled to injunctive or mandatory relief directing specific performance by the Corporation of its obligations under this Agreement. The Corporation and Indemnitee further agree that Indemnitee shall be entitled to such specific performance and injunctive relief, including temporary restraining orders, preliminary injunctions and permanent injunctions, without the necessity of posting bonds or other undertaking in connection therewith.

Section 16. <u>Interpretation of Agreement</u>. It is understood that the parties hereto intend this Agreement to be interpreted and enforced so as to provide indemnification to Indemnitee to the fullest extent now or hereafter permitted by law.

Section 17. Entire Agreement. This Agreement and the documents expressly referred to herein constitute the entire agreement between the parties hereto with respect to the matters covered hereby, and any other prior or contemporaneous oral or written understandings or agreements with respect to the matters covered hereby are expressly superseded by this Agreement.

Section 18. <u>Term.</u> The rights provided by, or granted pursuant to, this Agreement shall continue as to Indemnitee after Indemnitee has terminated Indemnitee's Corporate Status and shall continue until the latest of (i) the expiration of any relevant statutes of limitation or repose applicable to any matters for which Indemnitee may seek indemnification hereunder, and (ii) the final disposition, not subject to further appeal, of any Proceeding, and (iii) the final disposition, not subject to further appeal, of any action by Indemnitee to enforce Indemnitee's rights hereunder pursuant to Section 5(b) of this Agreement or otherwise.

Section 19. <u>Modification and Waiver</u>. No supplement, modification or amendment of this Agreement shall be binding unless executed in writing by both of the parties hereto. No waiver of any of the provisions of this Agreement shall be deemed or shall constitute a waiver of any other provision hereof (whether or not similar) nor shall such waiver constitute a continuing waiver.

Section 20. Successor and Assigns. All of the terms and provisions of this Agreement shall be binding upon, shall inure to the benefit of and shall be enforceable by the parties hereto and their respective successors, assigns, heirs, executors, administrators and legal representatives. The Corporation shall require and cause any direct or indirect successor (whether by purchase, merger, consolidation or otherwise) to all or substantially all of the business or assets of the Corporation, by written agreement in form and substance reasonably satisfactory to Indemnitee, expressly to assume and agree to perform this Agreement in the same manner and to the same extent that the Corporation would be required to perform if no such succession had taken place.

Section 21. <u>Service of Process and Venue</u>. For purposes of any claims or proceedings to enforce this agreement, the Corporation consents to the jurisdiction and venue of any federal or state court of competent jurisdiction in the state of Delaware, and waives and agrees not to raise any defense that any such court is an inconvenient forum or any similar claim.

Section 22. Governing Law. This Agreement shall be governed exclusively by and construed according to the laws of the State of Delaware, as applied to contracts between Delaware residents entered into and to be performed entirely within Delaware. If a court of competent jurisdiction shall make a final determination that the provisions of the law of any state other than Delaware govern indemnification by the Corporation of its officers and directors, then the indemnification provided under this Agreement shall in all instances be enforceable to the fullest extent permitted under such law, notwithstanding any provision of this Agreement to the contrary.

Section 23. <u>Employment Rights</u>. Nothing in this Agreement is intended to create in Indemnitee any right to employment or continued employment by the Corporation or any of its subsidiaries or affiliated entities.

Section 24. Counterparts; Signature. This Agreement may be executed in two or more counterparts, each of which shall be deemed to be an original and all of which together shall be deemed to be one and the same instrument, notwithstanding that both parties are not signatories to the original or same counterpart. Counterparts may be delivered via facsimile, electronic mail (including any electronic signature complying with the New York Electronic Signatures and Records Act (N.Y. State Tech. §§ 301-309), as amended from time to time, or covered by the U.S. federal ESIGN Act of 2000, Uniform Electronic Transactions Act, the Electronic Signatures and Records Act or other applicable law, e.g., www.docusign.com) or other transmission method and any counterpart so delivered shall be deemed to have been duly and validly delivered and be valid and effective for all purposes.

Section 25. <u>Headings</u>. The section and subsection headings contained in this Agreement are for reference purposes only and shall not affect in any way the meaning or interpretation of this Agreement.

[Remainder of Page Intentionally Left Blank; Signature Page Follows]

IN WITNESS WHEREOF, this Agreement has been duly executed and delivered to be effective as of the date first above written.

DENTSPLY SIRONA INC	•
By:	
Name:	
Title:	
Address:	
E-mail:	
Attention:	
INDEMNITEE	
[NAME]	
Address:	
Facsimile:	
E-mail:	
With a copy to:	
Address:	
Facsimile:	
Attention:	

[Signature Page to Indemnification Agreement]





#### **DENTSPLY SIRONA Inc.**

## NON-EMPLOYEE DIRECTOR COMPENSATION POLICY

## **Purpose**

DENTSPLY SIRONA Inc. (the "Company") believes that the granting of compensation to its members of the Board of Directors (the "Board," and members of the Board, "Directors") represents a powerful tool to attract, retain and reward Directors of the Company. This Director Compensation Policy (the "Policy") is intended to formalize the Company's policy regarding grants of equity and cash compensation to its non-employee Directors. This Policy does not apply to Directors who serve as employees of the Company; such Directors do not receive any additional compensation for their service on the Board.

#### Administration

- 1. The Human Resources Committee of the Board shall evaluate Director compensation in accordance with its charter at least annually at or about the time of the Annual Meeting of Stockholders, and may request the input of the Company's management and an independent compensation consultant of its choosing on the status of compensation of Directors. The Human Resources Committee shall review the Policy and shall make recommendations to the Board for potential amendments. In recommending amendments, the Human Resources Committee shall generally target the Director compensation to be set at the median director compensation of the Company's peer group (as established by the Human Resources Committee), but taking into account such other factors as it deems appropriate. Any amendments to the Cash Annual Retainer section of this Policy shall become effective at the beginning of the next calendar quarter.
- 2. The Board shall approve the Policy and shall have the authority to construe and interpret the Policy, prescribe, amend and rescind rules relating to the Policy's administration and take any other actions necessary or desirable for the administration of the Policy. The Board may correct any defect or supply any omission or reconcile any inconsistency or ambiguity in the Policy. The decisions of the Board are final and binding on all persons.

#### Cash Annual Retainer

All Directors

3. The Company shall pay to Directors annual retainers in cash as follows:

5,000 (in addition to cash annual retainer payable all Directors)
0,000 (in addition to cash annual retainer payable all Directors)
5,000 (in addition to cash annual retainer payable all Directors)
0,000 (in addition to cash annual retainer payable all Directors)
5,000 (in addition to cash annual retainer payable all Directors)
1

\$400 000



Science and Technology Committee Chair

\$15,000 (in addition to cash annual retainer payable

to all Directors)

**Executive Committee Chair** 

No additional compensation

Other Directors serving as members of a committee will receive no additional compensation for being a committee member.

4. One quarter of the respective cash annual retainers are payable in advance of each calendar quarter.

#### **Long-Term Incentive Awards**

- 5. On the second trading day after each annual meeting of stockholders of the Company, after any stockholder votes are taken on such date, each Director who is to continue to serve as a director is automatically granted, without further action of the Board, an award consisting of a grant of restricted stock units with a grant date value, using the methodology set out in the Plan (as defined below), of \$200,000 (a "Director Annual Award").
- 6. On the second trading day after each annual meeting of stockholders of the Company, after any stockholder votes are taken on such date, the Director who will serve as Non-Executive Chairman of the Board is automatically granted, without further action of the Board, an award consisting of a grant of restricted stock units with a grant date value, using the methodology set out in the Plan, of \$100,000, in addition to the Director Annual Award noted above (the "Chairman Annual Award"; the Chairman Annual Award collectively with the Director Annual Award, the "Annual Awards"). In the event a Chairman is appointed between meetings of stockholders, a prorated grant is automatically made in accordance with provisions of Section 11. In the past, the Company has granted Annual Awards to directors in the form of stock options, and this Policy supplements certain terms and conditions applicable to such options pursuant to their award agreements.
- 7. The value of one restricted stock unit granted pursuant to this Policy equals the fair market value of the Company's common stock, which is the closing stock price as of the date of grant.
- 8. All Annual Awards vest on the earliest of (1) the date of the next Annual Meeting of Stockholders; (2) the date that is one year from the date of the grant, and (3) the date that a Director attains the age of mandatory retirement pursuant to the Company's Corporate Governance Guidelines/Policies. Notwithstanding the foregoing, in the case of an Annual Award that was granted to a Director who voluntarily resigns on or after such Director's Early Retirement Date (defined below), such Annual Award would continue to vest according to the above schedule and would not be forfeited by the Director due to such retirement. If a Director's service with the Company terminates for any reason and the Director is not eligible for Early Retirement, the Director shall continue to vest in his or her Annual Award on a pro-rated basis calculated as a fraction, the numerator of which equals the number of days that the Director served from the grant date to the vesting date as set forth in this Section 8 and the denominator of which equals the total number of days in the Director's term. Annual Awards that have been previously granted by the Company to a Director in the form of stock options are exercisable following the vesting for ten years from the grant date. In addition to the foregoing, any outstanding stock option that was granted to a Director who voluntarily resigns on or after such Director's Early Retirement Date shall be exercisable, to the extent it has not expired or terminated, until the earlier of (1) five years after the termination of the Director's service and (2) the expiration date of the stock option. For purposes of the foregoing, Early Retirement Date means the earlier of the date on which the Director attains age 70 or the date on which the Director has 5 years of continuous service on the Board.



- 9. Reasonably promptly following vesting, the restricted stock units are payable to Directors in shares of common stock unless the Director elects to defer settlement of the restricted stock units to a future date in accordance with the Company's deferral election process as set forth in the Company's Restricted Stock Unit Deferral Plan.
- 10. Directors are eligible to receive dividend equivalents on the restricted stock units in the event the Company pays a regular cash dividend on its common stock, which dividend equivalent vests and are settled at the same time and under the same terms and conditions as the applicable underlying restricted stock units.
- 11. Any Director who becomes a director between annual meetings of stockholders automatically receives, without further action of the Board, a prorated award described above for the remaining term in office, effective on the date of the next meeting of the Board following the appointment of the Director (or upon becoming a Chairman, as applicable).

#### **General Provisions**

- 12. The amounts to be paid to Directors under the Policy are unfunded obligations of the Company. The Company is not required to segregate any monies or other assets from its general funds with respect to these obligations. Directors do not have any preference or security interest in any assets of the Company other than as a general unsecured creditor. Directors will be solely responsible for any tax obligations they incur as a result of the equity and cash payments received under this Policy.
- 13. The Board, in its sole discretion, may change and otherwise revise the terms of the cash compensation granted under this Policy, including, without limitation, the amount of cash compensation to be paid, on or after the date the Board or the Committee determines to make any such change or revision. Any amendments to the Cash Annual Retainer section of this Policy shall become effective at the beginning of the next calendar quarter.
- 14. Each Annual Award granted pursuant to this Policy is evidenced by an agreement in such form as the Board has authorized, and will be granted pursuant to the 2016 Omnibus Incentive Plan, as amended and restated from time to time, or any successor equity incentive plan that has been approved by the stockholders of the Company (the "Plan"), subject to all of the terms and conditions thereof and only to the extent that Shares remain available for issuance under the Plan.
- 15. Neither the Policy nor any compensation paid hereunder will confer on any Director the right to continue to serve as a member of the Board or in any other capacity. Any and all rights of a Director respecting payments under this Policy may not be assigned, transferred, pledged or encumbered in any manner, other than by will or the laws of descent and distribution, and any attempt to do so is void. This Policy will remain in effect until it is revised or terminated by further action of the Board.



#### I. INTRODUCTION

DENTSPLY SIRONA Inc. (together with its subsidiaries and affiliates, "DENTSPLY SIRONA" or the "Company") has adopted this Policy to promote compliance by the Company, its directors and personnel with the federal and state securities laws, which, among other things, prohibit purchases or sales of securities of the Company (or, in certain instances, other entities) while in possession of "material" and "nonpublic" (each defined below) information concerning the Company (or any other entity to which the information relates) and also prohibit trading, tipping and making recommendations to others to trade while in possession of such material nonpublic information.

#### II. STATEMENT OF THE POLICY

It is the policy of the Company that persons covered by this Policy who are in possession of material nonpublic information shall not:

- Engage in transactions in or relating to Company securities, except as otherwise specified in this Policy;
- Recommend the purchase or sale of any Company securities to any other person;
- Disclose material nonpublic information to persons within the Company whose jobs do
  not require them to have that information, or outside of the Company to other persons,
  including, without limitation, family, friends, business associates, investors and expert
  consulting firms, unless any such disclosure is made in accordance with the Company's
  policies regarding the protection or authorized external disclosure of information
  regarding the Company; or
- Enable or assist anyone in connection with the above activities.

In addition, it is the policy of the Company that persons covered by this Policy who, in the course of working or performing services for the Company, learn of material nonpublic information about the Company's customers, vendors or suppliers, as well as about entities with which the Company is engaged, or is proposing to engage, in a material corporate transaction such as a merger, acquisition, sale, joint venture or similar strategic transaction (collectively, "Business Partners") shall not trade in that company's securities until the information becomes public or is no longer material.

Additional requirements apply to "**Designated Insiders**," as set forth below, including, among other things, restricting trading to Trading Windows and pre-clearance of trades.

There are no exceptions to this Policy for personal circumstances. Securities laws do not recognize mitigating circumstances (such as the need to raise money for an emergency); even the appearance of an improper transaction should be avoided to protect the Company's reputation for the highest standards of conduct and avoid potential civil and criminal liability.

## Definition of material information

It is not possible to define all categories of material information. However, information should be regarded as material if there is a reasonable likelihood that it would be considered important to an investor in making an investment decision regarding the purchase or sale of stock or other securities.

While it may be difficult under this standard to determine whether particular information is material, there are various categories of information that are particularly sensitive and, as a general rule, should always be considered material. Examples of such information may include:

- · Actual or projected financial results prior to public release
- Significant write-downs in assets or increases in reserves
- · New product, process or service announcements of a significant nature
- News of a pending or proposed acquisition, merger, significant sale of assets or disposition of a subsidiary
- · Major financing developments
- · New equity or debt offerings
- Debt service or financial liquidity problems or impending bankruptcy
- Gain or loss of, or change in status of, a significant customer or contract
- Significant disputes with major suppliers, vendors or customers
- · Stock splits or other material changes in capital structure or dividend policy
- Calls, redemptions or repurchases of securities
- Significant changes in accounting methods or principles
- · Significant exposure due to actual or threatened litigation
- · A major cybersecurity incident
- · Significant governmental regulatory activities
- · Changes in senior management
- The extent to which external events have had or will have a material impact on the Company's operating results

Note that this list is merely illustrative and not exhaustive.

Material information is not limited to historical facts but also includes projections and forecasts. In the case of future events or contingencies, materiality is determined by balancing the probability that the event will occur against the magnitude of its effect on the Company or its stock price. Thus, information about an event that would have a large impact may be material even if its probability is relatively small.

Either positive or negative information may be material, and in evaluating whether any information is material, you should remember that someone else (including the Securities and Exchange Commission ("SEC") or a U.S. Attorney) will be viewing a securities transaction made by you with the benefit of "20/20 hindsight"—if in doubt, assume that the information is material or consult with the Legal Department.

## Definition of nonpublic information

Nonpublic information is information that has not been previously disclosed to the general public. You should presume that information is nonpublic and should be treated as confidential unless you can point to its official release by the Company in a press release, an SEC filing or a press conference or investor presentation that is properly noticed in advance. Information is not necessarily public merely because it has been discussed in the press, which will sometimes report rumors, or because it has been covered in a speech to an audience, a TV or radio appearance or an article in an obscure magazine. Full disclosure also means that the securities markets have had the opportunity to digest the news. Generally, one full trading day following the Company's release (or in the case of information relating to another entity, such other entity's release) of material information is regarded as sufficient for dissemination and interpretation of the information. For example, if the Company issues a press release containing material information at 6:00 p.m. on a Tuesday, and the Nasdaq

Stock Market is open for trading on Wednesday, persons subject to this Policy shall not be permitted to trade in Company securities until Thursday.

Partial disclosure does not constitute public dissemination. So long as any material component of the "inside" information has yet to be publicly disclosed, the information is deemed nonpublic.

#### III. APPLICABILITY OF THE POLICY

This Policy applies to all directors, officers and other employees of the Company and its subsidiaries and continues to apply for such period after their employment or directorship with the Company for so long as such persons possess material non-public information about the Company. This Policy also applies to their Family Members (as defined below), and any entities or accounts that any of them control (the term "control" being defined as the ability to direct the investment activities of such entities or accounts) (any such person or entity being a "Covered Person"). You are responsible for the transactions of these other persons specified above and therefore should make them aware of the need to confer with you before they trade in Company securities, and you should treat all such transactions for the purposes of this Policy and applicable securities laws as if the transactions were for your own account. The Company may also determine that contractors, consultants or advisors who have access to material nonpublic information about the Company or its Business Partners will be subject to this Policy.

This Policy applies to all transactions in Company Securities. This Policy also applies to transactions in the securities of Business Partners. All employees and directors should treat material nonpublic information in their possession about Business Partners with the same care required with respect to information related directly to the Company.

## In this Policy:

- "Company Securities" means common stock, restricted stock, restricted stock units ("RSUs"), stock appreciation rights, options and warrants to purchase common stock, and any other debt or equity securities the Company may issue from time to time, such as bonds, preferred stock and convertible debentures, as well as to derivative securities relating to the Company's securities, whether or not issued by the Company, such as exchange-traded options.
- "Designated Insiders" means all DENTSPLY SIRONA Board members, officers, and any employees who regularly have access to material nonpublic information as determined from time to time by the General Counsel or Chief Financial Officer; provided that once a Designated Insider is so designated, the General Counsel or Chief Financial Officer may only determine that such person is not a Designated Insider during an open window period.
- "Family Member" means any member of a person's family who resides with that person (including a spouse, a child, a child away at college, stepchildren, grandchildren, parents, stepparents, grandparents, siblings and in-laws), anyone else who shares that person's household, and any family member who lives elsewhere but whose transactions in Company Securities are directed by that person or subject to that person's influence and control.

# IV. SPECIFIC RESTRICTIONS AND REQUIREMENTS APPLICABLE TO ALL COVERED PERSONS

The following provisions apply to all Covered Persons. The Company may also determine that other persons should be subject to these provisions, such as contractors or consultants who have access to material nonpublic information.

#### A. Trading While in Possession or Aware of Material Nonpublic Information

No Covered Person shall engage in any transaction involving a purchase or sale of Company Securities, including any offer to purchase or offer to sell, during any period that he or she possesses or is aware of material nonpublic information concerning the Company (or a purchase or sale of the securities of a Business Partner when he or she possesses or is aware of material nonpublic information concerning that Business Partner). This includes donations and gifts of securities, as well as certain elections pursuant to the Company's benefit plans, including without limitation 401(k), Supplemental Executive Retirement Plan, the Deferred Supplemental Savings Plan, the Deferred Compensation Plan for directors, or the Employee Stock Purchase Plan. Please refer to sections VI.C and VI.D below.

This prohibition applies regardless of whether the Covered Person planned to make the transaction before he or she learned of the material nonpublic information, and applies even though the failure to execute the desired transaction may result in an economic loss or the inability to realize an anticipated profit. The prohibition will remain in effect until the beginning of the second trading day following the date of public disclosure of the material nonpublic information by the Company (or the Business Partner as the case may be).

## B. Tipping

No Covered Person shall disclose or pass on ("tip") material nonpublic information to any other person (including a Family Member or friend) or entity, nor shall Covered Persons make recommendations or express opinions as to trading in Company Securities, or securities of Business Partners, while in possession or aware of material nonpublic information. This includes disclosure through "anonymous" communications online and elsewhere and via any social media sites. This prohibition applies regardless of whether the Covered Person receives any monetary benefit from the tippee. Tipping can result in liability for the insider who communicated such information, even if such insider does not actually trade himself or herself, and for the person who received the information.

This prohibition applies to inquiries about the Company which may be made by the financial press, investment analysts or others in the financial community. It is important that all such communications on behalf of the Company be made only through authorized individuals. If you receive any inquires of this nature, you should decline to comment and refer the inquiry to the Investor Relations Department.

## C. Confidentiality of Nonpublic Information

Nonpublic information relating to the Company is the property of the Company, and the unauthorized disclosure of material information is forbidden. Employees must keep secure all correspondence and other documents relating to material nonpublic information. If an inquiry from outside the Company is received, such as from a stock analyst or the media, for information that may be material and nonpublic, the inquiry should be referred immediately to the Vice President, Investor Relations.

#### D. Prevention of Insider Trading by Others

Directors and employees who become aware of a potential insider trading violation or violation of this policy should immediately advise the Company's General Counsel.

## E. Trading on a Short-Term Basis

No director or executive officer of the Company should trade in Company Securities on a short-swing basis (i.e., purchases and sales within six months), unless the transaction would be exempt from "short-swing" liability under Section 16 of the Securities Exchange Act of 1934.

#### V. PROVISIONS APPLICABLE TO DESIGNATED INSIDERS

#### A. Window Periods

Designated Insiders and their Family Members may only engage in the purchase, sale or transfer of Company Securities during the open window period, which is the period beginning on the second trading day after the public release of quarterly or annual results, and ending on the 15<sup>th</sup> calendar day of the last month of the quarter. Even during such window period, any person possessing or aware of material nonpublic information concerning the Company should not engage in any transaction in Company Securities until beginning of the second trading day following the date of announcement. The Trading Window dates may also be adjusted from time to time by the General Counsel, after consultation with the Chief Financial Officer.

The Company may from time to time impose special blackout periods because of developments known to the Company and not yet disclosed to the public. Any person made aware of the existence of a special blackout period should not disclose the existence of the special blackout period to any other person. The failure of the Company to notify a person that he or she is subject to a special blackout period does not relieve that person of the obligation not to trade while in the possession or aware of material nonpublic information.

## B. Pre-Clearance of Trades

Before trading in Company Securities, Designated Insiders and their Family Members must submit a pre-clearance request, on the form attached as Exhibit 1 to this Policy. Designated Insiders must also obtain pre-clearance prior to entering into or modifying any trading plan under Rule 10b5-1 (see below for more information about 10b5-1 trading plans). The Company is not obligated to approve a preclearance request and may deny clearance to trade based on certain circumstances. Any advice will relate solely to the restraints imposed by law and will not constitute advice regarding the investment aspects of any transaction. Clearance of a trading transaction is valid only for a two (2) business day period. All Designated Insiders must report any transaction in Company Securities to Richard Rosenzweig (Richard.rosenzweig@dentsplysirona.com; 704-805-1273) and Dane Baumgardner (dane.baumgardner@dentsplysirona.com; 717-849-7792) within 24 hours.

If the transaction order is not placed within that two business day period, clearance of the transaction must be re-requested. If clearance is denied, the fact of such denial must be kept confidential by the person requesting such clearance.

Even if you receive pre-clearance, you, your Family Member or any entity you control may not trade in Company Securities if you are in possession or aware of material, non-public information about the Company.

## C. Hedging, Short Sales and Other Speculative Activity

Designated Insiders, and any of their respective designees, may not purchase financial instruments (including prepaid variable forward contracts, equity swaps, collars, and exchange funds), or otherwise engage in transactions, that speculate on, hedge or offset, or are designed to speculate on, hedge or offset, any increase or decrease in the market value of the Company Securities, including

but not limited to, trading in options, warrants, puts and calls of all types and selling Company Securities "short." Investing in Company Securities provides an opportunity to share in the future growth of the Company. Investment in the Company and sharing in the growth of the Company, however, does not mean short-range speculation based on fluctuations in the market. Such activities may put the personal gain of the Designated Insider in conflict with the best interests of the Company and its stockholders. The simultaneous sale through a broker of some or all of the shares acquired through the exercise of an option granted under a Company compensation plan is not considered a short sale, but such activity (i.e., a cashless exercise of options) is considered a trade and is subject to the other restrictions discussed in this Policy. In addition, Designated Insiders may not hold Company Securities in margin accounts or pledge Company Securities.

## VI. EXCEPTIONS TO CERTAIN PROVISIONS OF THIS POLICY

#### A. Transactions Pursuant to a Pre-Arranged Trading Plan Under SEC Rule 10b5-1

The SEC has adopted a rule that creates a safe harbor for the trading of Company Securities regardless of a person's awareness of inside information, where it is clear that the inside information was not a factor in the decision to trade. Rule 10b5-1 under the Securities Exchange Act of 1934 allows such trades in conformity with a binding contract, instruction or written plan that was put into place at a time when the person was not aware of material nonpublic information. The plan must (1) lock in the amount, price and dates of future trades; (2) provide a formula or algorithm for determining future trades; or (3) delegate discretion for determining amount, price and dates to a third party precisely as provided under the rule.

The ability to modify plans once established is limited, and modification or termination of arrangements is risky. The modification or termination of a plan may call into question the good faith of the person in entering into the plan (and therefore may jeopardize the availability of the affirmative defense against insider trading allegations for executed trades under the plan).

Although Rule 10b5-1 may help insiders avoid liability for insider trading, it does not eliminate other relevant securities law requirements and prohibitions. Therefore, buying and selling in reliance on Rule 10b5-1 must also be designed to comply with the reporting and short-swing profit rules under Section 16, Rule 144 and other applicable requirements.

The liability avoidance provisions of Rule 10b5-1 are affirmative defenses. If the government can prove that an individual was aware of material nonpublic information at the time of a purchase or sale, the burden of proving that trading was pursuant to an adequate Rule 10b5-1 trading plan will be on the individual.

Most brokers, investment bankers and financial advisers have developed standard documentation for Rule 10b5-1 trading plans. If you choose to adopt this type of plan, you should work with a brokerage firm and counsel that is experienced in these matters.

All Designated Insiders must obtain preclearance prior to entering into, amending, replacing or terminating a 10b5-1 trading plan. Plans must be entered during an open window, as referred to above, and when the Designated Insider is not in possession or aware of material nonpublic information. All 10b5-1 trading plans must be approved by Chief Financial Officer and the General Counsel at least 90 days in advance of any trades thereunder.

## B. Stock Option Exercises

This prohibitions under this Policy do not apply to exercises of stock options or other awards *without* the sale of the underlying stock; provided, however, that such exercises by Designated Insiders must be "pre-cleared" pursuant to this Policy prior to the exercise. The prohibitions under this Policy do 9080-POL-0001

Revised July 26, 2022

apply to sales of stock as part of a broker-assisted "cashless" exercise of an option or any market sale for the purpose of generating the cash needed to pay the exercise price or tax liability associated with the exercise of an option.

## C. Benefit Plans

This Policy does not apply to purchases of Company Securities in the Company's benefit plans (such as 401(k) Plan, Supplemental Executive Retirement Plan, the Deferred Supplemental Savings Plan, the Deferred Compensation Plan for directors, or Employee Stock Purchase Plan) resulting from periodic contributions under an election made at the time of enrollment. The Policy does apply however to elections made under such plans to (a) increase or decrease the percentage of periodic contributions that will be allocated to Company Securities, (b) make an intra-plan transfer of an existing account balance into or out of Company Securities, (c) borrow money against a plan account if the loan will result in a liquidation of Company Securities, and (d) pre-pay a loan made against a plan account if the pre-payment will result in allocation of the loan proceeds into Company Securities. All such elections must be made during a Trading Window and when the Covered Person is not otherwise in possession of material nonpublic information about the Company.

## D. Gifts to Family Members and Controlled Entities

This Policy does not prohibit, subject to the prior approval of General Counsel or his or her designee, gifts of Company Securities, or transfers of Company Securities, to Family Members or to trusts or similar vehicles controlled by an individual covered by this Policy.

# VII. POTENTIAL CRIMINAL AND CIVIL LIABILITY AND/OR DISCIPLINARY ACTION

#### A. Liability for Insider Trading

In addition to disgorgement of any profits realized (or payment for any losses avoided), persons who trade while in possession or aware of material nonpublic information may be subject to (i) civil penalties of up to three times the profit gained or loss avoided, and (ii) criminal fines and penalties of up to \$5 million and up to 20 years in prison.

## B. Liability for Tipping

Insiders may also be liable for improper transactions by any person (commonly referred to as "tippee") to whom they have disclosed material nonpublic information regarding the Company or to whom they have made recommendations or expressed opinions on the basis of such information as to trading in Company Securities. The SEC has imposed large penalties even when the tipper did not profit financially from the trading by the tippee. The SEC and FINRA use sophisticated electronic surveillance techniques to uncover insider trading.

## C. Violations of this Policy

Employees who violate this Policy may also be subject to disciplinary action by the Company. Disciplinary action may be up to and including termination of employment. Such disciplinary action may also include, for example, ineligibility for future participation in the Company's equity incentive plans, compensation reduction or other monetary penalties.

#### VIII. PREVENTION OF INSIDER TRADING BY OTHERS

The SEC also has authority under the federal securities laws to bring a civil action against any "controlling person" who knows of, or recklessly disregards, a likely insider trading violation by a person under his or her control and fails to take appropriate steps to prevent the violation from occurring. A successful action against the Company or supervisory party by the SEC under this provision can result in a civil fine equal to the greater of \$1 million or three times the profit gained or loss avoided, and a criminal penalty of up to \$25 million.

The Company, its directors and officers, and some supervisory personnel, could be deemed "controlling persons" subject to potential liability. Accordingly, it is incumbent on these persons to maintain an awareness of possible insider trading violations by persons under their control and to take measures where appropriate to prevent such violations. In the event anyone becomes aware of the possibility of such a violation, he or she should contact the Company's General Counsel immediately.

## IX. INQUIRIES AND ASSISTANCE

Any person who has any questions about this Policy or a specific transaction may obtain guidance from the Company's Senior Vice President, Corporate Development, General Counsel and Secretary Rich Rosenzweig (rich.rosenzweig@dentsplysirona.com; 704-805-1273) or the Company's Vice President, Legal, Dane A. Baumgardner (dane.baumgardner@dentsplysirona.com; 717-849-7792). Remember, however, that the ultimate responsibility for adhering to the Policy and avoiding improper transactions rests with you. In this regard, it is imperative that you use your best judgment and seek assistance from the persons names above when needed.



## Insider Trading Preclearance Request Form

Name:	ne: Today's Date:				
		(the "Company") Insider Tradir ansaction relating to Company			
<ul> <li>□ Purchase or Sell stock options.</li> <li>□ 401(k) Savings and in/out of account); or allocation of proceeds</li> </ul>	d ESOP: Increase/decrease take loan resulting in liquida s into Company Securities.	p5-1 Trading Plan <sup>1</sup> . uding selling stock acquired u allocation; or diversify (transfetion; or make loan pre-payment	er existing balance nt resulting in		
		d employees reporting direc			
Please provide the details of t exercise, gifts, etc.):	the proposed acquisition or o	disposition (include all purchas	ses, sales, option		
Owner (direct, or name of indirect owner)	Proposed Transaction Date	Number of Shares to be Acquired	Number of Shares to be		
			Disposed Of		
Executive Officer and the Invector of the Inve	estor Relations Department at ting obligations.  fy (1) that I am not in possessossession of material nonputated that before engaging in the condition of the proposed	the proposed trade may be shas well as publicly disclosed a sister of material nonpublic information about the Corn any transaction in Company ne date of announcement of subtransaction, I will be in compationable.	ormation about the inpany during the Securities, I must uch information to		
		of this preclearance request a arance must be re-requested.	re not placed within		
If delivering this Request form below.	n via facsimile or hand deli	very, please be sure to sign o	on the line provide		
Signature:					
		fficer and the General Counsel at ly Sirona Inc. Insider Trading Poli			

Drint name:				
Print name:				

#### **Executive Stock Ownership Guidelines**

Because the Human Resources Committee of the Board of Directors of the Company believes in further linking the interests of management and the stockholders, the Company maintains stock ownership guidelines for its executives. The guidelines specify the number of shares that the Company's executive management are required to accumulate and hold until the stock ownership guidelines are met. Once in the position, the executive has five (5) years to meet the requirement. During such time, and until the guidelines are met, the executive will be required to hold 100% of the shares vested from RSUs and PRSUs (net of tax). "Stock ownership" is defined to include stock owned by the officer directly, stock owned indirectly through the Company's retirement plans, including the 401(k) Savings and Employee Stock Ownership Plan ("ESOP"), SERP and salary and/or bonus deferral into the SSP, and equity awards pursuant to the equity incentive program. Unearned performance awards and unexercised options (or any portion thereof) do not count towards "stock ownership".

Under the current guidelines established by the Human Resources Committee, executives are required to own Company common stock equal in value to a multiple of their base salary, as set forth below:

Executive Chairman (if applicable) and Chief Executive Officer	5X
Executive Vice Presidents	3X
Senior Vice Presidents	2X
Group Vice Presidents and Vice Presidents	1X



#### DENTSPLY SIRONA INC.

#### DODD-FRANK ACT RESTATEMENT CLAWBACK POLICY

Date: November 21, 2023

#### Purpose

The Board of Directors (the "Board") of DENTSPLY SIRONA Inc. (the "Company") has adopted this Dodd-Frank Act Restatement Clawback Policy, as it may be amended from time to time (the "Policy") in order to comply with the Clawback Rules. The purpose of this Policy is to describe the circumstances in which Executive Officers will be required to repay or return Erroneously Awarded Compensation to the Company in accordance with the Clawback Rules.

#### **Definitions**

- 1. For purposes of this Policy, the following capitalized terms shall have the meanings set forth below:
  - "Accounting Restatement" means an accounting restatement: (i) due to the material noncompliance of the Company with any financial reporting requirement under the securities laws, including any required accounting restatement to correct an error in previously issued financial statements that is material to the previously issued financial statements; or (ii) that would result in a material misstatement if the error were corrected in the current period or left uncorrected in the current period.
  - "Administrator" means the Committee or any other committee designated by the Board to administer the Policy, unless the Board determines to administer this Policy or a provision of this Policy itself.
  - "Audit and Finance Committee" means the Audit and Finance Committee of the Board.
  - "Clawback Eligible Incentive Compensation" means, with respect to each individual who served as an Executive Officer at any time during the applicable performance period for any Incentive Compensation (whether or not such individual is serving as an Executive Officer at the time the Erroneously Awarded Compensation is required to be repaid to the Company), all Incentive Compensation Received by such individual: (i) on or after the Effective Date; (ii) after beginning service as an Executive Officer; (iii) while the Company has a class of securities listed on the Listing Exchange; and (iv) during the applicable Clawback Period.
  - "Clawback Period" means, with respect to any Accounting Restatement, the three completed fiscal years of the Company immediately preceding the Restatement Date and any transition period (that results from a change in the Company's fiscal year) of less than nine months within or immediately following those three completed fiscal years.
  - "Clawback Rules" means Section 10D of the Exchange Act and any applicable rules or standards adopted by the SEC thereunder (including Rule 10D-1 under the Exchange Act) or the Listing Exchange pursuant to Rule 10D-1 under the Exchange Act (including Nasdaq Stock Market Listing Rule 5608), in each case as may be in effect from time to time.
  - "Committee" means the Human Resources Committee of the Board.
  - "Effective Date" means October 2, 2023.
  - "Erroneously Awarded Compensation" means, with respect to each Executive Officer in connection with an Accounting Restatement, the amount of Clawback Eligible Incentive

Compensation that exceeds the amount of Clawback Eligible Incentive Compensation that otherwise would have been Received had it been determined based on the restated amounts, computed without regard to any taxes paid.

"Executive Officer" means any individual who is or was an executive officer as determined by the Administrator in accordance with the definition of "executive officer" as set forth in the Clawback Rules and any other senior executive, employee or other personnel of the Company or its direct and indirect subsidiaries, who may from time to time be deemed subject to the Policy by the Administrator. For the avoidance of doubt, the Administrator shall have full discretion to determine which individuals in the Company shall be considered an "Executive Officer" for purposes of this Policy.

"Exchange Act" means the Securities Exchange Act of 1934, as amended, and the rules and regulations promulgated thereunder.

"Financial Reporting Measures" means measures that are determined and presented in accordance with the accounting principles used in preparing the Company's financial statements, and any measures that are derived wholly or in part from such measures. Stock price and total shareholder return shall for purposes of this Policy be considered Financial Reporting Measures. A Financial Reporting Measure need not be presented within the Company's financial statements or included in a filing with the SEC.

"Incentive Compensation" means any compensation that is granted, earned or vested based wholly or in part upon the attainment of a Financial Reporting Measure.

"Impracticable" means, in accordance with the good faith determination of the Committee, or if the Committee does not consist of independent directors, a majority of the independent directors serving on the Board, that either: (i) the direct expenses paid to a third party to assist in enforcing the Policy against an Executive Officer would exceed the amount to be recovered, after the Company has made a reasonable attempt to recover the applicable Erroneously Awarded Compensation, documented such reasonable attempt(s) and provided such documentation to the Listing Exchange or (ii) recovery would likely cause an otherwise tax-qualified retirement plan, under which benefits are broadly available to employees of the Company, to fail to meet the requirements of 26 U.S.C. 401(a)(13) or 26 U.S.C. 411(a) and regulations thereunder.

"Listing Exchange" means the Nasdaq Stock Market or such other U.S. national securities exchange or national securities association on which the Company's securities are listed.

"Method of Recovery" shall include, but is not limited to: (i) requiring reimbursement of Erroneously Awarded Compensation; (ii) offsetting the Erroneously Awarded Compensation from any compensation otherwise owed by the Company to the Executive Officer; (iii) seeking recovery of any gain realized on the vesting, exercise, settlement, sale, transfer, or other disposition of any equity-based awards; (iv) cancelling outstanding vested or unvested equity awards; and/or (v) taking any other remedial and recovery action permitted by applicable law, as determined by the Administrator.

"Preexisting Policy" means the DENTSPLY SIRONA INC. Compensation Recoupment Policy.

"Received", with respect to any Incentive Compensation, means deemed receipt and Incentive Compensation shall be deemed received in the Company's fiscal period during which the Financial Reporting Measure specified in the Incentive Compensation award is attained, even if the payment or grant of the Incentive Compensation occurs after the end

of that period. For the avoidance of doubt, Incentive Compensation that is subject to both a Financial Reporting Measure vesting condition and a service-based vesting condition shall be considered received when the Financial Reporting Measure is achieved, even if the Incentive Compensation continues to be subject to the service-based vesting condition.

"Restatement Date" means the earlier to occur of: (i) the date the Board, a committee of the Board or the officer or officers of the Company authorized to take such action if Board action is not required, concludes, or reasonably should have concluded, that the Company is required to prepare an Accounting Restatement; or (ii) the date a court, regulator or other legally authorized body directs the Company to prepare an Accounting Restatement.

"SEC" means the U.S. Securities and Exchange Commission.

#### Repayment of Erroneously Awarded Compensation

- 2. In the event the Company is required to prepare an Accounting Restatement, the Administrator shall recover reasonably promptly the amount of Erroneously Awarded Compensation that is owed to the Company except to the extent that recovery would be Impracticable.
- In accordance with Section 2 and subject to the Clawback Rules, in the event the Company is required to prepare an Accounting Restatement, such Accounting Restatement shall have been reviewed and approved by the Audit and Finance Committee. The Audit and Finance Committee shall then provide such Accounting Restatement to the Administrator for the purposes of determining if there has been any Erroneously Awarded Compensation to an Executive Officer. The Administrator shall then reasonably promptly (in accordance with the applicable Clawback Rules) determine the amount of any Erroneously Awarded Compensation for each Executive Officer in connection with such Accounting Restatement and the Administrator shall provide such determination along with appropriate supporting detail (including the implications of any underpayment of Incentive Compensation due to the Accounting Restatement) to the Board. The Board shall then reasonably promptly review and approve such determinations and, thereafter. the Administrator shall reasonably promptly provide each Executive Officer with written notice containing the amount of Erroneously Awarded Compensation and a demand for repayment or return, as applicable. For Clawback Eligible Incentive Compensation based on stock price or total shareholder return where the amount of Erroneously Awarded Compensation is not subject to mathematical recalculation directly from the information in the applicable Accounting Restatement, the amount shall be determined by the Administrator based on a reasonable estimate of the effect of the Accounting Restatement on the stock price or total shareholder return upon which the Clawback Eligible Incentive Compensation was Received (in which case, the Company shall maintain documentation of such determination of that reasonable estimate and provide such documentation to the Listing Exchange). In making any determinations with respect to an Accounting Restatement, the Board or the Administrator may consult with other committees of the Board, including the Audit and Finance Committee. The Board and the Administrator are also authorized to engage, on behalf of the Company, any third-party advisors each deems advisable in order to perform any calculations contemplated by this Policy. For the avoidance of doubt, recovery under this Policy with respect to an Executive Officer shall not require the finding of any misconduct by such Executive Officer or such Executive Officer being found responsible for the accounting error leading to an Accounting Restatement.
- 4. In recovering reasonably promptly any Erroneously Awarded Compensation owed to the Company in accordance with Section 2, the Administrator shall use any Method of Recovery it deems reasonable and appropriate in its discretion based on all applicable facts and circumstances and taking into account the time value of money and the cost to shareholders of delaying recovery. For the avoidance of doubt, except to the extent permitted pursuant to the Clawback Rules (such as where recovery would be Impracticable), in no event may the Company accept an amount that is less than the amount of Erroneously Awarded Compensation in satisfaction of an Executive Officer's obligations hereunder.. In implementing the actions contemplated in Sections 2–4, the Administrator will act in accordance with the listing standards and requirements of the Listing Exchange and with the applicable Clawback Rules.

#### Administration

5. Except as specifically set forth herein, this Policy shall be administered by the Administrator. Any determinations made by the Administrator shall be final and binding on all affected individuals and need not be uniform with respect to each individual covered by this Policy. Subject to any limitation under applicable law, the Administrator may authorize and empower any officer or employee of the Company to take any and all actions necessary or appropriate to carry out the purpose and intent of this Policy (other than with respect to any recovery under this Policy involving such officer or employee). In making any determinations with respect to this policy, the Administrator may consult with other committees of the Board, including the Audit and Finance Committee.

## Reporting and Disclosure

6. The Company shall file all disclosures with respect to this Policy in accordance with the requirements of U.S. federal securities laws, including any disclosure required by applicable SEC rules.

#### Indemnification Prohibition

7. The Company shall not be permitted to indemnify any Executive Officer against the loss of any Erroneously Awarded Compensation that is repaid, returned or recovered pursuant to the terms of this Policy and/or pursuant to the Clawback Rules, including any payment or reimbursement for the cost of third-party insurance purchased by any Executive Officer to cover any such loss under this Policy and/or pursuant to the Clawback Rules. Further, the Company shall not enter into any agreement that exempts any Incentive Compensation from the application of this Policy or that waives the Company's right to recovery of any Erroneously Awarded Compensation and this Policy shall supersede any such agreement (whether entered into before, on or after the Effective Date). Any such purported indemnification (whether oral or in writing) shall be null and void.

#### Interpretation

8. The Administrator is authorized to interpret and construe this Policy and to make all determinations necessary, appropriate, or advisable for the administration of this Policy. It is intended that this Policy be interpreted in a manner that is consistent with the requirements of the Clawback Rules. The terms of this Policy shall also be construed and enforced in such a manner as to comply with applicable law, including the Sarbanes-Oxley Act of 2002, the Dodd-Frank Wall Street Reform and Consumer Protection Act, and any other law or regulation that the Administrator determines is applicable. In the event any provision of this Policy is determined to be unenforceable or invalid under applicable law, such provision shall be applied to the maximum extent permitted by applicable law and shall automatically be deemed amended in a manner consistent with its objectives to the extent necessary to conform to any limitations required by applicable law.

## **Effective Date**

This Policy shall be effective as of the Effective Date.

#### **Amendment; Termination**

10. The Administrator may modify or amend this Policy, in whole or in part, from time to time, including as and when it determines that it is legally required by the Clawback Rules, or any federal securities law, SEC rule or Listing Exchange rule. The Administrator may terminate this Policy at any time. Notwithstanding anything in this Section 10 to the contrary, no amendment or termination of this Policy shall be effective if such amendment or termination would (after taking into account any actions taken by the Company contemporaneously with such amendment or termination) cause the Company to violate the Clawback Rules, or any federal securities law, SEC rule or Listing Exchange rule. Furthermore, unless otherwise

determined by the Administrator or as otherwise amended, this Policy shall automatically be deemed amended in a manner necessary to comply with any change in the Clawback Rules.

#### Other Recoupment Rights; No Additional Payments

The Administrator intends that this Policy will be applied to the fullest extent permitted by applicable law. The Administrator may require that any employment agreement, equity award agreement, or any other agreement entered into on or after the Effective Date shall, as a condition to the grant of any benefit thereunder, require an Executive Officer to agree to abide by the terms of this Policy. Executive Officers shall be deemed to have accepted continuing employment on terms that include compliance with the Policy, to the extent of its otherwise applicable provisions, and to be contractually bound by its enforcement provisions. Executive Officers who cease employment or service with the Company shall continue to be bound by the terms of the Policy with respect to Clawback Eligible Incentive Compensation. Any right of recoupment under this Policy is in addition to, and not in lieu of, any other remedies or rights of recoupment that may be available to the Company under applicable law, regulation or rule or pursuant to the terms of any similar policy in any employment agreement, cash-based bonus plan, equity award agreement or similar agreement and any other legal remedies available to the Company. To the extent that an Executive Officer has already reimbursed the Company for any Erroneously Awarded Compensation Received under any duplicative recovery obligations established by the Company or applicable law, it shall be appropriate for any such reimbursed amount to be credited to the amount of Erroneously Awarded Compensation that is subject to recovery under this Policy, as determined by the Administrator in its sole discretion. Nothing in this Policy precludes the Company from implementing any additional clawback or recoupment policies with respect to Executive Officers or any other service provider of the Company. Application of this Policy does not preclude the Company from taking any other action to enforce any Executive Officer's obligations to the Company, including termination of employment or institution of civil or criminal proceedings or any other remedies that may be available to the Company with respect to any Executive Officer, including enforcement of the Preexisting Policy. For the avoidance of doubt, the Board or the Administrator shall have the sole discretion, to the maximum extent permitted by applicable law, to choose to enforce either this Policy or the Preexisting Policy, subject to the terms and conditions of this Policy. In no event shall this Policy limit the applicability or enforceability of the Preexisting Policy and vice versa.

## Successors

12. This Policy shall be binding and enforceable against all Executive Officers and their beneficiaries, estates, heirs, executors, administrators or other legal representatives to the extent required by the Clawback Rules or as otherwise determined by the Administrator.

\* \* \*

#### Exhibit 21.1

#### Subsidiaries of DENTSPLY SIRONA Inc. (the "Company") - December 31, 2023

- 1. Augma Bio Materials Ltd. (Israel, 20%)
- 2. 3. Barracuda Partners, L.P. (Delaware, 25%)
- Byte AU Pty. Ltd. (Australia)
- 4. Byte AU Unit Trust (Australia)
- Byteme Aligners Limited (United Kingdom) 5.
- 6. Clear Blue Smiles, Inc. (Delaware, 15%)
- Datum Biotech Ltd. (Israel) 7.
- 8. Datum Dental Ltd. (Israel)
- DeguDent GmbH (Germany)
- Dentsply Sirona Poland SP.z.o.o (Poland) 10.
- Dentsply (Tianjin) International Trading Co. Ltd. (China) 11.
- 12. Dentsply Argentina S.A.C.e.I. (Argentina)
- 13. Dentsply BX Sarl (Luxembourg)
- 14. Dentsply Canada Ltd. (Canada)
- 15. Dentsply CH Sarl (Luxembourg)
- Dentsply Chile Comercial Limitada (Chile) 16.
- Dentsply De Trey GmbH (Germany) 17
- Dentsply Dental (Tianjin) Co. Ltd. (China) 18.
- 19. Dentsply Dental B.V. (Netherlands)
- Dentsply Dental S.a.r.l. (Luxembourg) 20.
- Dentsply Europe S.a.r.l. (Luxembourg) 21.
- DENTSPLY Finance Co. LLC (Delaware) 22.
- Dentsply GAC Europe SAS (France) 23.
- Dentsply Germany Investments GmbH (Germany) 24.
- 25. Dentsply IH A/S (Denmark)
- Dentsply IH AB (Sweden) 26.
- 27. Dentsply IH AS (Norway)
- 28. Dentsply IH GmbH (Germany)
- Dentsply IH Holdings GmbH (Germany) 29
- Dentsply IH Inc. (Delaware) 30.
- 31. Dentsply IH Ltd (United Kingdom)
- Dentsply IH Oy (Finland) 32.
- DENTSPLY Implants (HK) Co. Limited (Hong Kong) 33.
- 34. Dentsply Implants Manufacturing GmbH (Germany)
- 35. Dentsply Implants NV (Belgium)
- Dentsply India Pvt. Ltd. (India) 36.
- 37. Dentsply Industria e Comercio Ltda. (Brazil)
- Dentsply Israel Ltd. (Israel) 38.
- 39. Dentsply Limited (Cayman Islands)
- 40. Dentsply LLC (Delaware)
- 41. Dentsply Mexico, S.A. de C.V. (Mexico)
- Dentsply Nordics AB (Sweden) 42.
- 43. DENTSPLY North America LLC (Delaware)
- Dentsply Portugal, Unipessoal. Lda. (Portugal) 44
- Dentsply Russia Limited (United Kingdom) 45
- 46. Dentsply Sirona (N.Z.) Limited (New Zealand)
- 47. DENTSPLY SIRONA (PHILS.), INC. (Philippines)
- Dentsply Sirona (Thailand) Co., Ltd. (Thailand) 48.
- 49. Dentsply Sirona Austria GmbH (Austria)

- 50. Dentsply Sirona Benelux B.V. (Netherlands)
- Dentsply Sirona Dental Solutions (Shanghai) Co. Ltd. (China) 51.
- 52. Dentsply Sirona Deutschland GmbH (Germany) Dentsply Sirona France S.A.S. (France)
- 53. Dentsply Sirona Europe GmbH (Austria)
- 55. Dentsply Sirona Holdings Inc. (Delaware)
- 56. Dentsply Sirona Iberia S.A. (Spain)
- 57. Dentsply Sirona Italia SrL (Italy)

54.

- 58. DENTSPLY Sirona K.K. (Japan)
- 59. DENTSPLY Sirona Korea Limited (Korea)
- 60. Dentsply Sirona Malaysia Sdn Bhd (Malaysia)
- Dentsply Sirona Limited Liability Company (Russia) 61.
- 62. Dentsply Sirona Orthodontics Inc. (Delaware)
- Dentsply Sirona Pty. Ltd. (Australia) 63.
- 64. Dentsply Sirona Real Estate GmbH (Germany)
- Dentsply Sirona Schweiz AG (Switzerland) 65.
- 66. Dentsply Sirona Singapore Pte. Ltd. (Singapore)
- Dentsply Sirona Slovakia s.r.o. (Slovakia) 67.
- Dentsply Sirona South Africa (Proprietary) Limited (South Africa) 68.
- 69. Dentsply Sirona Switzerland Sarl (Switzerland)
- 70. Dentsply Sirona SZ I GmbH (Switzerland)
- 71. Dentsply Sirona SZ II GmbH (Switzerland)
- 72. Dentsply Sirona US LLC (Delaware)
- 73. Dentsply Sirona Vietnam Company Limited (Vietnam)
- 74. Dentsply South Africa (Pty.) Ltd. (South Africa)
- 75. Dentsply Sweden AB (Sweden)
- Dentsply Turkey Dis Hekimliği Ürünleri A.Ş (Turkey) 76.
- Dentsply Ukraine LLC (Ukraine) 77.
- 78. Dentsply US Inc. (Delaware)
- DS Dental Instruments SRL (Barbados) 79.
- DS International Services Inc. (Delaware) 80.
- 81. DS Rep B.V. (Netherlands)
- E.S. Healthcare NV (Belgium) 82.
- E.S. Tooling NV (Belgium) 83.
- 84. GAC Deutschland GmbH (Germany)
- 85. JCM International Inc. (Delaware)
- Maillefer Instruments Holding S.a.r.l. (Switzerland) 86.
- 87. Maillefer Instruments Plus Sarl (Switzerland)
- 88. Megalopolis Dental S.A. de C.V. (Mexico)
- MHT Optic Research AG (Switzerland) 89.
- Minnesota Medical Technologies Corporation (Minnesota 10.71%) 90.
- MIS Implants Technologies HK Limited (Hong Kong) 91.
- 92. MIS Implants Technologies Ltd. (Israel)
- 93. MİSDENT İmplants Diş Ürünleri Sanayi Ticaret Anonim Şirketi (Turkey)
- 94. New Britain Medical Supplies, Inc. (Connecticut)
- Oasis Medikal Urunler Kimya Turizm Sanayi Ve Ticaret Anonim Sirketi (Turkey) 95.
- 96. Ohio IC Company (Delaware)
- 97. OraMetrix GmbH (Germany)
- OraMetrix S.R.L. (Costa Rica) 98.
- 99. Ortho Concept Sarl (France)
- Orthodental, S.A. de C.V. (Mexico) 100.
- Prident (Shanghai) Dental Medical Devices Co., Ltd. (China) 101.
- 102. Prident International, Inc. (California)

- 103. PT Dedent Supply (Indonesia)
- 104. PT Dentsply Indonesia (Indonesia)
- 105. SCI 2R (France)
- 106. Sirona Dental Comércio de Produtos e Sistemas Odontológicos Ltda. (Brazil)
- Sirona Dental GmbH (Austria) 107.
- Sirona Dental Limited Sirketi (Turkey) 108
- 109. Sirona Dental Mexico, S. de R.L. de C.V. (Mexico)
- 110. Sirona Dental Services GmbH (Germany)
- Sirona Dental Systems Co., Ltd (Thailand, 74.649%) 111.
- 112. SIRONA Dental Systems GmbH (Germany)
- Sirona Dental Systems O.O.O. (Russia) 113.
- Sirona Dental Systems Private Ltd. (India) 114
- Sirona Dental Systems Trading, LLC (United Arab Emirates, 49%) 115.
- 116. Sirona Dental, Inc. (Delaware)
- SIRONA Immobilien GmbH (Germany) 117.
- Sirona Technologie GmbH & Co. KG (Germany) 118.
- 119. SIRONA Verwaltungs GmbH (Germany)
- Societe de Recherche Techniques Dentaires SAS (France) 120.
- Straight Smile Limitada (Costa Rica) 121.
- 122. Straight Smile, LLC (Delaware)
- 123 Teeth Network Limited (United Kingdom)
- The Dental Trading Co., Ltd. (Thailand, 100%) 124.
- 125. Tulsa Dental Products LLC (Delaware)
- Tuzodent S.A. de C.V. (Mexico) 126.
- VDW GmbH (Germany) 127.
- 128. VIPI Indústria, Comércio, Exportação e Importação de Produtos Odontológicos Ltda. (Brazil)
- 129. Wellspect AB (Sweden)
- Wellspect AG (Switzerland) 130.
- 131. Wellspect ApS (Denmark)
- Wellspect AS (Norway) 132.
- Wellspect B.V. (Netherlands) 133.
- 134. Wellspect GmbH (Germany)
- Wellspect Healthcare GmbH (Austria) 135.
- Wellspect Inc. (Delaware) 136.
- 137. Wellspect Ltd. (United Kingdom)
- Wellspect Oy (Finland) 138.
- 139. Wellspect S.A.S. (France)
- 140. Wellspect S.L. (Spain)
- 141. Wellspect Srl (Italy)
- Zetta Digital Healthcare Technology (Suzhou) Ltd. (China) 142.
- 143. Zetta25 AG (Switzerland)
- Zhermack GmbH Deutschland (Germany) 144.
- 145. Zhermack SpA (Italy)
- 146. ZST Holdings Inc. (Canada, 16.2%)

## CONSENT OF INDEPENDENT REGISTERED PUBLIC ACCOUNTING FIRM

We hereby consent to the incorporation by reference in the Registration Statement on Form S-8 (No. 333-225168) of Dentsply Sirona Inc. of our report dated February 29, 2024 relating to the financial statements, financial statements, financial statements schedule and the effectiveness of internal control over financial reporting, which appears in this Form 10-K.

/s/ PricewaterhouseCoopers LLP

Charlotte, North Carolina February 29, 2024

## CERTIFICATION PURSUANT TO SECTION 302 OF THE SARBANES-OXLEY ACT OF 2002

#### I, Simon D. Campion, certify that:

- 1. I have reviewed this Form 10-K of DENTSPLY SIRONA Inc;
- 2. Based on my knowledge, this report does not contain any untrue statement of a material fact or omit to state a material fact necessary to make the statements made, in light of the circumstances under which such statements were made, not misleading with respect to the period covered by this report;
- 3. Based on my knowledge, the financial statements, and other financial information included in this report, fairly present in all material respects the financial condition, results of operations and cash flows of the registrant as of, and for, the periods presented in this report;
- 4. The registrant's other certifying officer and I are responsible for establishing and maintaining disclosure controls and procedures (as defined in Exchange Act Rules 13a-15(e) and 15d-15(e)) and internal control over financial reporting (as defined in Exchange Act Rules 13a-15(f) and 15d-15(f)) for the registrant and have:
  - a. Designed such disclosure controls and procedures, or caused such disclosure controls and procedures to be designed under our supervision, to ensure that material information relating to the registrant, including its consolidated subsidiaries, is made known to us by others within those entities, particularly during the period in which this report is being prepared;
  - b. Designed such internal control over financial reporting, or caused such internal control over financial reporting to be designed under our supervision, to provide reasonable assurance regarding the reliability of financial reporting and the preparation of financial statements for external purposes in accordance with generally accepted accounting principles:
  - c. Evaluated the effectiveness of the registrant's disclosure controls and procedures and presented in this report our conclusions about the effectiveness of the disclosure controls and procedures, as of the end of the period covered by this report based on such evaluation; and
  - d. Disclosed in this report any change in the registrant's internal control over financial reporting that occurred during the registrant's most recent fiscal quarter (the registrant's fourth fiscal quarter in the case of an annual report) that has materially affected, or is reasonably likely to materially affect, the registrant's internal control over financial reporting; and
- 5. The registrant's other certifying officer and I have disclosed, based on our most recent evaluation of internal control over financial reporting, to the registrant's auditors and the audit committee of the registrant's board of directors (or persons performing the equivalent functions):
  - a. All significant deficiencies and material weaknesses in the design or operation of internal control over financial reporting which are reasonably likely to adversely affect the registrant's ability to record, process, summarize and report financial information; and
  - b. Any fraud, whether or not material, that involves management or other employees who have a significant role in the registrant's internal control over financial reporting.

Simon D. Campion
Simon D. Campion
President and
Chief Executive Officer

Date: February 29, 2024

## CERTIFICATION PURSUANT TO SECTION 302 OF THE SARBANES-OXLEY ACT OF 2002

#### I, Glenn G. Coleman, certify that:

- 1. I have reviewed this Form 10-K of DENTSPLY SIRONA Inc;
- 2. Based on my knowledge, this report does not contain any untrue statement of a material fact or omit to state a material fact necessary to make the statements made, in light of the circumstances under which such statements were made, not misleading with respect to the period covered by this report;
- 3. Based on my knowledge, the financial statements, and other financial information included in this report, fairly present in all material respects the financial condition, results of operations and cash flows of the registrant as of, and for, the periods presented in this report;
- 4. The registrant's other certifying officer and I are responsible for establishing and maintaining disclosure controls and procedures (as defined in Exchange Act Rules 13a-15(e) and 15d-15(e)) and internal control over financial reporting (as defined in Exchange Act Rules 13a-15(f) and 15d-15(f)) for the registrant and have:
  - a. Designed such disclosure controls and procedures, or caused such disclosure controls and procedures to be designed under our supervision, to ensure that material information relating to the registrant, including its consolidated subsidiaries, is made known to us by others within those entities, particularly during the period in which this report is being prepared;
  - b. Designed such internal control over financial reporting, or caused such internal control over financial reporting to be designed under our supervision, to provide reasonable assurance regarding the reliability of financial reporting and the preparation of financial statements for external purposes in accordance with generally accepted accounting principles;
  - c. Evaluated the effectiveness of the registrant's disclosure controls and procedures and presented in this report our conclusions about the effectiveness of the disclosure controls and procedures, as of the end of the period covered by this report based on such evaluation; and
  - d. Disclosed in this report any change in the registrant's internal control over financial reporting that occurred during the registrant's most recent fiscal quarter (the registrant's fourth fiscal quarter in the case of an annual report) that has materially affected, or is reasonably likely to materially affect, the registrant's internal control over financial reporting; and
- 5. The registrant's other certifying officer and I have disclosed, based on our most recent evaluation of internal control over financial reporting, to the registrant's auditors and the audit committee of the registrant's board of directors (or persons performing the equivalent functions):
  - a. All significant deficiencies and material weaknesses in the design or operation of internal control over financial reporting which are reasonably likely to adversely affect the registrant's ability to record, process, summarize and report financial information; and
  - b. Any fraud, whether or not material, that involves management or other employees who have a significant role in the registrant's internal control over financial reporting.

#### /s/ Glenn G. Coleman

Glenn G. Coleman Executive Vice President and Chief Financial Officer

Date: February 29, 2024

CERTIFICATION PURSUANT TO 18 U.S.C. SECTION 1350, AS ADOPTED PURSUANT TO SECTION 906 OF THE SARBANES-OXLEY ACT OF 2002

In connection with the Annual Report of DENTSPLY SIRONA Inc. (the "Company") on Form 10-K for the year ended December 31, 2023 as filed with the Securities and Exchange Commission on the date hereof (the "Report"), we, Simon D. Campion, President and Chief Executive Officer of the Company and Glenn G. Coleman, Executive Vice President and Chief Financial Officer of the Company, certify, pursuant to 18 U.S.C. 1350, as adopted pursuant to Section 906 of the Sarbanes-Oxley Act of 2002, that, to the best of our knowledge and belief:

(1) The Report fully complies with the requirements of Sections 13(a) or 15(d) of the Securities Exchange Act of 1934; and

(2) The information contained in the Report fairly presents, in all material respects, the financial condition and result of operations of the Company as of the date of the Report.

/s/ Simon D. Campion
Simon D. Campion
President and
Chief Executive Officer

/s/ Glenn G. Coleman

Glenn G. Coleman

Executive Vice President and Chief Financial Officer

Date: February 29, 2024